# I 建 箱 積 層 板 控 股 有 限 公 司 KINGBOARD LAMINATES HOLDINGS LIMITED

(Incorporated in the Cayman Islands with limited liability) (於開曼群島註冊成立之有限公司)

Stock Code 股份代號: 1888





**ANNUAL REPORT** 



# **CONTENTS**

# 目錄

02	Corporate Information 公司資料	70	Consolidated Statement of Profit or Loss and Other Comprehensive Income
$\bigcirc 4$	Financial Highlights		综合損益及其他全面收益表
0 1	財務摘要	71	Consolidated Statement of
06	Chairman's Statement 主席報告	, ,	Financial Position 綜合財務狀況表
10	Directors' and Senior Management's	73	Consolidated Statement of
13	Biographies	10	Changes in Equity
	董事及高級管理人員之資歷		綜合權益變動表
10	Directors' Report	76	Consolidated Statement of
10	董事會報告	10	Cash Flows
11	Corporate Governance Report		綜合現金流量表
41	企業管治報告	78	Notes to the Consolidated
		10	Financial Statements
63	Independent Auditor's Report		綜合財務報表附註
	獨立核數師報告	100	Information on the Group's Properties
60	Consolidated Statement of	198	集團物業資料
09	Profit or Loss		
	綜合損益表	2()()	Financial Summary
		700	財務概要



## CORPORATE INFORMATION 公司資料

#### **BOARD OF DIRECTORS**

#### **Executive Directors**

Mr. Cheung Kwok Wa (Chairman)

Mr. Cheung Kwok Keung (Managing Director)

Mr. Cheung Kwok Ping

Mr. Lam Ka Po

Mr. Cheung Ka Ho

Ms. Cheung, Emily Chun Ming (appointed on 27 May 2024)

Mr. Zhou Pei Feng

#### Non-Executive Director

Mr. Lo Ka Leong

## **Independent Non-Executive Directors**

Mr. Ip Shu Kwan, Stephen

Mr. Zhang Lu Fu

Mr. Kung, Peter

Mr. Ho Kwok Ming

### **COMPANY SECRETARY**

Ms. Ng Mei Kam Kennis

#### PRINCIPAL BANKERS

Hang Seng Bank Limited Standard Chartered Bank (Hong Kong) Limited The Hongkong and Shanghai Banking Corporation Limited

#### **AUDITOR**

Deloitte Touche Tohmatsu

Certified Public Accountants

Registered Public Interest Entity Auditor

## 董事會

#### 執行董事

張國華先生(主席)

張國強先生(*董事總經理*)

張國平先生

林家寶先生

張家豪先生

張頌鳴女士(於二零二四年五月二十七獲委任)

周培峰先生

#### 非執行董事

羅家亮先生

### 獨立非執行董事

葉澍堃先生

張魯夫先生

龔永德先生

何國鳴先生

## 公司秘書

吳美琴小姐

## 主要往來銀行

恒生銀行有限公司 渣打銀行(香港)有限公司 香港上海滙豐銀行有限公司

## 核數師

德勤 • 關黃陳方會計師行 執業會計師 註冊公眾利益實體核數師



## CORPORATE INFORMATION 公司資料

#### HONG KONG LEGAL ADVISERS

Allen Overy Shearman Sterling

## **REGISTERED OFFICE**

P.O. Box 309 Ugland House Grand Cayman KY1-1104 Cayman Islands

## HEAD OFFICE AND PRINCIPAL PLACE OF BUSINESS

23/F, Delta House 3 On Yiu Street Shek Mun, Shatin, N.T. Hong Kong

### PRINCIPAL SHARE REGISTRAR

Suntera (Cayman) Limited Suite 3204, Unit 2A Block 3, Building D P.O. Box 1586, Gardenia Court Camana Bay, Grand Cayman KY1-1100, Cayman Islands

## BRANCH SHARE REGISTRAR IN HONG KONG

Tricor Investor Services Limited 17/F, Far East Finance Centre 16 Harcourt Road Hong Kong

## 香港法律顧問

安理謝爾曼思特靈律師事務所

## 註冊辦事處

P.O. Box 309 Ugland House Grand Cayman KY1-1104 Cayman Islands

## 總辦事處及主要營業地點

香港 新界沙田石門 安耀街3號 匯達大廈23樓

## 股份登記處總處

Suntera (Cayman) Limited Suite 3204, Unit 2A Block 3, Building D P.O. Box 1586, Gardenia Court Camana Bay, Grand Cayman KY1-1100, Cayman Islands

## 股份登記處香港分處

卓佳證券登記有限公司 香港 夏慤道十六號 遠東金融中心十七樓



## FINANCIAL HIGHLIGHTS 財務摘要

		FY2024	FY2023	Change
		二零二四年	二零二三年	
		財政年度	財政年度	變動
		HK\$'million 百萬港元	HK\$'million 百萬港元	
Revenue	營業額	18,541.0	16,750.2	+11%
EBITDA*	未扣除利息、税項、 折舊及攤銷前盈利*	2,962.7	2,450.3	+21%
Profit before tax*	除税前溢利*	1,758.3	1,276.5	+38%
Net profit attributable to owners of the Company	本公司持有人應佔純利			
– Underlying net profit*	-基本純利*	1,349.0	991.0	+36%
<ul> <li>Reported net profit</li> </ul>	一賬面純利	1,326.1	907.4	+46%
Earnings per share	每股盈利			
<ul> <li>Based on underlying net profit*</li> </ul>	-以基本純利計算*	HK43.2 cents 43.2港仙	HK31.8 cents 31.8港仙	+36%
- Based on reported net profit	一以賬面純利計算	HK42.5 cents 42.5港仙	HK29.1 cents 29.1港仙	+46%
Full-year dividend per share	每股全年股息	HK62.0 cents 62.0港仙	HK16.0 cents 16.0港仙	+288%
– Interim dividend per share	- 每股中期股息	HK12.0 cents 12.0港仙	HK6.0 cents 6.0港仙	+100%
- Proposed final dividend per share	一建議每股末期股息	HK20.0 cents 20.0港仙	HK10.0 cents 10.0港仙	+100%
<ul> <li>Proposed special final dividend per share</li> </ul>	一建議每股特別末期股息	HK30.0 cents 30.0港仙	_	NA 不適用
Net asset value per share	每股資產淨值	HK\$4.92 4.92港仙	HK\$4.79 4.79港仙	+3%
Net gearing	淨負債比率	9% 9%	16% 16%	

\* Excluding:

FY2024: Loss on fair value changes of investment properties of HK\$22.9 million.

FY2023: Loss on fair value changes of investment properties of HK\$34.9 million and share-based payments of HK\$48.8 million.

不包括:

二零二四年:投資物業公平值變動之虧損

二千二百九十萬港元。

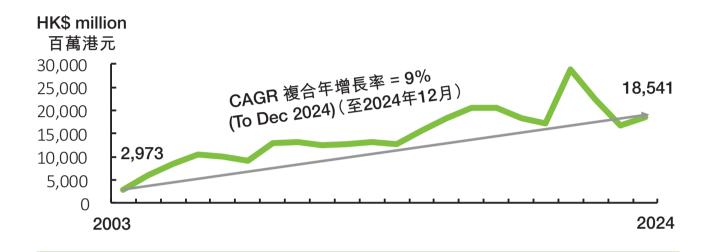
二零二三年:投資物業公平值變動之虧損

三千四百九十萬港元及股份形式 付款四千八百八十萬港元。

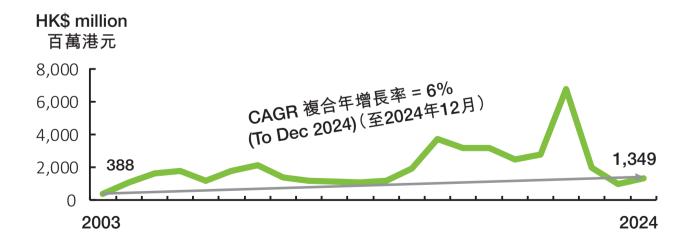


## FINANCIAL HIGHLIGHTS 財務摘要

## Revenue 營業額



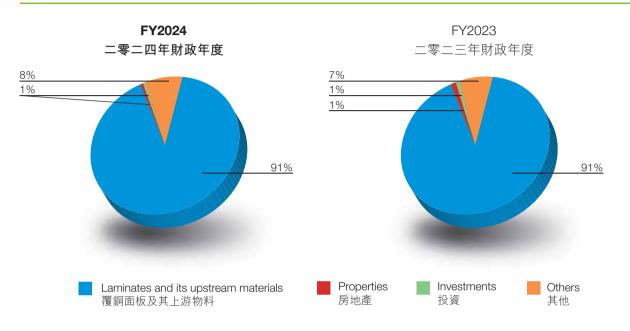
## Underlying Net Profit attributable to owners of the Company\*本公司持有人應佔基本純利\*



- Excluding non-recurring items.
- \* 不包括非經常性項目。



#### Turnover Breakdown by Products 產品營業額分佈



#### **BUSINESS REVIEW**

On behalf of the board of directors (the "Board"), I am delighted to report the annual results of Kingboard Laminates Holdings Limited and its subsidiaries (the "Group") for the financial year ended 31 December 2024 (the "Period").

During 2023, competition in the laminates market intensified as the electronics industry recorded relatively high inventory levels across its enduser and upstream-to-downstream segments, with the decline in electronics demand coinciding with an excess capacity in the laminates industry following an overall expansion of capacity over the previous two years. In 2024, the electronics industry emerged from the bottom of the cycle and entered a new growth phase. This positive momentum was driven by the rapid development of the automotive electronics and artificial intelligence (AI) sectors, which spurred significant demand growth, as well as by the successive introduction of a series of favourable policies to boost demand for electronic products. In addition, improved demand forecasts from downstream clients have prompted active restocking in various downstream sectors. Against this backdrop, the Laminates Division posted growth in both revenue and profits, supported by the Group's vertically integrated value chain and broad client base, continued technical enhancements, and stringent cost controls.

## 業務回顧

本人謹代表董事會(「董事會」), 欣然向各位股東公佈, 建滔積層板控股有限公司及其附屬公司(「集團」)於截至二零二四年十二月三十一日止財政年度(「回顧期」)之全年業績。

2023年電子行業面對終端和產業鏈上下游相對高企的庫存,以及電子行業需求下滑,加上前兩年覆銅面板產能的擴張,致使產能過剩。於2024年,電子行業走出週期底部,迎來新一輪的增長週期底部,近來新一輪的增長週期底部,近來新一輪的增長週期求增長,以及中央政府推行提振電子產品需求的利好政策相繼落地,同時在產業鏈下游客戶對未來需求的預期改善時,下游各領域開始積極作貨。加上集團擁有完善的垂直整合產業鏈及龐大的客戶網絡,以及不斷的技術改良和出色的成本控制,覆銅面板部門的營業額及利潤均能顯著提升。



### **BUSINESS REVIEW** (continued)

The Group's revenue increased 11% over that of 2023 to HK\$18,541.0 million. After deducting allowances for credit loss on investments in bonds of HK\$82.9 million, underlying net profit attributable to owners of the Company was increased 36% to HK\$1,349.0 million. On the basis of a healthy financial position, the Board has proposed a final dividend of HK20.0 cents per share and a special final dividend of HK30.0 cents per share, subject to Shareholders' approval.

#### **PERFORMANCE**

Laminates Division: The Period witnessed a gradual recovery in demand in the traditional consumer electronics market, with particularly notable growth in air conditioning and photovoltaic panels. The rapid development of the Al industry and the increased integration of electronic and smart applications in the automotive sector have further boosted the demand for laminates. The laminates market is trending towards small-volume, diversified production. The division has actively responded by undertaking research and development (R&D) into new products that meet the functionality and pricing requirements of different clients. Such R&D initiatives have also helped the division establish footholds in new market arenas. Steady progress has been made in the optimisation of the product portfolio, with a gradual shift towards high-end, high-value-added products. Revenue of the Laminates Division increased by 11% to HK\$18,304.5 million. During the Period, as copper prices surged significantly, the Group implemented orderly price increases for its laminate products. These adjustments not only offset the cost pressures caused by rising copper prices, but also helped improve the division's gross profit margin. The Group's seasoned management team also made persistent efforts to enhance production efficiency and reduce energy consumption through technical improvements, while lowering labour costs through increased automation. As a result, earnings before interest, taxes, depreciation and amortisation ("EBITDA") were increased 26% to HK\$3,023.0 million.

**Property Division:** As the Group continued to implement its strategy focused on the development of the laminates business, the Property Division was primarily engaged in operations deriving rental income during the year. Segment revenue dropped by 44% to HK\$126.7 million. EBITDA also down 34% to HK\$38.0 million.

## 業務回顧(續)

集團營業額較去年同期上升11%,至一百八十五億四千一百萬港元。在扣除對本集團所持有之債券投資作信貸減值撥備八千二百九十萬港元後,本公司持有人應佔基本純利仍能大幅上升36%,至十三億四千九百萬港元。集團財政狀況維持穩健,董事會建議派發末期股息每股20.0港仙及特別末期股息每股30.0港仙。此派息建議須待股東決議通過。

## 業務表現

**覆銅面板部門**:回顧期內,傳統電子消費市場 需求逐漸恢復,尤其是空調及光電板需求更是 大幅提升,AI行業高速發展,汽車電子化及智 能化持續推進,均提升了覆銅面板的需求。覆 銅面板市場趨向少量多樣化發展,部門積極研 發新的產品以滿足不同客戶於性能及價格上的 需求,同時不斷開拓新的市場領域,產品組合 優化持續取得理想進展,高端、高附加值產品 銷售數量逐步增加。覆銅面板部門營業額上升 11%,至一百八十三億零四百五十萬港元。回 顧期內,隨著銅價大幅飆升,集團的覆銅面板 有序加價,抵消銅價上漲所帶來的成本壓力之 餘,還提升了部門的毛利率。另外,有賴經驗 豐富的管理團隊不斷改進生產技術來提升生產 效率及降低能耗,同時透過提升生產設備自動 化率減省人員開支,未扣除利息、税項、折舊 及攤銷前之利潤上升26%,至三十億二千三百 萬港元。

地產部門:集團繼續執行專注覆銅面板業務的發展策略,地產部門年內主要以租金收入為主。部門營業額下降44%,至一億二千六百七十萬港元,未扣除利息、税項、折舊及攤銷前之利潤下降34%,至三千八百萬港元。



#### LIQUIDITY AND CAPITAL RESOURCES

The Group's consolidated financial and liquidity position remained robust. As at 31 December 2024, the Group net current assets and current ratio (current assets divided by current liabilities) were HK\$8,036.1 million (31 December 2023: HK\$8,221.6 million) and 2.39 (31 December 2023: 2.47) respectively.

The net working capital cycle decreased to 116 days as at 31 December 2024 from 125 days as at 31 December 2023 on the following key metrics:

- Inventories, in terms of stock turnover days, were 63 days (31 December 2023: 71 days).
- Trade receivables, including amounts due from fellow subsidiaries, in terms of debtor turnover days, were 82 days (31 December 2023: 86 days).
- Trade and bills payable (excluding bills payable for property, plant and equipment), including amounts due to fellow subsidiaries, in terms of creditor turnover days, were 29 days (31 December 2023: 32 days).

As at 31 December 2024, the Group's net gearing ratio (ratio of bank borrowings net of bank balances and cash to total equity) was approximately 9% (31 December 2023: net gearing ratio 16%). The ratio of short-term to long-term bank borrowings stood at 51%:49% (31 December 2023: 40%:60%). In 2024, the Group invested approximately HK\$700 million in new capacity. With the management team's wealth of professional experience, a strong business foundation, and a solid financial position, the management firmly believes these investments will generate stable and satisfactory longterm returns for shareholders of the Company ("Shareholders"). The Group continued to adopt a prudent financial management policy. Throughout the year, the Group did not enter into any material derivative financial instruments, nor did the Group have any material foreign exchange exposure. The Group's revenue, mostly denominated in Hong Kong dollars, RMB and US dollars, was fairly matched with the currency requirements of its operating expenses. The Group possessed adequate financial resources in reserve to fulfil its requirements for future market developments.

### 流動資金及資本資源

集團的綜合財務及流動資金狀況保持穩健。於二零二四年十二月三十一日之流動資產淨值約為八十億三千六百一十萬港元(二零二三年十二月三十一日:八十二億二千一百六十萬港元),流動比率(即流動資產除以流動負債)則為2.39(二零二三年十二月三十一日:2.47)。

淨營運資金週轉期由二零二三年十二月三十一日的一百二十五日減少至二零二四年十二月三十一日的一百一十六日,細分如下:

- 存貨週轉期六十三日(二零二三年十二 月三十一日:七十一日)。
- 貿易應收款項(其中包括來自同系附屬公司之貿易應收款項)週轉期八十二日 (二零二三年十二月三十一日:八十六日)。
- 一 貿易應付賬款及應付票據(其中包括來自同系附屬公司之貿易應付賬款及不包括購買物業、廠房及設備之應付票據)週轉期二十九日(二零二三年十二月三十一日:三十二日)。

於二零二四年十二月三十一日之淨負債比率(扣除銀行結餘及現金後之銀行借貸除以資本總記之比率)約為9%(二零二三年十二月三十一的明為51%:49%(二零二三年十二月三十一的日本40%:60%)。回顧期內,集團投資約7億萬十一的日本6%:60%)。回顧期內,集團投資約7億萬一次。個數方,與實理數數實,以實力,與實理數數實,於回顧期內並無訂立任何重要的實際,於回顧期內並無訂立任國險。與實際,於回顧期內並無訂立任國險。與實數數策,於回顧期內並無訂立任國險。與實數數策,於回顧期內並無訂立任國險。與國期內並無可以港元結與,與國則大致相符。與國則大致相符。與國則大致相符。與國則大致相符。與國則大致相符。與國則大致相符。與國則大致相符。與國則大致相符。與國則大致相符。與國則大致相符。與國則大致相符。是以滿足未來市場發展的需求。



#### **HUMAN RESOURCES**

As at 31 December 2024, the Group employed a workforce of approximately 9,900 (31 December 2023: 10,000). In addition to offering competitive salary packages, the Group grants share options and discretionary bonuses to eligible employees based on the Group's overall financial achievements and employees' individual performance.

### FINANCIAL GUARANTEES CONTRACTS/ CONTINGENT LIABILITIES

(a) The Group provided guarantees with maximum exposure amounting to approximately HK\$8,190,000 (2023: HK\$12,441,000) as at 31 December 2024 in respect of bank mortgage loans granted to purchasers of the Group's properties. In the opinion of the Directors, the fair values of these financial guarantee contracts of the Group are insignificant at initial recognition and the Directors consider that the possibility of default of the parties involved is remote, accordingly, no value has been recognised at the inception of the guarantee contracts and at the end of the reporting period as at 31 December 2024 and 2023.

Guarantees are given to banks with respect to loans procured by the purchasers of the Group's properties. Such guarantees will be released by banks upon delivery of the properties to the purchasers and completion of the registration of the relevant mortgaged properties.

(b) On 3 August 2011, Annuity & Re Life Ltd (the "Petitioner"), the non-controlling shareholder of Kingboard Copper Foil Holdings Limited ("KBCF"), presented a petition in the Supreme Court of Bermuda (the "Petition") in respect of KBCF against its controlling shareholders based on a complaint that the affairs of KBCF had been and/or were being conducted in a manner which was oppressive or unfairly prejudicial to the Petitioner.

The controlling shareholders of KBCF were eventually successful in defending the case following a favourable judgement by the Bermuda Court of Appeal dated 24 March 2017. Subsequently, the Petitioner filed an appeal with the Privy Council. Such appeal was withdrawn by the Petitioner following a settlement agreement reached by the Petitioner and the respondents in the Petition.

During the year ended 31 December 2019, the controlling shareholders of KBCF had purchased all of the remaining issued and outstanding ordinary shares in the capital of KBCF and KBCF has become a wholly-owned subsidiary of the Group.

On 22 October 2018, the Petitioner commenced an action in the Supreme Court of Bermuda under Civil Jurisdiction 2018: No. 359 against the respondents in the Petition based on purported breach of the settlement agreement (the "Settlement Action").

## 人力資源

於二零二四年十二月三十一日,集團合共聘用員工約九千九百人(二零二三年十二月三十一日:一萬人)。集團除了提供具競爭力的薪酬待遇,亦會根據公司的財政狀況和個別員工的表現,發放優先購股權及特別獎金予合資格員工。

## 財務擔保合約/或然負債

(a) 於二零二四年十二月三十一日,本集團就授予本集團物業買家的銀行按揭貸款提供最高風險擔保約8,190,000港元(二零二三年:12,441,000港元)。董事認為,本集團該等財務擔保合約的公平值於初始確認時並不重大,且董事認為參與各方違約的機會極微,因此,於二零二四年及二零二三年十二月三十一日,於擔保合約成立時及報告期間結束當日並無確認價值。

擔保乃就本集團物業買家所獲貸款而提 供予銀行。該等擔保將於向買家交付物 業及完成相關按揭物業登記後由銀行解 除。

(b) 於二零一一年八月三日,建滔銅箔集團有限公司(「建滔銅箔」)非控股股東Annuity & Re Life Ltd(「呈請人」)根據一項指建滔銅箔事務已經或現正進行的方式乃壓榨或不合理地不利於呈請人的投訴,針對建滔銅箔控股股東向百慕達高級法院遞交呈請書(「呈請」)。

建滔銅箔控股股東最終於二零一七年三月二十四日獲百慕達上訴法院頒下有利裁決而成功就該案抗辯。呈請人其後向樞密院提出上訴。經呈請人與呈請的答辯人達成和解協議後,呈請人撤回有關上訴。

截至二零一九年十二月三十一日止年度,建滔銅箔控股股東已收購建滔銅箔股本中所有餘下已發行及發行在外的普通股,而建滔銅箔成為本集團全資附屬公司。

於二零一八年十月二十二日,呈請人根據民事司法管轄範圍2018:第359號針對呈請的答辯人向百慕達高等法院提出訴訟,表示違反和解協議(「和解訴訟」)。



## FINANCIAL GUARANTEES CONTRACTS/CONTINGENT LIABILITIES (continued)

#### (b) (continued)

On 22 October 2020, the Group filed an application for striking out part of the Petitioner's claim under the Settlement Action (the "Strike-Out Application"). The Strike Out Application was unsuccessful and the substantive proceedings in the Settlement Action are continuing.

The trial was originally listed for a five-day hearing from 16 January to 20 January 2023. On 7 December 2022, the Petitioner made an application for a Letter of Request to be issued by the Supreme Court of Bermuda and addressed to the Supreme Court of Singapore (the "Singapore Letter of Request") for its assistance in the ordering against two Singapore brokers for production of certain documents in their possession, and for adjournment of the trial in the Settlement Action for a period at least two months. Further to a hearing on 14 December 2022, the issue of the Singapore Letter of Request and the adjournment were ordered by the Court. Despite the adjournment, expert reports were exchanged on 16 November 2022, and a joint expert report has been filed on or around 22 December 2022.

On 27 July 2023, the Petitioner made another application for a Letter of Request to be issued by the Supreme Court of Bermuda and addressed to the High Court of Hong Kong Special Administrative Region of the PRC (the "Hong Kong Letter of Request") for its assistance in ordering a bank in Hong Kong for production of certain documents in their possession. Further to a hearing on 24 August 2023, the issue of the Hong Kong Letter of Request was ordered by the Court on 7 September 2023.

On 18 September 2023, the Petitioner filled a Notice to Admit Facts requiring the Group to admit several facts related to and/or referred to in the evidence in support of the Hong Kong Letter of Request. On 28 September 2023, the Group filed a Notice of Non-Admission.

On 27 June 2024, the Petitioner made a further application for a Letter of Request to be issued by the Supreme Court of Bermuda and addressed to the High Court of Hong Kong Special Administrative Region of the PRC (the "Second Hong Kong Letter of Request") for its assistance in ordering a bank in Hong Kong for production of certain documents in their possession. Further to a hearing on 8 August 2024, the issue of the Second Hong Kong Letter of Request was ordered by the Court. The trial of this matter is to be relisted.

On 5 February 2025, the Petitioner made another application for a Letter of Request to be issued by the Supreme Court of Bermuda and addressed to the High Court of Hong Kong Special Administrative Region of the PRC (the "Third Hong Kong Letter of Request") for its assistance in ordering the bank in Hong Kong for production of further details in their possession. As of the date of this annual report, the Court has not yet ordered the issue of the Third Hong Kong Letter of Request.

## 財務擔保合約/或然負債(續)

#### (b) (續

於二零二零年十月二十二日,本集團提 交申請撤銷呈請人根據和解訴訟提出的 部分申索(「撤銷申請」)。撤銷申請未獲 成功,因此和解訴訟中的實質性程序仍 在繼續。

於二零二三年七月二十七日,呈請人向中國香港特別行政區高等法院再次申請由百慕達最高法院發出請求書(「香港請求書」),請求其協助下令一家香港銀行出示彼等所管有的若干文件。繼二零二三年八月二十四日的聆訊後,法院於二零二三年九月七日下令發出香港請求書。

於二零二三年九月十八日,呈請人填寫 自認事實通知,要求本集團承認與證明 香港請求書的證據有關及/或證據提述 的若干事實。於二零二三年九月二十八 日,本集團提交不予接納通知書。

於二零二四年六月二十七日,呈請人向中國香港特別行政區高等法院進一步申請由百慕達最高法院發出請求書(「第二份香港請求書」),請求其協助下令一家香港銀行出示彼等所管有的若干文件。繼二零二四年八月八日的聆訊後,法院下令發出第二份香港請求書。此案將予重新審理。

於二零二五年二月五日,呈請人向中國 香港特別行政區高等法院再次申請由百 慕達最高法院發出請求書(「第三份香港 請求書」),請求其協助下令一家香港銀 行出示彼等所管有的詳細資料。截至本 年報日期,法院尚未頒令發出第三份香 港請求書。



## FINANCIAL GUARANTEES CONTRACTS/CONTINGENT LIABILITIES (continued)

#### (b) (continued)

The trial of this matter is listed for 23 to 26 June and 30 June 2025.

Based on the advice of the Company's Bermuda Counsel to date, the board is of the opinion that the Settlement Action appears to be intrinsically defective and that the Company should have a more than reasonable chance to succeed. Accordingly, no provision for liability has been made in connection with the claim.

#### **PROSPECTS**

As 2025 unfolds, the electronics market is generally experiencing robust demand. The Group recorded significant year-on-year growth in shipment volume for the first two months, with prices for laminates and its upstream materials, such as fibreglass fabric and fibreglass yarn, also rising. The rise of Al technology has spurred the burgeoning development of multiple industry chains, including cloud data centres, robotics, autonomous driving, and smart wearables, along with the continuous upgrading of high-speed networks. These advancements are capable of stimulating the demand for electronic products. The recent strong business performance of downstream PCB clients will also serve as a growth driver for laminates demand. Benefitting from its advantages in vertical integration and economies of scale, the Group commands highly competitive product pricing and maintains a resilient, toptier gross margin level in the industry. This is expected to drive sustained growth in the Group's revenue and profits. At the same time, the Group has established a state-of-the-art laminate R&D centre equipped with advanced facilities. It has successfully developed a range of high-frequency and highspeed products applicable to GPU motherboards in Al servers. Through the coordinated development of its vertical supply chain, the Group has also successfully developed HVLP3 copper foil for Al servers and ultra-thin VLP copper foil for IC substrate packaging. The utilisation of thick copper foil has also seen a substantial rise due to its applications in data centres and cloud computing. The newly added 1,500-tonne monthly copper foil capacity in the latest phase of the facility in Lianzhou City, Guangdong Province, will be fully operational in 2025, significantly enhancing the Group's cost efficiencies. Moving forward, the division will continue to collaborate with premium customers, working together to achieve the certification of high-end products by end customers in order to enable comprehensive downstream coverage. Low-dielectric fibreglass yarn, which is used in the core components of Al applications, is currently in short supply. A lowdielectric fibreglass yarn project in Qingyuan City, Guangdong Province, with an annual capacity of 500 tonnes is under construction and is expected to commence operations in the second half of 2025, meeting market demand and greatly enhancing Kingboard's core competitiveness. In 2024, the Group increased its laminate production capacity in Thailand by 400,000 sheets per month, reaching a monthly capacity of 1 million sheets by the end of 2024. The Group will subsequently increase its monthly capacity in two phases in Thailand, adding 400,000 sheets per phase, with the goal of reaching a total capacity of 1.8 million sheets per month. This

## 財務擔保合約/或然負債(續)

#### (b) (續)

該案定於二零二五年六月二十三日至 二十六日以及六月三十日進行審理。

根據本公司百慕達法律顧問迄今為止的 意見,管理層認為,和解訴訟似乎在本 質上有缺陷,本公司極有可能勝訴。因 此,本集團概無就該申索計提責任撥 備。

### 前景

踏入二零二五年,整體電子市場需求暢旺, 集團首兩個月出貨量較去年同期錄得明顯增 長,覆銅面板及其上游物料玻纖布及玻纖紗 的價格均在上調。AI科技的興起帶動雲數據中 心、機器人、自動駕駛、智能穿戴裝備等多 個產業鏈的蓬勃發展,以及高速網路不斷升 級,均能刺激電子產品的需求,下游的印刷 線路板客戶近期業務表現強勁,這也將成為 覆銅面板需求的增長動力。集團受益於垂直 整合加上規模經濟效益的優勢,公司產品定 價極具競爭力,毛利水準位居行業前列且更 具韌性,有望驅動集團營業額與利潤持續增 長。同時,集團大力打造覆銅面板研發中心, 配備高精尖設備,集團已成功研發多種高頻 高速產品可以應用於AI伺服器內的GPU主板, 集團通過垂直產業鏈聯動發展,成功研發了 應用於AI伺服器HVLP3銅箔及IC封裝載板用超 薄VLP銅箔,另外,數據中心及雲計算促使厚 銅箔用量大幅增加,位於廣東省連州市最新一 期每月1,500噸的銅箔產能將能於二零二五年 全面使用,大大提升集團的成本效益。並與優 質客戶強強聯合,推動終端客戶對集團產品的 認証,未來將能實現集團全方位覆蓋下游客戶 產品需求。應用於AI核心部份的低介電玻纖紗 目前市場供不應求,建設位於廣東省清遠市年 產500噸低介電玻纖紗項目將於二零二五年下 半年投產,以滿足市場的需求,提高建滔的核 心競爭力。集團已於二零二四年於泰國增加覆 銅面板產能每月40萬張,於二零二四年年底 月產能達至100萬張,其後將繼續於泰國分階 段增加兩期各40萬張的產能至合共180萬張的 月產能,以配合海外客戶包括建滔集團有限公 司旗下印刷線路板公司海外業務的需求增長。 為響應國家推動節能減排,集團專業及有系統 地陸續於各工業園區及物業所有可建面積建設 分佈式太陽能光伏發電站項目。截至二零二四 年十二月三十一日累計共投資金額約6億港元, 預計其後年度可生產1.3億千瓦時綠色電力,



## PROSPECTS (continued)

expansion is designed to meet the growing demand from overseas clients, including the overseas PCB operations of Kingboard Holdings Limited. Aligned with national energy-saving objectives, the Group is adopting a professional and systematic approach to installing distributed solar photovoltaics in all buildable areas within its facilities. Following a cumulative investment of HK\$600 million up to 31 December 2024, the Group has successfully equipped itself with an annual generating capacity of 130 million kWh of green electricity thereafter, resulting in energy savings equivalent to 36,000 tonnes of standard coal and a reduction in carbon dioxide emissions of 78,000 tonnes. This initiative is expected to translate into annual electricity bill savings of HK\$117 million based on the market price. In respect of thermal energy recovery, as at 31 December 2024 the Group's investments totalled HK\$120 million. These investments resulted in a reduction in carbon dioxide emissions by 45,000 tonnes during 2024, which is equivalent to energy savings of 18,000 tonnes of standard coal and expenses savings totalling HK\$80 million. Coupled with cumulative cost savings of HK\$230 million as at 31 December 2023, cumulative cost savings of more than HK\$310 million had been achieved as at 31 December 2024. These savings will bring long-term benefits to the Group. This initiative demonstrates the Group's commitment to achieving its environmental, social and governance (ESG) goals. We remain confident in the Group's growth trajectory. The Group's laminate products have continued to deliver consistent quality and reliable on-time delivery, attracting a growing base of satisfied customers. The Group's management will, as always, fulfil its responsibilities to create greater returns for Shareholders.

### 前景(續)

#### **APPRECIATION**

On behalf of the Board, I would like to take this opportunity to express my sincere gratitude to our Shareholders, clients, banks, the management and employees for their unreserved support to the Group during the past year.

#### Cheung Kwok Wa

Chairman Hong Kong, 24 March 2025

#### 致謝

本人謹代表董事會藉此向各位股東、客戶、銀 行、管理層及員工過去一年對本集團毫無保留 的支持衷心感謝。

#### 主席

#### 張國華

香港,二零二五年三月二十四日

#### **EXECUTIVE DIRECTORS**

Mr. CHEUNG Kwok Wa, aged 61, is an executive Director and the Chairman of the Company. He is a brother of Mr. Cheung Kwok Keung, and Mr. Cheung Kwok Ping, both being executive Directors and an uncle of Mr. Cheung Ka Ho, an executive Director. Mr. Cheung joined Kingboard Holdings Limited ("KHL") in 1988 and has over 36 years experience in the marketing of a wide range of industrial products. He is responsible for the overall strategic planning of the Group and sets the general direction and goals for the Group. Mr. Cheung was appointed as an executive Director in July 2006.

Mr. CHEUNG Kwok Keung, aged 72, is an executive Director and the Managing Director of the Company. He is a brother of Mr. Cheung Kwok Wa and Mr. Cheung Kwok Ping, both being executive Directors, and an uncle of Mr. Cheung Ka Ho, an executive Director. Mr. Cheung joined KHL in 1991 and has over 33 years experience in the laminate industry. He is responsible for the overall implementation of the strategic plans and goals of the Group. Mr. Cheung was appointed as an executive Director in July 2006.

Mr. CHEUNG Kwok Ping, aged 64, is an executive Director. He is a brother of Mr. Cheung Kwok Wa and Mr. Cheung Kwok Keung, and an uncle of Mr. Cheung Ka Ho, each being an executive Director. Mr. Cheung joined KHL in 1988 and has over 36 years experience in marketing. He is mainly responsible for the Group's marketing operations and is also the general manager of the laminate factories in Fogang and Shaoguan, the People's Republic of China (the "PRC"). Mr. Cheung was appointed as an executive Director in May 2006

Mr. LAM Ka Po, aged 68, is an executive Director. Mr. Lam is a co-founder of KHL and has over 36 years experience in the sales and distribution of laminates. He was appointed as an executive Director in November 2006.

## 執行董事

張國華先生,61歲,本公司執行董事兼主席。 彼為本公司執行董事張國強先生及張國平先生 之弟:執行董事張家豪先生之叔父。張先生於 一九八八年加盟建滔集團有限公司(「建滔集 團」),對多種工業產品之市場推廣擁有逾36年 經驗。張先生負責本集團整體策略規劃,並為 本集團設定總體方針及目標。張先生於二零零 六年七月獲委任為執行董事。

張國強先生,72歲,本公司執行董事兼董事總經理。張先生為執行董事張國華先生及張國平先生之兄,及執行董事張家豪先生之伯父。張先生於一九九一年加盟建滔集團,在覆銅面板行業有逾33年經驗。彼負責整體執行本集團之策略計劃及目標的工作。張先生於二零零六年七月獲委任為執行董事。

張國平先生,64歲,執行董事。張先生為執行董事張國華先生及張國強先生之兄弟,及執行董事張家豪先生之叔父。張先生於一九八八年加盟建滔集團,對市場推廣有逾36年經驗。張先生主要負責本集團之市場推廣業務,並為中華人民共和國(「中國」)佛岡及韶關覆銅面板廠房總經理。張先生於二零零六年五月獲委任為執行董事。

林家寶先生,68歲,執行董事。林先生為建滔 集團聯合創辦人之一,在銷售及分銷覆銅面板 方面有逾36年經驗。彼於二零零六年十一月獲 委任為執行董事。



## **EXECUTIVE DIRECTORS** (continued)

Mr. CHEUNG Ka Ho, aged 41, is an executive Director. Mr. Cheung is the nephew of Mr. Cheung Kwok Wa, Mr. Cheung Kwok Keung and Mr. Cheung Kwok Ping, all being executive Directors. Mr. Cheung joined KHL in 2004 and is involved in the laminate marketing operations for the southern region of China and also the general manager of glass epoxy laminate factory in Thailand. He was appointed as an executive Director in July 2006.

Ms. CHEUNG, Emily Chun Ming, aged 29, is an executive Director. She is a daughter of Mr. Cheung Kwok Keung, an executive Director, a niece of Mr. Cheung Kwok Wa and Mr. Cheung Kwok Ping, both being executive Directors, and a cousin of Mr. Cheung Ka Ho, an executive Director. Ms. Cheung joined the Group in 2018 and is responsible for the purchase of laminate-related raw materials. Ms. Cheung graduated from the University for the Creative Arts, United Kingdom with a Bachelor's Degree in Fashion Marketing and Management in 2017. She was appointed as an executive Director in May 2024.

Mr. ZHOU Pei Feng, aged 56, is an executive Director. He joined KHL in 1999 and is the general manager of four glass epoxy laminate facilities in Shenzhen, Fogang, Jiangmen and Jiangyin, the PRC. Mr. Zhou holds a Bachelor's Degree in Mechanical Engineering from the Chongqing University and a Master's Degree in Material Processing Engineering from Jilin Industrial University (now known as Jilin University). He was appointed as an executive Director in November 2006.

#### NON-EXECUTIVE DIRECTOR

Mr. LO Ka Leong, aged 51, is a non-executive Director. Mr. Lo is also a member of the audit committee of the Company. He holds a Bachelor's Degree in Professional Accountancy from The Chinese University of Hong Kong and is a fellow member of the Hong Kong Institute of Certified Public Accountants. Mr. Lo joined KHL in May 1999 and is in charge of KHL's company secretarial work. Prior to joining KHL, he was an accountant at an international accounting firm. Mr. Lo was appointed as a non-executive Director in July 2006.

## INDEPENDENT NON-EXECUTIVE DIRECTORS

Mr. IP Shu Kwan, Stephen, GBS, JP, aged 73, joined as an independent non-executive Director in May 2011. Mr. Ip is also the chairman of the remuneration committee of the Company, and a member of the audit committee and nomination committee of the Company. Mr. Ip is responsible for providing independent opinion and judgment to our Board.

## 執行董事(續)

張家豪先生,41歲,執行董事。張先生為執行董事張國華先生、張國強先生及張國平先生之 侄。張先生於二零零四年加盟建滔集團,現參 與華南地區覆銅面板市場推廣之工作,並為於 泰國之環氧玻璃纖維覆銅面板廠之總經理。彼 於二零零六年七月獲委任為執行董事。

張頌鳴女士,29歲,執行董事。彼為執行董事張國強先生之女兒、執行董事張國華先生及張國平先生之侄女及執行董事張家豪先生之堂妹。張女士於二零一八年加入本集團並負責採購覆銅面板相關原材料。張女士於二零一七年畢業於英國創作藝術大學,取得時尚營銷及管理學士學位。彼於二零二四年五月獲委任為執行董事。

周培峰先生,56歲,執行董事。彼於一九九九年加盟建滔集團,現為中國深圳、佛岡、江門及江陰四家環氧玻璃纖維覆銅面板廠之總經理。周先生持有重慶大學的機械工程學士學位及吉林工業大學(現稱吉林大學)之材料加工工程碩士學位。彼於二零零六年十一月獲委任為執行董事。

## 非執行董事

羅家亮先生,51歲,非執行董事。羅先生亦為本公司審核委員會成員。彼持有香港中文大學專業會計學學士學位,並為香港會計師公會資深會員。羅先生於一九九九年五月加盟建滔集團,負責處理建滔集團之公司秘書工作。加盟建滔集團前,羅先生於一家國際會計師行任職會計師。羅先生於二零零六年七月獲委任為非執行董事。

## 獨立非執行董事

葉澍堃先生,金紫荊星章,太平紳士,73歲,於二零一一年五月獲委任為獨立非執行董事。 葉先生亦為本公司薪酬委員會主席、審核委員 會及提名委員會成員。葉先生負責向董事會提 供獨立意見及判斷。



## INDEPENDENT NON-EXECUTIVE DIRECTORS (continued)

Mr. Ip is currently serving as independent non-executive director of five other companies listed on the Main Board of the Stock Exchange, namely Lai Sun Development Company Limited (stock code: 488) since December 2009, Luk Fook Holdings (International) Limited (stock code: 590) since October 2011, Nameson Holdings Limited (stock code: 1982) since April 2018, Million Cities Holdings Limited (stock code: 2892) since June 2018 and C-MER Eye Care Holdings Limited (stock code: 3309) since November 2020. From November 1973 to July 2007, Mr. Ip held various positions in The Government of the Hong Kong Special Administrative Region, such as Commissioner of Insurance, Commissioner for Labour, Secretary for Economic Services and Secretary for Financial Services and Secretary for Economic Development and Labour.

Mr. Ip graduated from the University of Hong Kong with a bachelor's degree in social sciences in September 1973, and he subsequently completed the program for management development at Harvard University Graduate School of Business Administration in November 1986.

Mr. Ip received the Gold Bauhinia Star award from The Government of the Hong Kong Special Administrative Region in 2001 and he was appointed as an unofficial Justice of the Peace in July 2007.

Mr. ZHANG Lu Fu, aged 68, was appointed as an independent non-executive Director in January 2015. Mr. Zhang is also a member of the nomination committee, audit committee and remuneration committee of the Company. He has had the experience of working for the Chinese government since 1987 including the Xin Hua News Agency branch network in Hong Kong (Liaison Office of the Central People's Government). Since 2000, Mr. Zhang has worked for a number of Hong Kong listed companies and charitable organisations on either full-time or part-time basis in the capacity such as chief representative of Chinese affairs, Chinese affairs consultant, chief secretary for Chinese affairs and chief executive.

## 獨立非執行董事(續)

葉先生現為其他五間聯交所主板上市公司的獨立非執行董事,包括麗新發展有限公司(股份代號:488)(自二零零九年十二月起)、六福集團(國際)有限公司(股份代號:590)(自二零一一年十月起)、南旋控股有限公司(股份代號:1982)(自二零一八年四月起)、萬城控股有限公司(股份代號:2892)(自二零一八年六月起)及希瑪眼科醫療控股有限公司(股份代號:3309)(自二零二零年十一月起)。由一八年六月年十一月至二零零七年七月,葉先生曾於香港特別行政區政府出任多個職位,包括保險業監理專員、勞工處處長、經濟局局長及財經事務局局長以及經濟發展及勞工局局長。

葉先生於一九七三年九月畢業於香港大學,獲 社會科學學士學位,彼其後於一九八六年十一 月在哈佛大學工商管理研究所完成管理發展課 程。

葉先生於二零零一年獲香港特別行政區政府頒 發金紫荊星章,並於二零零七年七月獲委任為 非官守太平紳士。

張魯夫先生,68歲,於二零一五年一月獲委 任為獨立非執行董事。張先生亦為本公司提名 委員會、審核委員會及薪酬委員會成員。彼自 一九八七年起,先後在中央政府多個部門,包 括新華社香港分社系統(香港中聯辦)任職。二 零零零年後,張先生先後以全職或兼職形式服 務過香港數家上市公司和慈善機構,歷任國內 事務首席代表、中國事務顧問、基金會(國內事 務)秘書長、執行總裁等職。

## INDEPENDENT NON-EXECUTIVE DIRECTORS (continued)

Mr. Zhang has been the director-general of the Friends of Hong Kong Association and a member of the 4th Shenzhen Committee of the Chinese People's Political Consultative Conference since 2008; he has been serving as the council member of the China Overseas Friendship Association since 2013 and the council member of the Shenzhen Overseas Friendship Association as well as Guangdong Overseas Friendship Association since 2015. Mr. Zhang holds a Master degree in Philosophy from the Beijing Normal University and is a research associate thereat. In 2011, Mr. Zhang was employed by the Hong Kong Academy of Management and the Hong Kong Financial Services Institute as a professor on a part-time basis. He has been appointed as an independent non-executive director of Sino Biopharmaceutical Limited since April 2015, a company listed on the Main Board of the Stock Exchange. He also served as an independent non-executive director of CT Environmental Group Limited up to August 2020, a company listed on the Main Board of the Stock Exchange.

Mr. KUNG, Peter, aged 62, was appointed as independent non-executive Director on 7 June 2021. Mr. Kung is also the chairman of the audit committee, a member of the nomination committee and remuneration committee of the Company. Mr. Kung is a National Committee Member of the 13th and 14th Chinese People's Political Consultative Conference (CPPCC). He is currently Vice President of Council for the Promotion of Guangdong-Hong Kong-Macao Cooperation. Mr. Kung graduated from the University of Liverpool in 1984. He is Associate Member of the Institute of Chartered Accountants in England and Wales and Fellow of the Hong Kong Institute of Certified Public Accountants. He is also Fellow of the Taxation Institute of Hong Kong and served as its President from 2007 to 2009. Mr. Kung became partner of KPMG in 1997, Head of China Tax in Hong Kong and Southern China in 2001, Senior Partner of KPMG's Shenzhen office in 2006 and Senior Partner of KPMG's Southern China region in 2010. He was Vice Chairman of KPMG China from 2013 to 2017 and Senior Advisor to KPMG China from 2018 to 2019. Mr. Kung has been serving as an independent non-executive director and chairman of the audit committee of ORIX Asia Limited, and a member of the board and the chairman of the audit committee of eBRAM since 2020 and 2021, respectively. Mr. Kung is appointed as an independent non-executive director and audit committee member of SmarTone Telecommunications Holdings Limited in March 2022. He is also an independent non-executive director and member of audit committee of CCB International (Holdings) Limited since June 2023. Mr. Kung is appointed as a Council Member of The Chinese University of Hong Kong in December 2023 and a director and audit committee member of CUHK Medical Centre Limited in August 2024.

## 獨立非執行董事(續)

彼自二零零八年起,擔任香港友好協進會總幹事;同年獲委任為深圳市第四屆政協委員;二零一三年出任中華海外聯誼會理事;二零一五年起先後擔任深圳市海外聯誼會常務理事和廣東省海外聯誼會常務理事。彼持有北京兩軍大學哲學碩士學位和副研究員職銜;二零一年,獲聘為香港管理學院兼職教授;於二零一五年四月,張先生獲委任為聯交所主板上市公司中國生物製藥有限公司之獨立非執行董事至二零二零保控股有限公司之獨立非執行董事至二零二零年八月。

龔永德先生,62歲,於二零二一年六月七日 獲委任為獨立非執行董事。龔先生亦為本公司 審核委員會主席、提名委員會及薪酬委員會成 員。龔先生為第十三及十四屆中國人民政治協 商會議全國委員會委員。彼目前為廣東省粵港 澳合作促進會副會長。龔先生於一九八四年在 英國利物浦大學畢業。彼為英格蘭及威爾士特 許會計師公會會員及香港會計師公會資深會 員,他亦是香港税務學會的資深會員,並於二 零零七年至二零零九年擔任其會長。龔先生於 一九九七年成為畢馬威會計師事務所合夥人、 於二零零一年成為中國稅務香港及華南地區負 責人、於二零零六年成為畢馬威會計師事務所 深圳分所首席合夥人及於二零一零年成為畢馬 威會計師事務所華南地區首席合夥人。彼於二 零一三年至二零一七年擔任畢馬威中國之副主 席並於二零一八年至二零一九年擔任畢馬威中 國之高級顧問。龔先生自二零二零年及二零 二一年起分別一直擔任歐力士(亞洲)有限公 司之獨立非執行董事及審核委員會主席,及 eBRAM董事會成員及審核委員會主席。龔先生 於二零二二年三月被委任為數碼通電訊集團有 限公司的獨立非執行董事及審核委員會成員。 龔先生於二零二三年六月被委任及建銀國際(控 股)有限公司的獨立非執行董事及審核委員會成 員。龔先生於二零二三年十二月被委任為香港 中文大學校董會成員及於二零二四年八月被委 任為香港中文大學醫院董事及審核委員會成員。



## INDEPENDENT NON-EXECUTIVE DIRECTORS (continued)

Mr. HO Kwok Ming, aged 60, was appointed as independent non-executive Director on 1 January 2022. Mr. Ho is also the chairman of the nomination committee of the Company, and a member of the audit committee and remuneration committee of the Company. Mr. Ho has more than 34 years of experience in corporate and commercial banking. Having worked at Standard Chartered Bank for over 24 years, from 1991 to 1994 and from 2000 to 2021, he served as Managing director, Co-Head of Client Coverage of Corporate, Commercial and Institutional Banking in Hong Kong from 2020 to 2021. At Standard Chartered Bank, he also held a number of other senior positions. From 2015 to 2020, he was Managing director, Regional Head of Commercial Banking, covering Greater China and North Asia. He also served on the Regional Executive Committee and was a member of the management team of Greater China and North Asia. Prior to that, he was Managing director, Head of Local Corporates and International Corporates from 2012 to 2014. Mr. Ho was appointed as Vice-Chairman of the Crystal Climate Charity Foundation in November 2022, Mr. Ho was awarded an Executive MBA from the Kellogg School of Management at Northwestern University and The Hong Kong University of Science and Technology in 2004. He graduated from The Chinese University of Hong Kong in 1987 with a bachelor's degree in Business Administration.

#### SENIOR MANAGEMENT

Mr. CHANG Guo Qiang, aged 57, joined KHL in 2002 and is the general manager of the glass fabric factories in Qingyuan, Lianzhou and Shaoguan the PRC. Mr. Chang graduated from Hunan Chang Sha University with a Bachelor's Degree in Textiles. Prior to joining KHL, he had over 16 years experience in the glass fabric industry.

Ms. Ng Mei Kam Kennis, aged 52, is the company secretary of the Company (the "Company Secretary"), joined the Group in 2004. Prior to that, she was a financial controller of Elec & Eltek International Holdings Limited. Ms. Ng is a Fellow member of The Association of Chartered Certified Accountants and member of Hong Kong Institute of Certified Public Accountants. She holds a Bachelor's Degree in Accountancy from University of Sunderland in United Kingdom. She has over 30 years of work experience in accounting.

## 獨立非執行董事(續)

何國鳴先生,60歲,於二零二二年一月一日 獲委任為獨立非執行董事。何先生亦為本公司 提名委員會主席、審核委員會及薪酬委員會成 員。何先生擁有超過34年的企業及商業銀行經 驗。於一九九一年至一九九四年及二零零零年 至二零二一年,彼於渣打銀行任職超過24年, 於二零二零年至二零二一年仟企業、金融機構 及商業銀行部董事總經理及香港區主管。任職 渣打銀行時,彼亦擔任其他多個高級職務。自 二零一五年至二零二零年,彼為董事總經理、 商業銀行部主管,負責大中華暨北亞區。彼亦 任職於區域常務委員會並為大中華及北亞區管 理團隊的一員。在此之前,彼於二零一二年至 二零一四年為董事總經理、本地公司及國際公 司業務主管。何先生於二零二二年十一月獲委 任為晶苑氣候慈善基金副主席。何先生於二零 零四年獲西北大學凱洛格商學院及香港科技大 學授予行政人員工商管理碩士。彼於一九八十 年畢業於香港中文大學,取得工商管理學士學 位。

## 高級管理人員

常國強先生,57歲,二零零二年加盟建滔集團,擔任中國清遠、連州及韶關玻璃纖維布廠總經理。常先生於湖南長沙大學畢業,獲取紡織業學士學位。加盟建滔集團前,彼於玻璃纖維布行業有逾16年經驗。

吳美琴小姐,52歲,本公司的公司秘書(「公司秘書」),於二零零四年加盟本集團。於加盟本集團前,吳小姐於依利安達國際集團有限公司任職財務總監。彼為英國特許公認會計師公會資深會員及香港會計師公會會員,並持有英國新特蘭大學專業會計學學士學位。彼於會計擁有30年的工作經驗。



The directors of the Company ("Directors") are pleased to present their report and the audited consolidated financial statements of the Company and its subsidiaries (collectively referred to as the "Group") for the year ended 31 December 2024.

本公司董事(「董事」) 欣然提呈彼等之報告連同本公司及其附屬公司(統稱「本集團」) 截至二零二四年十二月三十一日止年度之經審核綜合財務報表。

#### PRINCIPAL ACTIVITIES

The Company acts as an investment holding company. The activities of its principal subsidiaries are set out in Note 40 to the consolidated financial statements.

#### **BUSINESS REVIEW**

The business review of the Group for the year ended 31 December 2024 can be found in the section headed "Chairman's Statement" of this annual report, which forms part of this Directors' Report.

#### Principal Risks and Uncertainties

The Group is exposed to various risks and uncertainties which are specific to the Group and/or the industries in which the Group operates. These risks may materially affect the Group's business operations, financial condition, results of operations and business prospects. The Group has identified the key risks and uncertainties as follows:

#### Operating at close to full capacity

The Group is operating at close to full capacity in its existing glass epoxy laminates production plants. Accordingly, the Group's ability to grow its business is dependent upon it acquiring additional production capacity through either the expansion of its existing plants or the building or acquisition of additional plants. There can be no assurance that the Group will be able to achieve its planned increases in production capacity in the near future or at all. Failure to achieve this expansion in production capacity would limit the Group's ability to remain competitive and to maximise business opportunities which may in turn have a material adverse effect on the financial condition, results of operations and business prospects of the Group.

## 主要業務

本公司是一家投資控股公司。其主要附屬公司 的業務載於綜合財務報表附註40。

## 業務回顧

本集團截至二零二四年十二月三十一日止年度 的業務回顧載於本年報「主席報告」一節,該部 份構成本董事會報告之一部份。

#### 主要風險及不明確因素

本集團面臨多項本集團及/或本集團經營所在 行業特有的風險及不明確因素。此等風險可能 會重大影響本集團的業務營運、財務狀況、營 運業績及業務前景。本集團已識別出以下的主 要風險及不明確因素:

#### 營運臨近產能上限

本集團現有的環氧玻璃纖維覆銅面板生產廠房已臨近產能上限。因此,本集團的業務增長能力取決於能否通過擴充現有廠房或通過興建或收購額外廠房以獲得額外產能。概無保證本集團能夠在近期達至計劃中的產能增長,或可能根本無法達致產能增長。倘本集團無法達至產能增長,這將限制本集團保持競爭力及爭取商機的能力,從而或會對本集團的財務狀況、營運業績及業務前景產生重大不利影響。



## **BUSINESS REVIEW** (continued)

#### Principal Risks and Uncertainties (continued)

## Future expansion plans require additional funding and management resources

The Group's ability to obtain financing for its expansion plan will depend on its financial condition, as well as on other factors that may be outside the control of the Group, such as general market conditions and the political and economic conditions. No assurance can be given that adequate funds will be obtainable on acceptable terms, or at all. If capital cannot be obtained, the Group may be forced to curtail its expansion plans, which could result in an inability to successfully implement its business strategy and may have a material adverse effect on the financial condition, results of operations and business prospects of the Group.

Furthermore, the management may face challenges resulting from the expansion plan of the Group, including but not limited to, upgrading or expanding existing facilities and training personnel to manage and operate those facilities. Such challenges could hinder the Group's expansion plans which may in turn have a material adverse effect on the financial condition, results of operations and business prospects of the Group.

#### Intense competition in the industry

The business segments in which the Group operates are highly competitive. No assurance can be given that the Group will be able to compete successfully against its current competitors or emerging companies in the future. If the Group fails to compete effectively, the Group's results of operations, financial condition and business prospects may be materially and adversely affected.

#### Recent global market fluctuations and economic conditions

The recent global market fluctuations and economic conditions have adversely affected economies and businesses around the world. A slowdown in the global economy, in particular, the PRC economy, could lead to a reduction in demand for the Group's products and may materially and adversely affect its business operations, financial condition and results of operations.

The risks and uncertainties stated above are not meant to be exhaustive. There may be other risks or uncertainties that are not known to the Group or which may not be material now but could turn out to be material in the future.

## 業務回顧(續)

#### 主要風險及不明確因素(續) 未來擴充計劃需要額外資金及管理資源配合

本集團為擴充計劃獲取融資的能力取決於我們的財務狀況,以及可能非本集團可以控制的其他因素,例如一般市場狀況以及政治及經濟環境。概無保證本集團可按合理條款獲得充足資金,或可能根本無法獲得資金。倘無法獲得資金,本集團可能被迫削減其擴充計劃,這可能導致我們無法成功實施業務策略,以及或會對本集團的財務狀況、營運業績及業務展望產生重大不利影響。

此外,管理層可能因本集團的擴充計劃而面臨 挑戰,其中包括但不限於升級或擴充現有設施 以及培訓員工以管理及操作此等設施。此等挑 戰可能限制本集團的擴充計劃,從而或會對本 集團的財務狀況、營運業績及業務展望產生重 大不利影響。

#### 行業競爭激烈

本集團營運的業務分部競爭非常激烈。概不保 證本集團將來能夠與目前的競爭對手或新晉的 公司成功競爭。倘若本集團不能有效地競爭, 則本集團的營運業績、財務狀況及業務展望或 會受到重大不利影響。

#### 近來環球市場波動及經濟狀況

近來環球市場波動及經濟狀況已對全世界的經濟體系及企業帶來打擊。全球經濟漸趨疲弱,特別是中國經濟放緩,可能導致本集團產品需求下降,因而對本集團的業務營運、財務狀況及營運業績造成重大不利影響。

風險及不明確因素並不能由上文——盡錄。可 能尚有其他風險或不明確因素未為本集團所 知,或者目前仍未屬重大者日後可能變得重大。



## **BUSINESS REVIEW** (continued)

#### **Environmental Policies and Performance**

The Group is committed to achieving environmental sustainability. The Group endeavours to comply with the relevant laws and regulations regarding environmental protection and adopt effective measures to achieve efficient use of resources, waste reduction and energy saving. For instance, the in-house manufacturing facilities of the Group operate in compliance with the relevant environmental rules and regulations. The Group reviews its environmental policies on a regular basis.

In accordance with Rule 13.91 and the ESG Reporting Guide contained in Appendix C2 to the Rules Governing the Listing of Securities on The Stock Exchange of Hong Kong Limited (the "Listing Rules"), the Company's Environmental, Social and Governance Report is available on our website on the same date of publishment of this annual report. The English and Chinese versions of the ESG Report are available on the Company's website at https://www.kblaminates.com and the HKEXnews's website at www.hkexnews.hk. You may access the ESG Report by clicking "Investor" on the home page of our website, then selecting "Environmental, Social and Governance Report" under "Reports" and viewing them requires Adobe® Reader® or browsing through the HKEXnews's website.

#### Compliance with Relevant Laws and Regulations

The Group and its business operations are subject to various laws, rules and regulations. The Company seeks to ensure adherence to such laws, rules and regulations through various measures such as internal controls, approval procedures, staff trainings and oversight of business operations at different levels of the Group. The Board of Directors ("Board") also monitors the Group's policies and practices on compliance with relevant laws, rules and regulations on a regular basis.

So far as the Directors and senior management are aware, for the year ended 31 December 2024, the Group has obtained the approvals, permits, consents, licences and registrations required for its business and operations, and there was no material breach of the relevant laws and regulations by our Group that has a significant impact on the Group.

#### **Key Relationships with Stakeholders**

The Company understands the importance of maintaining a good relationship with its employees, customers and suppliers in order to operate in a sustainable manner and to meet its immediate and long-term goals.

The Company strongly believes that employees are its most important and valuable assets. In order to recognise the performance of and provide incentives for its employees, the Group reviews its policies on remuneration and benefits for its employees regularly to ensure that they are in line with the market standard. To maintain a close relationship with its employees, the Group organises various activities for its staff to participate.

## 業務回顧(續)

#### 環保政策及表現

本集團致力達至環境可持續性。本集團竭力遵守相關環保法律法規,並採取有效措施達至善用資源、減少浪費以及節約能源。例如,本集團的內部生產設施按照相關環境規則及規例運作。本集團定期審視其環保政策。

根據香港聯合交易所有限公司證券上市規則(「上市規則」)第13.91條及附錄C2所載之環境、社會及管治報告指引,本公司之環境、社會及管治報告於本年報公佈同一日於本公司網站公佈。環境、社會及管治報告的中英文版本可於本公司網站https://www.kblaminates.com及披露易網站www.hkexnews.hk查閱。 閣下可在該網站首頁點擊「投資者關係」,然後選擇「年報」下的「環境、社會及管治報告」,並使用Adobe® Reader®或透過披露易網站瀏覽環境、社會及管治報告。

#### 遵守相關法律法規

本集團與其經營的業務受多項法律、法規及規例規管。本公司力求遵守法律、法規及規例, 為此在本集團不同層面實施如內部監控、批核 程序、員工訓練及監察業務營運等措施。董事 會(「董事會」)亦定期監察本集團的政策及實 踐,視察是否遵守相關法律、法規及規例。

依董事及高級管理層所知,截至二零二四年十二月三十一日止年度,本集團已領取業務及營運規定須具有的批准、許可、同意、牌照及註冊,而且本集團並無因重大違反相關法律法規而對我們產生重大影響。

#### 與利益相關人士的主要關係

本公司明白與僱員、客戶及供應商維持良好關係,對以可持續方式經營以及達成短期及長期 目標而言,屬相當重要。

本公司深信僱員是其最重要及最寶貴的資產。 為表揚僱員表現、激勵僱員,本集團定期審視 僱員的薪酬及福利政策,確保符合市場標準。 為與僱員維持密切關係,本集團為僱員舉行多 項活動供其參與。



### **BUSINESS REVIEW** (continued)

#### Key Relationships with Stakeholders (continued)

The Company maintains sound relationships with its customers and suppliers which enable the Group to foster long-term business benefits. The Directors and senior management of the Company endeavours to exchange business ideas and updates of the Group with its customers and suppliers from time to time. To maintain its competitiveness, the Group aims to deliver high quality products and services to its customers.

During the year, there was no material and significant dispute between the Group and its employees, customers or suppliers.

#### **RESULTS AND APPROPRIATIONS**

The results of the Group for the year ended 31 December 2024 are set out in the consolidated statement of profit or loss on page 69.

An interim dividend of HK12.0 cents per share was declared to the Shareholders during the year. The Directors now recommend the payment of a final dividend of HK20.0 cents per share and a special final dividend of HK30.0 cents per share to the Shareholders on the register of members of the Company on 17 June 2025 and the retention of the remaining profit in the Company.

#### **DIVIDEND POLICY**

The Company has a dividend policy, the objective of which is to allow the Shareholders to participate in the Company's profits whilst retaining adequate reserves to sustain the Group's future growth. The declaration, form, frequency and amount of dividend paid by the Company must be in accordance with relevant laws and regulations and subject to the articles of association of the Company. In deciding whether to declare any dividend, the Board will take into account a number of factors, including the financial results, the distributable reserves, the operations and liquidity requirements, and the current and future development plans of the Company. The Board will review the dividend policy of the Company as appropriate from time to time.

#### SHARE CAPITAL

Details of the movements during the year in the issued share capital of the Company are set out in Note 29 to the consolidated financial statements.

## 業務回顧(續)

#### 與利益相關人士的主要關係(續)

本公司與客戶及供應商維持友好的關係,讓本集團可促進其長遠業務利益。本公司董事及高級管理層致力於與其客戶及供應商交流業務理念,並不時向其客戶及供應商提供本集團的最新狀況。為保持競爭力,本集團力求向客戶提供盡善盡美的產品和服務。

年內,本集團與其僱員、客戶或供應商並無重 大糾紛。

### 業績及分派

本集團截至二零二四年十二月三十一日止年度 之業績載於第69頁之綜合損益表內。

年內,本公司已宣派中期股息每股12.0港仙予股東。董事現建議向於二零二五年六月十七日名列本公司股東名冊之股東派付末期股息每股20.0港仙及特別末期股息每股30.0港仙,並保留剩餘的溢利於本公司。

## 股息政策

本公司的股息政策之目標為讓股東分享盈利,同時保留足夠的儲備維持本集團日後發展。本公司的股息宣派、形式、頻率及金額必須符合相關法律法規,及遵守本公司組織章程細則。董事會在決定是否宣派股息時,考慮多項因素,包括財務業績、可供分派儲備、營運及流動資金需求以及本集團當前及日後的發展計劃。在有需要時,董事會不時檢討本公司的股息政策。

## 股本

本公司已發行股本於年內之變動詳情載於綜合 財務報表附註29。



## PURCHASE, SALE OR REDEMPTION OF SHARES

During the year, there was no purchase, sale or redemption by the Company or any of its subsidiaries of their listed securities on The Stock Exchange of Hong Kong Limited (the "Stock Exchange").

#### **RESERVES**

Details of the movements during the year in the reserves of the Group are set out in the consolidated statement of changes in equity on pages 73 to 75.

In addition to the retained profits of the Company, the share premium and special reserve of the Company are also available for distribution to the Shareholders provided that the Company will be able to pay its debts as they fall due in the ordinary course of business immediately following the date on which any such distribution is proposed to be paid.

As at 31 December 2024, the sum of the retained profits, the share premium and the special reserve of the Company amounted to HK\$9,328,961,000 (2023: HK\$8,937,896,000).

#### TAX RELIEF

The Company is not aware of any relief from taxation available to the Shareholders by reason of their holding of Company's shares.

#### **INVESTMENT PROPERTIES**

The Group's investment properties were revalued as at 31 December 2024, resulting in decrease in fair value of HK\$22,940,000 (2023: decrease in fair value of HK\$34,867,000) which has debited (2023: debited) to the consolidated statement of profit or loss.

#### **INVESTMENTS**

During the year ended 31 December 2024, the Company has in aggregate approximately HK\$1,898,422,000 (2023: HK\$2,134,256,000) investments in debt and equity instruments, representing approximately 8% (2023: approximately 9%) of the total assets of the Group as at 31 December 2024, which consist of mostly securities listed on the Main Board of the Stock Exchange and bonds issued by companies also listed on the Main Board of the Stock Exchange. The Company acquired its investments through market purchase. The Group will from time to time monitor the price movement of prices in securities and bonds and may adjust its investment portfolio as and when appropriate.

### 購買、出售或贖回證券

本公司或其任何附屬公司並無於年度內在香港聯合交易所有限公司(「聯交所」)購買、出售或 贖回其上市證券。

### 儲備

本集團儲備於年內之變動詳情載於第73至75頁 的綜合權益變動表。

除本公司之保留溢利外,本公司之股份溢價及 特別儲備亦可向股東分派,惟於緊隨建議進行 上述分派當日後,本公司仍有能力償還在日常 業務中到期之欠款。

於二零二四年十二月三十一日,本公司 之保留溢利、股份溢價及特別儲備總額為9,328,961,000港元(二零二三年:8.937,896,000港元)。

## 税項減免

本公司並不知悉,股東因持有本公司股份而獲 減免任何税項。

## 投資物業

本集團之投資物業於二零二四年十二月三十一日重新估值,公平值減少22,940,000港元(二零二三年:公平值減少34,867,000港元),已從綜合損益表扣除(二零二三年:扣除)。

### 投資

截至二零二四年十二月三十一日止年度,本公司擁有債務及權益工具投資總共約1,898,422,000港元(二零二三年:2,134,256,000港元),佔本集團於二零二四年十二月三十一日總資產約8%(二零二三年:約9%),主要包括於聯交所主板上市之證券及由聯交所主板上市之公司發行的債券。本公司透過市場購入收購其投資。本集團不時監察證券及債券價格的走勢,並適時調整其投資組合。



## **INVESTMENTS** (continued)

The following table sets out the important debt investments held by the Group as at 31 December 2024. None of the value of the following or any other securities investments of the Group was on standalone or aggregate basis 5% or more of the total assets of the Company as of the end of the reporting period.

## 投資(續)

下表披露本集團於二零二四年十二月三十一日 持有之重要債務投資。截至報告期末,本集團 以下或任何其他證券投資的價值均未單獨或合 計佔本公司總資產的5%或以上。

Name of investments	Number of bonds held	% of bonds held	Investment cost	Fair value As at 31 December 2024 於二零二四年	% to the Group's total assets	*Accumulated fair value loss up to 31 December 2024 *截至 二零二四年
投資名稱	持有之 債券數目 <b>'000</b> 千股	持有之債券百分比	投資成本 HK\$'000 千港元	ボー等 - 四年 十二月 三十一日 的公平值 HK\$'000 千港元	佔本集團 總資產 百分比	十二月 三十一日的 累計公平值 虧損 HK\$'000 千港元
Bonds listed on Singapore Exchange Securities 廣州富力地產於新加坡證券交易所 Trading Limited ("SGX") by Guangzhou R&F (「新交所」)上市之債券 Properties						
(i) fixed coupon interest 6.5% cash/7.5% payment-in-kind ("PIK") per annum and maturity date in July 2025 ("Group A Notes") (ii) fixed coupon rate of 6.5% cash/7.5% PIK (i) 具有年息現金6.5厘/實物支付 (ii) 具有年息現金6.5厘/實物支付	3,437	0.2%	17,459	324	0.001%	(17,459)
per annum and maturity date in July 2027 7.5厘之固定票息,到期日為 ("Group B Notes") 二零二七年七月(「B組票據」)	38,377	2.5%	252,246	10,824	0.05%	(252,246)

<sup>\*</sup> Including the impairment loss recognised in profit or loss with gross amount of HK\$82,934,000 (31 December 2023: HK\$270,000) during the reporting period, and the accumulated loss recognised in profit or loss with gross amount of HK\$269,705,000.

In terms of bond investments, the Group retained a certain number of listed bonds in order to generate stable and fixed interest income as the investment strategy. The Group's bond portfolio (including those as set out in the above table) totalled a fair value of HK\$94,976,000 as at 31 December 2024 and the corresponding total investment cost was HK\$347,705,000. During the year, interest income from bond investments amounted to HK\$7,871,000 representing an increase of approximately 81% compared to HK\$4,342,000 with 2023.

Guangzhou R&F Properties Co., Ltd. (stock code: 2777) ("GRFP") is principally engaged in the properties sector.

就債券投資而言,本集團保留若干數目的上市債券,以產生穩定及固定的利息收入作為投資策略。於二零二四年十二月三十一日,本集團的債券投資組合(包括上表所載者)公平值合共94,976,000港元及相應的投資成本合共為347,705,000港元。於本年內,債券投資的利息收入為7,871,000港元,較二零二三年4,342,000港元增加約81%。

廣州富力地產股份有限公司(股份代號:2777) (「廣州富力地產」)均主要從事房地產行業。

包括報告期間內已於損益中確認之減值虧損總額 82,934,000港元(二零二三年十二月三十一日: 270,000港元),以及於損益中確認之累計虧損 總額269,705,000港元。



## **INVESTMENTS** (continued)

Based on the announcements of GRFP dated 17 June 2022, 30 June 2022 and 11 July 2022, GRFP conducted the Consent Solicitations in June 2022 to seek waivers of existing and potential consequential Defaults or Events of Default under the Notes and to extend its debt maturity profile. GRFP offered Eligible Holders of each Series of the Notes an opportunity to consent to, among others, the extension of the maturity date of such Series of the Notes, which will allow GRFP to improve its overall financial condition and maintain a sustainable capital structure. In July 2022, GRFP completed the above debt restructuring scheme.

During the reporting period, the Group did not acquire or sell the above GRFP debt instruments at fair value through other comprehensive income.

According to above announcements and the announcement of GRFP dated on 12 August 2024, GRFP were not able to pay the bond interests due to its adverse financial condition. Also, according to the announcement of GRFP dated 19 December 2024, GRFP has announced its debt restructing plan for the above GRFP debt instruments. The Group had performed an impairment assessment on the debt instruments held under the expected credit loss ("ECL") model. The measurement of ECL is a function of the probability of default and loss given default (i.e. the magnitude of the loss if there is a default), with the assessment of the probability of default and loss given default being based on historical data and forward-looking information. The estimation of lifetime ECL reflects an unbiased and probability-weighted amount that is determined with the respective risks of default occurring as the weights, and also with reference to the time value of money. In determining lifetime ECL on the Group's debt instruments for the year, the management had taken into accounts factors including the downgrading of credit rating of the debt instruments by the credit rating agencies, the defaults of the bond issuer in making payments of interest and principal for its indebtedness, and forward-looking information including the future macroeconomic conditions at places where the bond issuer is operating.

The Group recognised impairment loss under ECL model of HK\$82,934,000 in profit or loss for the reporting period and the accumulated ECL of HK\$269,705,000 on the above GRFP debt instruments at fair value through other comprehensive income by reference to exposures at default, recovery rate and adjustments for forward looking information.

## 投資(續)

根據廣州富力地產日期為二零二二年六月十七日、二零二二年六月三十日及二零二二年七月十一日的公告,廣州富力地產於二零二二年六月進行了徵求同意,以尋求對票據下現有和潛在的間接違約或違約事件的豁免,並延長其債務期限。廣州富力地產為每個系列票據的合格持有人提供了一個機會,以同意延長該系列票據的到期日等,這將使廣州富力地產能夠改善其整體財務狀況並維持可持續的資本結構。於二零二二年七月,廣州富力地產完成了上述債務重組方案。

於報告期間內,本集團並無購入或出售任何以 上廣州富力地產按公平值計入其他全面收益之 債務工具。

根據上述之公告及廣州富力地產日期為二零 二四年八月十二日的公告,由於其惡劣財務狀 況,廣州富力地產故此未能支付其債券利息。 另外,根據廣州富力地產日期為二零二四年 十二月十九日的公告,廣州富力地產公佈了上 述債務工具的債務重組方案。本集團已根據預 期信貸虧損(「預期信貸虧損」)模型對所持有之 債務工具進行減值評估。預期信貸虧損之計量 是違約概率及違約損失率(即發生違約時的損失 程度)的函數,而違約概率及違約損失率乃基於 歷史數據及前瞻性資料評估。全期預期信貸虧 損的估計反映無偏頗及概率加權金額,該金額 以發生違約的相應風險為權重釐定,同時亦參 考貨幣的時間價值。於釐定本集團於年內之債 務工具的全期預期信貸虧損時,管理層考慮各 種因素,包括信貸評級機構下調債務工具的信 貸評級、債券發行人拖欠其債務的利息及本金 付款以及前瞻性資料,包括債券發行人現時經 營所在地的未來宏觀經濟狀況。

經參考違約風險、回收率及前瞻性資料之調整後,本集團根據預期信貸虧損模式就以上廣州富力地產按公平值計入其他全面收益之債務工具於報告期間於損益內確認減值虧損82,934,000港元及累計預期信貸虧損269,705,000港元。



## **INVESTMENTS** (continued)

Based on the announcements of GRFP dated 17 June 2022, 30 June 2022 and 11 July 2022: (i) The GRFP Group A Notes consisting of the 2022 Notes, the July 2022 Notes and the November 2023 Notes ("GRFP 6.5% cash/7.5% PIK senior notes due 2025") were issued by GRFP in July 2022, and due in July 2025. The GRFP 6.5% cash/7.5% PIK senior notes due 2025 are listed on the SGX and carry an interest of 6.5% cash/7.5% PIK per annum and interests are payable semi-annually. The net proceeds from the GRFP 6.5% cash/7.5% PIK senior notes due 2025 were mainly for refinancing medium to long-term debt that will be due within one year and offshore refinancing; (ii) The GRFP Group B Notes consisting of the 2023 Notes, the February 2023 Notes and the August 2023 Notes ("GRFP 6.5% cash/7.5% PIK senior notes due 2027") were issued by GRFP in July 2022, and due in July 2027. The GRFP 6.5% cash/7.5% PIK senior notes due 2027 are listed on SGX and carry an interest of 6.5% cash/7.5% PIK per annum and interests are payable semi-annually. The net proceeds from the GRFP 6.5% cash/7.5% PIK senior notes due 2027 were mainly for refinancing debt and for general corporate purposes of GRFP and offshore refinancing. According to the 2024 annual results announcement of GRFP, the net debt to total equity ratio of GRFP increased to 348% at 31 December 2024 from 262% at 31 December 2023.

For further information of the business and financial performance of the above company, please refer to the report and announcements referred in the above paragraphs. Please also refer to the respective publications of the above companies from time to time for updates on their prospects and performances. The report and announcements referred above do not form part of this annual report and do not constitute any publication issued by, or any opinion, advice or view of, the Company or any of the Directors.

The Company's equity instruments consist primarily of listed shares of a cluster of wide-ranging primarily blue-chip listed issuers as at 31 December 2024. During the year, the dividend income from equity instrument at fair value through profit or loss is HK\$7,871,000, and the amount of loss on fair value changes of equity instruments at fair value through profit or loss is HK\$1,476,000. The Company's investment strategy of these equity investment is to make mid-to long-term investments in the prospects of primarily reputable sizeable issuers on recognizable stock exchange for creating values for the Group and its Shareholders, with the risks involved balanced and moderated by the diversity of the portfolio and the corporate governance and disclosures of such issuers. There was no equities securities investment in an investee company with a value of 5 per cent or more of the Group's total assets as at 31 December 2024.

#### The Group's Investment Strategy for These Investments

Our investment portfolio is comprised mainly of listed securities of a variety of blue-chip listed companies and debt securities issued by creditable listed companies in Hong Kong. Our investment objective is to generate stable interest and dividend income and create value of the Group and its Shareholders.

## 投資(續)

根據廣州富力地產日期為二零二二年六月十七 日、二零二二年六月三十日及二零二二年七月 十一日的公告:(i)廣州富力地產A組票據包括 二三年十一月票據(「廣州富力地產二零二五年 到期現金6.5厘/實物支付7.5厘優先票據」), 由廣州富力地產於二零二二年七月發行,於二 零二五年七月到期。廣州富力地產於二零二五 年到期的現金6.5厘/實物支付7.5厘優先票據 於新交所上市,按年利率現金6.5厘/實物支付 7.5厘計息,每半年派息一次。廣州富力地產 於二零二五年到期的現金6.5厘/實物支付7.5 厘優先票據所得款項淨額主要用於為一年內到 期的中長期債務再融資及離岸再融資;(ji)廣州 富力地產B組票據包括二零二三年票據、二零 三年二月票據及二零二三年八月票據(「廣州 富力地產二零二十年到期現金6.5厘/實物支付 7.5厘優先票據」),由廣州富力地產於二零二 年七月發行,於二零二七年七月到期。廣州富 力地產於二零二七年到期的現金6.5厘/實物支 付7.5厘優先票據於新交所上市,按年利率現 金6.5厘/實物支付7.5厘計息,每半年派息一次。廣州富力地產於二零二七年到期的現金6.5 厘/實物支付7.5厘優先票據所得款項淨額主要 用於廣州富力地產債務再融資及一般公司用途 以及離岸再融資。根據廣州富力地產二零二四 年年度業績公告,廣州富力地產的總資本淨借 貸比率由二零二三年十二月三十一日的262%增加至二零二四年十二月三十一日的348%。

有關上述公司業務及財務表現的進一步資料,請參閱上文各段所述報告及公告。有關相關公司前景及表現的更新資料,請同時參閱上述公司不時發出的相關刊物。上述報告及公告概不構成本年報的一部分,亦不構成本公司或其任何董事發出的刊物或提供的意見、建議或見解。

截至二零二四年十二月三十一日,本公司的權益 工具主要由一系列廣泛且主要為藍籌上市發行人 的上市股票組成。於本年度內,來自按公平值 計入損益之權益工具的股息收入為7,871,000港 元,以及按公平值計入損益之權益工具之公平值 變動虧損為1,476,000港元。本公司對這些權益 投資的投資策略是於可認可證券交易所主要具信 譽的具規模發行人的前景中進行中長期投資,以 為集團及其股東創造價值,並通過資產組合的多 樣性以及這些發行人的企業管治和披露來平衡和 緩解風險。本公司於單一被投資公司的股權證券 投資額並無佔本集團於二零二四年十二月三十一 日總資產的5%或以上。

#### 本集團就該等投資的投資策略

我們的投資組合主要由多家藍籌股上市公司的 上市證券及香港信譽良好的上市公司發行的債 務證券組成。我們的投資目標是產生穩定的利 息及股息收入,並為本集團及其股東創造價值。



### PROPERTY, PLANT AND EQUIPMENT

Expenditure of HK\$645,037,000 was incurred during the year primarily to expand the production capacity of the Group. Details of all the changes in property, plant and equipment during the year are set out in Note 15 to the consolidated financial statements.

#### PRINCIPAL SUBSIDIARIES

Details of the Company's principal subsidiaries as at 31 December 2024 are set out in Note 40 to the consolidated financial statements.

## DIRECTORS AND DIRECTORS' SERVICE CONTRACTS

The Directors during the year and up to the date of this report were:

#### **Executive Directors:**

Mr. Cheung Kwok Wa (Chairman)

Mr. Cheung Kwok Keung (Managing Director)

Mr. Cheung Kwok Ping

Mr. Lam Ka Po

Mr. Cheung Ka Ho

Ms. Cheung, Emily Chun Ming (appointed on 27 May 2024)

Mr. Zhou Pei Feng

#### Non-executive Director:

Mr. Lo Ka Leong

#### Independent non-executive Directors:

Mr. Ip Shu Kwan, Stephen

Mr. Zhang Lu Fu

Mr. Kung, Peter

Mr. Ho Kwok Ming

In accordance with Article 130 of the Company's articles of association, Mr. Lam Ka Po, Mr. Cheung Ka Ho and Mr. Zhou Pei Feng, being executive Directors, and Mr. Ho Kwok Ming being independent non-executive Director, will retire from directorship by rotation and will offer themselves for re-election at the forthcoming annual general meeting of the Company.

Biographical details of the above Directors are set out in the section headed "Directors' and Senior Management's Biographies".

No Director proposed for re-election at the forthcoming annual general meeting of the Company has a service contract which is not terminable by the Group within one year without payment of compensation (other than statutory compensation).

## 物業、廠房及設備

年內主要因提高本集團生產力而產生開支 645,037,000港元。年內所有物業、廠房及設備 變動詳情載於綜合財務報表附註15。

## 主要附屬公司

本公司主要附屬公司於二零二四年十二月 三十一日之詳情載於綜合財務報表附註40。

## 董事及董事之服務合約

年內及直至本報告日期止任職之董事如下:

#### 執行董事:

張國華先生(主席)

張國強先生(董事總經理)

張國平先生

林家寶先生

張家豪先生

張頌鳴女士(於二零二四年五月二十七日獲委任)

周培峰先生

#### 非執行董事:

羅家亮先生

#### 獨立非執行董事:

葉澍堃先生

張魯夫先生

龔永德先生

何國鳴先生

根據本公司之公司組織章程細則第130條,執行董事林家寶先生、張家豪先生及周培峰先生, 以及獨立非執行董事何國鳴先生將於本公司應 屆股東週年大會上輪席退任董事並將膺選連任。

上述董事之履歷詳情載於「董事及高級管理人員 之資歷 | 一節。

擬在本公司應屆股東週年大會重選連任之董事 概無與本集團訂有任何不可於一年內毋須賠償 (法定賠償除外)而終止之服務合約。



### **DIRECTORS' INTERESTS IN SHARES**

As at 31 December 2024, the interests of the Directors (including the Managing Director of the Company) and their associates in the shares, underlying shares or debentures of the Company and their associated corporations (within the meaning of Part XV of the Securities and Futures Ordinance ("SFO")), as recorded in the register maintained by the Company pursuant to Section 352 of the SFO, or as otherwise notified to the Company and the Stock Exchange pursuant to the Model Code for Securities Transactions by Directors of Listed Issuers, were as follows:

#### Long position

(a) Ordinary shares of HK\$0.10 each of the Company ("Shares")

## 董事之股份權益

於二零二四年十二月三十一日,董事(包括本公司的董事總經理)及彼等之聯繫人於本公司及其相聯法團(定義見證券及期貨條例(「證券及期貨條例」)第XV部)之股份、相關股份或債券中,擁有本公司根據證券及期貨條例第352條存置之登記冊所記錄之權益,或根據上市發行人董事進行證券交易的標準守則已知會本公司及聯交所之權益如下:

#### 長倉

(a) 本公司每股面值0.10港元之普通股(「股份 ))

**Approximate** 

			percentage of
		Number of	the issued
		issued	share capital
Name of Directors	Capacity	shares held	of the Company
		~ I + - = ~ /-	佔本公司 3.8% (2.88 + 2.5)
**** Lu		所持已發行	已發行股本之
董事姓名	權益性質	股份數目	概約百分比
Mr. Cheung Kwok Wa <sup>1</sup>	Beneficial owner/Interest of spouse	9,517,000	0.3050%
張國華先生1	實益擁有人/配偶權益		
Mr. Cheung Ka Ho	Beneficial owner	216,000	0.0069%
張家豪先生	實益擁有人		
Mr. Cheung Kwok Keung	Beneficial owner	2,502,000	0.0802%
張國強先生	實益擁有人		
Mr. Cheung Kwok Ping	Beneficial owner	3,000,000	0.0962%
張國平先生	實益擁有人		
Ms. Cheung, Emily Chun Ming	Beneficial owner	5	_
張頌鳴女士	實益擁有人		
Mr. Lam Ka Po	Beneficial owner	3,303,000	0.1059%
林家寶先生	實益擁有人		
Mr. Ip Shu Kwan, Stephen	Beneficial owner	350,000	0.0112%
葉澍堃先生	實益擁有人		
Mr. Kung, Peter	Interest held jointly with his spouse	60,000	0.0019%
龔永德先生	與配偶共同持有的權益		

Note: 附註:

1 75,000股股份由其配偶持有。

<sup>&</sup>lt;sup>1</sup> 75,000 shares were held by his spouse.



## DIRECTORS' INTERESTS IN SHARES (continued)

## 董事之股份權益(續)

Long position (continued)

(b) Share options of the Company ("Share Options")

長倉(續)

(b) 本公司購股權(「購股權」)

Interest in

		underlying Shares pursuant to the
Name of Directors	Capacity	Share Options 根據購股權於
董事姓名	權益性質	有關股份的權益
Mr. Cheung Kwok Wa	Beneficial owner	12,000,000
張國華先生	實益擁有人	
Mr. Cheung Kwok Keung	Beneficial owner	12,000,000
張國強先生	實益擁有人	
Mr. Cheung Kwok Ping	Beneficial owner	12,000,000
張國平先生	實益擁有人	
Mr. Lam Ka Po	Beneficial owner	12,000,000
林家寶先生	實益擁有人	
Mr. Cheung Ka Ho	Beneficial owner	4,000,000
張家豪先生	實益擁有人	
Mr. Zhou Pei Feng	Beneficial owner	2,000,000
周培峰先生	實益擁有人	
Mr. Ho Kwok Ming	Beneficial owner	1,000,000
何國鳴先生	實益擁有人	
Mr. Ip Shu Kwan, Stephen	Beneficial owner	1,000,000
葉澍堃先生	實益擁有人	
Mr. Zhang Lu Fu	Beneficial owner	1,000,000
張魯夫先生	實益擁有人	
Mr. Kung, Peter	Beneficial owner	1,000,000
龔永德先生	實益擁有人	

Further details of the Share Options and the Directors' interests in them are available in the section headed "Share Option Scheme" and Note 30 to the consolidated financial statements of this Report.

有關購股權以及董事於當中的權益詳情,載於本報告「購股權計劃」一節以及綜合財務狀況表附註30。



## **DIRECTORS' INTERESTS IN SHARES** (continued)

## 董事之股份權益(續)

#### Long position (continued)

(c) Non-voting deferred shares of HK\$1 each of Kingboard Laminates Limited, a wholly-owned subsidiary of the Company

#### 長倉(續)

(c) 本公司全資擁有之附屬公司建滔積層板 有限公司每股面值1港元之無投票權遞 延股份

Name of Directors 董事姓名	Capacity 權益性質	Number of non-voting deferred shares held 所持無投票權遞延股份數目 (Note) (附註)
Mr. Cheung Kwok Wa	Beneficial owner	1,058,000
張國華先生 Mr. Cheung Kwok Keung	實益擁有人 Beneficial owner	529,000
張國強先生 Mr. Cheung Kwok Ping	實益擁有人 Beneficial owner	952,200
張國平先生 Mr. Lam Ka Po 林家寶先生	實益擁有人 Beneficial owner 實益擁有人	581,900

Note: None of the non-voting deferred shares of Kingboard Laminates Limited is held by the Group. Such deferred shares carry no rights to receive notice of or to attend or vote at any general meeting of Kingboard Laminates Limited and have practically no rights to dividends or to participate in any distribution on winding up.

附註: 本集團概無持有建滔積層板有限公司之 無投票權遞延股份。該等遞延股份並無 附帶可收取建滔積層板有限公司任何股 東大會通告或出席股東大會及於會上投 票之權利,亦沒有收取股息或於清盤時 獲得任何分派之實際權利。

(d) Ordinary shares of HK\$0.10 each of Kingboard Holdings Limited ("KHL"), the ultimate holding company of the Company

(d) 本公司最終控股公司建滔集團有限公司 (「建滔集團」)每股面值0.10港元之普通 股

Number of issued ordinary shares held 所持已發行 普通股股份數目	Approximate percentage of the issued share capital of KHL 佔建滔集團已發行股本之概約百分比
·	1.7049%
wner/Interest of spouse 7,236,383	0.6526%
wner 2,500,000	0.2255%
wner 2,810,222	0.2536%
wner 484,000	0.0437%
wner 6,530	0.0001%
•	0.0045%
	of issued ordinary shares held 所持已發行普通股股份數目 owner/Interest of spouse

Notes:

- 74,400 KHL's shares were held by his spouse.
- <sup>2</sup> 36,000 KHL's shares were held by his spouse.

1 74,400股建滔集團股份由其配偶持有。

附註:

36,000股建滔集團股份由其配偶持有。



### DIRECTORS' INTERESTS IN SHARES (continued)

#### Long position (continued)

Other than as disclosed above, none of the Directors (including the Managing Director of the Company) nor their respective associate, had any interests or short position in any shares, underlying shares or debentures of the Company or any of its associated corporations (within the meaning of Part XV of the SFO) as at 31 December 2024.

## TRANSACTION, ARRANGEMENT OR CONTRACTS OF SIGNIFICANCE

Save as disclosed in the paragraph headed "Connected Transactions" in this report and in Note 39 to the consolidated financial statements, (a) there is no transaction, arrangement or contract of significance subsisting during or at the end of 31 December 2024 in which a Director or an entity connected with a Director is or was materially interested, either directly or indirectly; (b) there is no contract of significance between the Company or any of its subsidiaries, and any controlling shareholder of the Company or any of its subsidiaries (c) there is no contract of significance for the provision of services to the Company or any of its subsidiaries by any controlling shareholder of the Company or any of its subsidiaries.

#### SUBSTANTIAL SHAREHOLDERS

At 31 December 2024, the register of substantial Shareholders maintained by the Company pursuant to Section 336 of the SFO shows that, other than the interests disclosed above in respect of certain Directors (including the Managing Director of the Company), the following Shareholders had notified the Company of their relevant interests in the issued share capital of the Company.

## 董事之股份權益(續)

#### 長倉(續)

除上述披露者外,於二零二四年十二月三十一日,概無董事(包括本公司之董事總經理)或彼等各自之聯繫人士於本公司或其任何相聯法團(定義見證券及期貨條例第XV部)之任何股份、相關股份或債券中擁有任何權益或短倉。

## 重大交易、安排或合約

除本報告「關連交易」一段及綜合財務報表附註 39所披露者外,(a)概無於截至二零二四年十二 月三十一日止年度內或年末仍然生效而董事或 與董事有關連之實體直接或間接擁有重大權益 之重大交易、安排或合約:(b)本公司或其任何 附屬公司概無與本公司或其任何附屬公司之任 何控股股東訂立重大合約:(c)本公司或其任何 附屬公司之任何控股股東概無訂立重大合約, 以向本公司或其任何附屬公司提供服務。

### 主要股東

於二零二四年十二月三十一日,根據本公司按證券及期貨條例第336條須存置之主要股東登記冊所記錄,除上文所披露若干董事(包括本公司之董事總經理)之權益外,下列股東已知會本公司彼等於本公司已發行股本之相關權益。

Approximate



## DIRECTORS' REPORT 董事會報告

## SUBSTANTIAL SHAREHOLDERS (continued)

## 主要股東(續)

Long position

長倉

					Number of	Approximate percentage of the issued share capital
Nam	e of shareholders	Notes	Nature of interest	issu	ed shares held 所持已發行	of the Company 佔本公司已發行
股東	名稱	附註	權益性質		股份數目	股本之概約百分比
_	ain Management Limited łallgain")	(a), (b)	Interest of controlled corporations 受控制法團權益	2,	301,434,000 (L)	73.76%
KHL 建滔:	集團	(C)	Beneficial owner 實益擁有人		117,635,500 (L)	3.77%
,,			Interest of controlled corporations 受控制法團權益	2,	183,798,500 (L)	69.99%
Jamp	blan (BVI) Limited ("Jamplan")	(d)	Beneficial owner 實益擁有人	1,	785,000,000 (L)	57.21%
			Interest of controlled corporation 受控制法團權益	;	398,798,500 (L)	12.78%
	tal Research and Management ompany		Investment manager 投資經理		177,205,851 (L)	5.68%
(L)	The letter "L" denotes a long position.			(L)	「L」字代表長倉。	
Notes:				附註:		
(a)	At 31 December 2024, (i) no shareholder of Hallgain was entitled to exercise, or control the exercise of, directly or indirectly, one-third or more of the voting power at general meetings of Hallgain, and Hallgain and its directors are not accustomed to acting in accordance with any shareholder's direction; and (ii) Messrs. Cheung Kwok Wa, Cheung Kwok Ping and Lam Ka Po, all of whom are Directors, are also Directors of Hallgain.			(a)	於二零二四年十二月三十一日,(i)概無Hallgain 股東有權於Hallgain股東大會行使或直接或間接 控制行使三分之一或以上之表決權,而Hallgain 及其董事並不慣常根據任何股東指示行事:及(ii) 董事張國華先生、張國平先生及林家寶先生亦為 Hallgain之董事。	
(b)	The interests are held by KHL directly and indirectly. KHL is owned as to approximately 44.03% by Hallgain as at 31 December 2024.			(b)	建滔集團直接及間接持有該等權益。於二零二四年十二月三十一日,Hallgain擁有建滔集團約44.03%權益。	
(c)	The interests are held by Jamplan directly and indirectly. Jamplan is a wholly-owned subsidiary of KHL. Mr. Lam Ka Po, being a Director, is also a director of Jamplan.			(c)		持有該等權益。Jamplan是 附屬公司。董事林家寶先生 。
(d)	The interests are indirectly held by Jamplan through its wholly-owned subsidiary, Kingboard Investments Limited ("KIL"). Messrs. Cheung Kwok Wa and Cheung Kwok Ping, being Directors, are also directors of KIL.			(d)	公司(「建滔投資」)間	擁有附屬公司建滔投資有限 接持有該等權益。董事張國 亦為建滔投資之董事。



#### **CORPORATE GOVERNANCE**

The Company has adopted and complied with the code provisions as set out in the Corporate Governance Code under Appendix C1 to the Listing Rules throughout the year ended 31 December 2024. For further information on the Group's corporate governance practices during the year, please refer to the Corporate Governance Report in this annual report.

#### MAJOR CUSTOMERS AND SUPPLIERS

During the year, the Group's largest customer was KHL Group, being subsidiaries of KHL other than the Company or its subsidiaries (collectively referred to as the "KHL Group"), and the percentage of sales attributable to the KHL Group was approximately 20%. The Group's second largest customer was Hallgain and its subsidiaries (the "Hallgain Group"), and the percentage of sales attributable to the Hallgain Group was 2%. The percentage of sales attributable to the Group's five largest customers combined was less than 30% of the Group's total revenue. During the year, the percentage of purchases attributable to the Group's largest supplier and the five largest suppliers combined were 14% and 33%, respectively. The percentage of purchases attributable to KHL, one of the Group's five largest supplier was 5%.

As at 31 December 2024, KHL, a shareholder holding more than 5% of the Company's share capital and Hallgain, a controlling shareholder of KHL, had beneficial interests in one of the Group's five largest customers and one of the Group's five largest suppliers. Save as disclosed in this annual report, none of the Directors, their associates or any shareholder (which to the knowledge of the Directors owns more than 5% of the Company's share capital) had an interest in the major customers or suppliers noted above.

#### SUBSEQUENT EVENT

There is no important event affecting the Company that has occurred since 31 December 2024.

### 企業管治

本公司於截至二零二四年十二月三十一日止年度內已採納並一直遵守上市規則附錄C1項下之企業管治守則所載之適用守則條文。有關本集團年內的企業管治常規的更多詳情,請參閱本年報內之企業管治報告。

### 主要客戶及供應商

年內,本集團最大客戶為建滔集團之附屬公司(不包括本公司或其附屬公司)(統稱「建滔集團」),建滔集團所佔銷售額百分比約為20%。本集團第二大客戶為Hallgain及其附屬公司(「Hallgain集團」),Hallgain集團所佔銷售額百分比為2%。本集團銷售給五大客戶之總銷售額百分比少於本集團總營業額之30%。年內,本集團向最大供應商及五大供應商之購貨額百分比分別為14%及33%。本集團向建滔集團(五大供應商之一)之購買額百分比為5%。

於二零二四年十二月三十一日,建滔集團是一名持有本公司股本5%以上之股東,而Hallgain為建滔集團控股股東,建滔集團及Hallgain均於本集團五大客戶及五大供應商其中之一擁有實益權益。除本年報所披露者外,董事、彼等之聯繫人或據董事所知擁有本公司股本5%以上之任何股東概無於上述主要客戶或供應商中擁有權益。

## 期後事項

自二零二四年十二月三十一日起概無發生影響 本公司的重大事項。



#### CONNECTED TRANSACTIONS

In 2024, the Group had the following non-exempt continuing connected transactions (which are also related party transactions) within the meaning of Chapter 14A of the Listing Rules:

#### (a) KLHL/Hallgain SFA

On 31 October 2023, the Company and Hallgain entered into a supply framework agreement (the "KLHL/Hallgain SFA") pursuant to which the Group agreed to supply copper and laminates to the Hallgain Group from 1 January 2024 to 31 December 2026. Under the KLHL/Hallgain SFA, the amount of copper and laminates to be supplied is not fixed but is to be determined and agreed between the parties from time to time. The actual quantity, specification and price (with reference to the prevailing market price) of the products under the KLHL/Hallgain SFA will be subject to the individual orders placed by the Hallgain Group with the Group. The proposed annual cap for the three years ending 31 December 2026 are HK\$563,000,000, HK\$580,000,000 and HK\$597,000,000, respectively. Please refer to the Company's joint announcement dated 31 October 2023 for further information.

The transactions contemplated under the KLHL/Hallgain SFA constituted continuing connected transactions for the Company pursuant to Chapter 14A of the Listing Rules on the basis that Hallgain, through its interests in KHL, is a substantial shareholder of the Company, and hence a connected person of the Company under the Listing Rules.

## 關連交易

二零二四年,本集團有以下上市規則第14A章 所界定的不獲豁免持續關連交易(亦屬於關聯方 交易):

### (a) 建滔積層板/Hallgain供應框架協 議

於二零二三年十月三十一日,本公司與 Hallgain訂立供應框架協議(「建滔積層 板/Hallgain供應框架協議」),據此, 本集團同意於二零二四年一月一日至 二零二六年十二月三十一日向Hallgain 集團供應銅及覆銅面板。根據建滔積 層板/Hallgain供應框架協議,將供應 之銅及覆銅面板數量並非固定,而是 由訂約方不時釐定及同意。建滔積層 板/Hallgain供應框架協議項下之產品 實際數量、規格及價格(參考現行市價) 將視乎Hallgain集團向本集團作出之個 別訂單而定。截至二零二六年十二月 三十一日止三個年度的建議年度上限分 別為563,000,000港元、580,000,000港 元及597,000,000港元。詳情請參閱本 公司日期為二零二三年十月三十一日的 聯合公告。

由於Hallgain透過其於建滔集團之權益 為本公司之主要股東,且根據上市規則 為本公司之關連方,故根據上市規則第 14A章,建滔積層板/Hallgain供應框架 協議項下之交易構成本公司之持續關連 交易。



## **CONNECTED TRANSACTIONS** (continued)

#### (b) KLHL/Hallgain PFA

On 31 October 2023, the Company and Hallgain entered into a purchase framework agreement (the "KLHL/Hallgain PFA") pursuant to which the Group agreed to purchase materials for production of laminates such as drill bits and machineries from the Hallgain Group for a term of three years from 1 January 2024 to 31 December 2026. Under the KLHL/Hallgain PFA, the amount to be purchased is not fixed but is to be determined and agreed between the parties from time to time. The actual quantity, specification and price (with reference to the prevailing market price) of the machineries under the KLHL/Hallgain PFA will be subject to the individual orders placed by the Group with the Hallgain Group. The proposed annual cap for the three years ending 31 December 2026 are HK\$249,000,000, HK\$256,000,000 and HK\$264,000,000, respectively. Please refer to the Company's announcement dated 31 October 2023 for further information.

The transactions contemplated under the KLHL/Hallgain PFA constituted continuing connected transactions for the Company pursuant to Chapter 14A of the Listing Rules on the basis that Hallgain, through its interests in KHL, is a substantial Shareholder, and hence a connected person of the Company under the Listing Rules.

#### (c) KLHL/KHL MPA

On 31 October 2023, the Company and KHL entered into a materials purchase framework agreement (the "KLHL/KHL MPA") pursuant to which the Group agreed to purchase chemicals from the KHL Group for a term of three years from 1 January 2024 to 31 December 2026. Under the KLHL/KHL MPA, the amount of chemicals to be purchased by the Group are not fixed but are to be determined and agreed between the parties from time to time. The actual quantity, specification and the price (with reference to prevailing market price) of the chemicals under the KLHL/KHL MPA will be subject to the individual orders placed by Group with the KHL Group. The proposed annual cap for the three years ending 31 December 2026 are HK\$799,000,000, HK\$823,000,000 and HK\$848,000,000, respectively. Please refer to the Company's announcement dated 31 October 2023 for further information.

## 關連交易(續)

#### (b) 建滔積層板/Hallgain購買框架協 議

於二零二三年十月三十一日,本公司 與Hallgain訂立購買框架協議(「建滔積 層板/Hallqain購買框架協議」),據 此,本集團同意於二零二四年一月一 日至二零二六年十二月三十一日三年 期間向Hallgain集團購買鑽咀及機器等 生產覆銅面板的材料。根據建滔積層 板/Hallqain購買框架協議,將購買之 數量並非固定,而是由訂約方不時釐定 及同意。建滔積層板/Hallgain購買框 架協議項下之產品實際數量、規格及 價格(參考現行市價)將視乎本集團向 Hallqain集團作出之個別訂單而定。截 至二零二六年十二月三十一日止三個年 度的建議年度上限分別為249,000,000 港元、256,000,000港元及264,000,000 港元。詳情請參閱本公司日期為二零 二三年十月三十一日之公告。

由於Hallgain透過其於建滔集團之權益 為主要股東,且根據上市規則為本公司 之關連方,故根據上市規則第14A章, 建滔積層板/Hallgain購買框架協議項 下之交易構成本公司之持續關連交易。

### (c) 建滔積層板/建滔集團材料購買 框架協議

於二零二三年十月三十一日,本公司與 建滔集團訂立材料購買框架協議(「建 滔積層板/建滔集團材料購買框架協 議1),據此,本集團同意於二零二四年 一月一日至二零二六年十二月三十一日 三年間向建滔集團購買化工產品。根據 建滔積層板/建滔集團材料購買框架協 議,本集團將購買之化工產品數量並非 固定,而是由訂約方不時釐定及同意。 建滔積層板/建滔集團材料購買框架協 議項下之化工產品實際數量、規格及價 格(參考現行市價)將視乎本集團向建滔 集團作出之個別訂單而定。截至二零 二六年十二月三十一日止三個年度的建 議年度上限分別為799,000,000港元、 823,000,000港元及848,000,000港元。 詳情請參閱本公司日期為二零二三年十 月三十一日之公告。



### **CONNECTED TRANSACTIONS** (continued)

#### (c) KLHL/KHL MPA (continued)

The transactions contemplated under the KLHL/KHL MPA constituted continuing connected transactions for the Company pursuant to Chapter 14A of the Listing Rules on the basis that KHL is the ultimate holding company of the Company and that KHL and members of the KHL Group are accordingly connected persons of the Company under the Listing Rules.

#### (d) KLHL/KHL SSFA

On 31 October 2023, the Company and KHL entered into a supply and service framework agreement (the "KLHL/KHL SSFA") pursuant to which the Group agreed to supply laminates and related upstream materials and to provide drilling services to the KHL Group for a term of three years from 1 January 2024 to 31 December 2026. Under the KLHL/KHL SSFA, the amount of laminates and related upstream materials to be sold and the drilling services to be provided by the Group are not fixed but are to be determined and agreed between the parties from time to time. The actual quantity, specification and price (with reference to the prevailing market price) of laminates and related upstream materials and the drilling services to be provided under the KLHL/KHL SSFA will be subject to the individual orders placed by the KHL Group with the Group. The proposed annual cap for the three years ending 31 December 2026 are HK\$4,491,000,000 HK\$4,626,000,000 and HK\$4,765,000,000, respectively. Please refer to the Company's announcement dated 19 July 2021 and the circular of the Company dated 31 October 2023 for further information.

The transactions contemplated under the KLHL/KHL SSFA constituted continuing connected transactions for the Company pursuant to Chapter 14A of the Listing Rules on the basis that KHL is the ultimate holding company of the Company and that KHL and members of the KHL Group are accordingly connected persons of the Company under the Listing Rules.

## 關連交易(續)

#### (c) 建滔積層板/建滔集團材料購買 框架協議(續)

由於建滔集團為本公司之最終控股公司,且建滔集團及建滔集團旗下成員公司根據上市規則為本公司之關連方,故根據上市規則第14A章,建滔積層板/建滔集團材料購買框架協議項下之交易構成本公司之持續關連交易。

#### (d) 建滔積層板/建滔集團供應及服 務框架協議

於二零二三年十月三十一日,本公司 與建滔集團訂立供應及服務框架協議 (「建滔積層板/建滔集團供應及服務框 架協議」),據此,本集團同意於二零 二四年一月一日至二零二六年十二月 三十一日三年期內向建滔集團供應覆 銅面板及相關上游物料及提供鑽孔服 務。根據建滔積層板/建滔集團供應及 服務框架協議,本集團將出售之覆銅面 板及相關上游物料及將提供之鑽孔服務 並無固定數量,而是由訂約方不時釐定 及同意。建滔積層板/建滔集團供應及 服務框架協議項下之覆銅面板及相關上 游物料及將提供之鑽孔服務的實際數 量、規格及價格(參考現行市價)將視 乎建滔集團向本集團作出之個別訂單 而定。截至二零二六年十二月三十一 日止三個年度的建議年度上限分別為 4,491,000,000港元、4,626,000,000港 元及4,765,000,000港元。進一步詳情 請見本公司日期為二零二一年七月十九 日的公告及本公司日期為二零二三年十 月三十一日的通函。

由於建滔集團為本公司之最終控股公司,且建滔集團及建滔集團旗下成員公司根據上市規則為本公司之關連方,故根據上市規則第14A章,建滔積層板/建滔集團供應及服務框架協議項下之交易構成本公司之持續關連交易。



# DIRECTORS' REPORT 董事會報告

### **CONNECTED TRANSACTIONS** (continued)

The independent non-executive Directors had reviewed the above continuing connected transactions and confirmed that the transactions were entered into in the ordinary and usual course of business of the Group, on normal commercial terms and in accordance with the terms of the agreements governing such transactions that were fair and reasonable and in the interest of the Company and the Shareholders as a whole.

The Company considers that Hallgain and KHL, owner of approximately 44% of issued shares of KHL as of the date of the above mentioned 2023 agreements and controlling shareholder of the Company, respectively, are reliable business co-operation partners and such co-operations are beneficial to the business of the Company and the Group as a whole. The Company considers that the above continuing connected transactions facilitate its business plan and will improve the competitiveness and the quality of the laminates manufactured by the Company.

The Company's auditor was engaged to report on the Group's continuing connected transactions in accordance with Hong Kong Standard on Assurance Engagements 3000 (Revised) "Assurance Engagements Other Than Audits or Reviews of Historical Financial Information" and with reference to Practice Note 740 (Revised) "Auditor's Letter on Continuing Connected Transactions under the Hong Kong Listing Rules" issued by the Hong Kong Institute of Certified Public Accountants. The auditor has issued an unqualified letter containing the auditor's findings and conclusions in respect of the continuing connected transactions for the year ended 31 December 2024 disclosed by the Group on pages 33 to 35 of the annual report in accordance with Listing Rule 14A.38. A copy of the auditor's letter has been provided by the Company to the Stock Exchange. The auditor has confirmed that nothing has come to its attention that causes it to believe that the continuing connected transactions entered into by the Group for the year ended 31 December 2024:

- (a) have not been approved by the Board;
- (b) were not, in all material respects, in accordance with the pricing policies of the Group;
- (c) were not entered into, in all material respects, in accordance with the relevant agreements governing the transactions; and
- (d) have exceeded the cap.

### 關連交易(續)

獨立非執行董事已審閱上述持續關連交易並確認該等交易乃於本集團的日常及一般業務過程中按正常商業條款訂立,且按相關協議之交易條款進行,為公平合理並符合本公司及股東的整體利益。

本公司認為,截至上述二零二三年協議日期分別擁有建滔集團約44%已發行股份以及為控股股東的Hallgain和建滔集團是可靠的業務合作夥伴,有關合作對本公司及本集團整體業務有利。本公司認為,上述持續關連交易有助落實業務計劃,可提升本公司製造的覆銅面板的競爭力和品質。

本公司核數師獲委聘遵照香港會計師公會頒佈的香港鑒證業務準則第3000號(經修訂)「非審核或審閱過往財務資料的鑒證工作」,並參照實務説明第740號(經修訂)「關於香港上市規則所述持續關連交易的核數師函件」,對本集團的持續關連交易作出報告。核數師已根據上市規則第14A.38條發出載有其有關截至二零二之年十二月三十一日止年度的持續關連交易之結果的無保留意見函件,並由本集團於本年報第33至35頁中披露。本公司已將核數師函件之副本呈交聯交所。核數師已確認並無注意到任何情況致使其認為本集團於截至二零二年十二月三十一日止年度訂立的持續關連交易:

- (a) 未獲董事會批准;
- (b) 於所有重大方面並不符合本集團定價政 策:
- (c) 於所有重大方面並未根據監管該等交易 的相關協議訂立:及
- (d) 已超出上限。



# DIRECTORS' REPORT 董事會報告

### **CONNECTED TRANSACTIONS** (continued)

The annual caps and actual transaction amounts of the continuing connected transactions disclosed above for the year ended 31 December 2024 are set out in the table below.

### 關連交易(續)

下表載列上文所披露之截至二零二四年十二月 三十一日止年度的持續關連交易之年度上限及 實際交易金額。

		Amounts 金額 HK\$'000 千港元	Annual caps 年度上限 HK\$'000 千港元
Sales of goods to the KHL Group under the KLHL/KHL SSFA	根據建滔積層板/建滔集團供應及服務框 架協議銷售貨品	3,764,636	4,491,000
Purchase of goods from the KHL Group under the KLHL/KHL MPA	根據建滔積層板/建滔集團材料購買框架 協議向建滔集團採購貨品	790,900	799,000
Sales of laminates and copper foil to Hallgain Group under the KLHL/Hallgain SFA	根據建滔積層板/Hallgain供應框架協議 向Hallgain集團銷售覆銅面板及銅箔	421,333	563,000
Purchase of machineries from the Hallgain Grou	p 根據建滔積層板/Hallgain購買框架協議向 Hallgain集團採購機器	83,841	249,000

The Directors confirm that the Company has complied with the disclosure requirements in accordance with Chapter 14A of the Listing Rules in respect of transactions during the year ended 31 December 2024.

董事確認於截至二零二四年十二月三十一日止年度,本公司已就該等交易遵守上市規則第 14A章的披露規定。

# FUTURE PLANS FOR MATERIAL INVESTMENTS AND CAPITAL ASSETS

The Group does not have any plans for material investments and capital assets as at the date of this report.

# 重大投資及資本資產之未來 計劃

截至本報告日期,本集團並無重大投資及資本 資產之計劃。

# MATERIAL ACQUISITIONS AND DISPOSALS

Save as disclosed in this report, the Group did not have any other material acquisitions and disposal of subsidiaries, associated companies or joint ventures for the year ended 31 December 2024.

# 重大收購及出售事項

除本年報所披露者外,截至二零二四年十二月 三十一日止年度,本集團並無任何其他重大收 購及出售的附屬公司、聯營公司或合營公司之 事項。



### DIRECTORS' REPORT 董事會報告

### **EMOLUMENT POLICY**

The emolument policy of the employees of the Group is set up by the Remuneration Committee on the basis of their merits, qualifications and competence.

The emoluments of the Directors are recommended by the Remuneration Committee after consultation with the Chairman having regard to the relevant Director's experience, responsibility and the time devoted to the business of the Group.

The Company has adopted a share option scheme as an incentive to Directors and eligible employees. Details of the share option scheme are set out in Note 30 to the consolidated financial statements.

The remunerations paid to the senior management (excluding the Directors) during the year ended 31 December 2024 were within the following bands:

# 薪酬政策

薪酬委員會根據本集團僱員之表現、資歷及工 作能力制定員工之薪酬政策。

薪酬委員會經諮詢主席後,按有關董事之經 驗、職責及於本集團業務所投放之時間建議董 事之薪酬。

本公司已採納購股權計劃,作為對董事及合資格僱員之獎勵。購股權計劃詳情載於綜合財務報表附註30。

截至二零二四年十二月三十一日止年度,支付 予高級管理層(不包括董事)之薪酬介乎以下範 圍:

Bands 範圍		Number of senior management 高級管理層人數
Nil to HK\$1,000,000	零至1,000,000港元	1
HK\$1,000,001 to HK\$2,000,000	1,000,001港元至2,000,000港元	_
HK\$2,000,001 or above	2,000,001港元或以上	1
Total:	總計:	2

#### SHARE OPTION SCHEME

The share option scheme of the Company (the "KLHL Scheme") was approved by the Shareholders and the shareholders of KHL on 29 May 2017 and the KLHL Scheme took effect upon obtaining approval from the Listing Committee of the Stock Exchange on 2 November 2017. The purpose of the KLHL Scheme was to provide incentive or reward to the eligible participants of the KLHL Scheme for their contribution to, and continuing efforts to promote the interests of the Group.

Particulars of the share option scheme of the Company (including the exercise price, exercisable period and vesting period) are set out in Note 30 to the consolidated financial statements.

### 購股權計劃

本公司的購股權計劃(「建滔積層板計劃」)已於 二零一七年五月二十九日獲股東及建滔集團股 東批准,而建滔積層板計劃於獲得聯交所上市 委員會批准後於二零一七年十一月二日生效。 建滔積層板計劃的設立目的在於激勵或獎勵建 滔積層板計劃的合資格參與者對提高本集團的 利益的貢獻及持續努力。

本公司購股權計劃詳情(包括行使價、可行使期及歸屬期)載於綜合財務報表附註30。



# DIRECTORS' REPORT 董事會報告

## SHARE OPTION SCHEME (continued)

# 購股權計劃(續)

The following table discloses movements in the share options during the year:

下表披露購股權於年內之變動:

		Outstanding as at 1 January 2024 於二零二四年 一月一日 尚未行使	Granted during the year 於年內授出	Outstanding as at 31 December 2024 於二零二四年 十二月三十一日 尚未行使
Category 1: Directors	第1類:董事			
Mr. Cheung Kwok Wa	張國華先生	12,000,000	_	12,000,000
Mr. Cheung Kwok Keung	張國強先生	12,000,000	_	12,000,000
Mr. Cheung Kwok Ping	張國平先生	12,000,000	_	12,000,000
Mr. Lam Ka Po	林家寶先生	12,000,000	_	12,000,000
Mr. Cheung Ka Ho	張家豪先生	4,000,000	_	4,000,000
Mr. Zhou Pei Feng	周培峰先生	2,000,000	_	2,000,000
Mr. Ip Shu Kwan, Stephen	葉澍堃先生	1,000,000	_	1,000,000
Mr. Zhang Lu Fu	張魯夫先生	1,000,000	_	1,000,000
Mr. Kung, Peter	龔永德先生	1,000,000	_	1,000,000
Mr. Ho Kwok Ming	何國鳴先生	1,000,000	_	1,000,000
		58,000,000	_	58,000,000
Category 2: Employees (Note)	第2類:僱員(附註)	14,800,000	_	14,800,000
		72,800,000	_	72,800,000

Note:

Including 10,800,000 share options held by Ms. Cheung Wai Kam, who is an associate of Director by virtue of her relationship with several executive Directors. She is the sister of Mr. Cheung Kwok Wa, Mr. Cheung Kwok Keung and Mr. Cheung Kwok Ping. During the years ended 31 December 2022 and 2023, an aggregate of 4,000,000 share options were granted to employees who are neither a Director, chief executive nor substantial shareholder of the Company nor their respective associates.

附註: 包括張偉金女士所持10,800,000份購股權。張 偉金女士根據彼與數位董事的關係屬於董事聯繫 人。彼為張國華先生、張國強先生及張國平先生 的姐妹。於截至二零二二年及二零二三年十二月 三十一日止年度,合共4,000,000份購股權乃授 予並非本公司董事、最高行政人員或主要股東之 僱員或彼等各自之聯繫人。

# ARRANGEMENTS TO PURCHASE SHARES OR DEBENTURES

# Other than as disclosed above, at no time during the year was the Company, its holding companies, or any of its subsidiaries or fellow subsidiaries, a party to any arrangements to enable the Directors to acquire benefits by means of the acquisition of shares in, or debentures of, the Company or any other body corporate.

# 購買股份或債券之安排

除上文披露者外,本公司、其控股公司或其任何附屬公司或同系附屬公司於年內任何時間概無參與訂立任何安排,致使董事可藉購入本公司或任何其他法人團體之股份或債券而獲益。



### DIRECTORS' REPORT 董事會報告

### **PRE-EMPTIVE RIGHTS**

There are no provisions for pre-emptive rights under the Company's articles of association although there are no restrictions against such rights under company laws in the Cayman Islands.

#### SUFFICIENCY OF PUBLIC FLOAT

The Company had maintained a sufficient public float throughout the year ended 31 December 2024.

#### PERMITTED INDEMNITY PROVISION

According to the articles of association of the Company, every Director, auditor or other officer of the Company shall be entitled to be indemnified out of the assets of the Company against all losses or liabilities incurred or sustained by him as a Director, auditor or other officer of the Company in defending any proceedings, whether civil or criminal, in which judgement is given in his favour, or in which he is acquitted.

Appropriate insurance covering for the Directors' and senior management's liabilities arising out of activities of the Group has been arranged by the Company.

#### **EQUITY LINKED AGREEMENTS**

No equity-linked agreement was entered into by the Group, or existed during the year ended 31 December 2024.

#### **AUDITOR**

A resolution to re-appoint Messrs. Deloitte Touche Tohmatsu as auditor of the Company will be proposed for approval by Shareholders at the forthcoming annual general meeting of the Company.

On behalf of the Board

Cheung Kwok Wa

24 March 2025

### 優先權

儘管開曼群島公司法律並無對優先權作出任何 限制,本公司組織章程細則並無關於優先權之 規定。

### 充足公眾持股量

截至二零二四年十二月三十一日止年度,本公司維持足夠的公眾持股量。

### 獲准許的彌償條文

根據本公司組織章程細則,本公司各董事、核數師或其他高級人員就其作為本公司董事、核數師或其他高級人員進行民事或刑事抗辯(獲判勝訴或無罪)而產生或蒙受之損失或負債,均可從本公司之資產中獲得彌償。

本公司已安排合適的保險保障董事及高級管理 層因本集團活動引起的責任。

# 股權掛鈎協議

截至二零二四年十二月三十一日止年度,本集 團並無訂立股權掛鈎協議,或並無相關協議存 續。

## 核數師

續聘德勤 • 關黃陳方會計師行為本公司核數師 之決議案將於本公司應屆股東週年大會上提呈 以供股東批准。

承董事會命

*主席* 張國華

二零二五年三月二十四日



The board of directors (the "Board") of the Company recognises the importance of corporate governance practice of a listed company. It is in the interest of the stakeholders and shareholders for a listed company to operate in a transparent manner with the adoptions of various self-regulatory policies, procedures and monitoring mechanisms and a clear definition of accountability of directors and management.

The Company has adopted the principles of corporate governance and complied with the code provisions as set out in the Corporate Governance Code under Appendix C1 to the Listing Rules throughout the year ended 31 December 2024.

The Company has adopted a code of conduct regarding securities transactions by Directors on terms no less exacting than the required standard of the Model Code for Securities Transactions by Directors of Listed Issuers as set out in Appendix C3 to the Listing Rules (the "Model Code"). Specific enquiries have been made to all the Directors, Directors have confirmed that they had complied with the required standard set out in the Model Code and the code of conduct regarding director's securities transactions adopted by the Company throughout the year ended 31 December 2024.

本公司董事會(「董事會」)明瞭上市公司企業管治常規之重要性。上市公司之營運具透明度,採納各種自行規管政策與程序以及監控機制,並清楚界定董事與管理層權責,乃符合權益持有人及股東之利益。

本公司於截至二零二四年十二月三十一日止年度年內已採納企業管治原則並一直遵守上市規則附錄C1項下之企業管治守則所載例之適用守則條文。

本公司已採納條款不寬鬆於上市規則附錄C3所載之《上市發行人董事進行證券交易的標準守則》(「標準守則」)所載規定標準之有關董事進行證券交易之操守守則。經向全體董事作出特定查詢後,各董事確認,彼等於截至二零二四年十二月三十一日止全年內一直遵守標準守則所載規定標準及本公司所採納有關董事進行證券交易之操守守則。

#### A. DIRECTORS

#### The Board

The Board is responsible for the leadership and control of the Group and is entrusted with the responsibility to supervise the management of the business and the affairs of the Group. The Group has adopted internal guidelines which set forth matters that require the Board's approval. Apart from its statutory responsibilities, the Board approves the Group's strategic plan, annual budget, key operational initiatives, major investments and funding decisions. It also reviews the Group's financial performance, identifies principal risks of the Group's business and ensures implementation of appropriate systems to manage these risks. Daily business operations and administrative functions of the Group are delegated to the management.

# A. 董事

#### 董事會



### A. DIRECTORS (continued)

#### The Board (continued)

The Board meets regularly and as warranted by particular circumstances. Notices and agendas are prepared by the Company Secretary as delegated by the Chairman of the Board and distributed to the Board members within reasonable time before the meetings. Relevant meeting papers are also sent to Directors well before the meetings, informing them of the background and giving explanations on matters to be brought before the Board. All Directors are given the opportunity to include matters in the agendas for Board meetings. To ensure the Directors make decisions objectively and in the interests of the Company, the Company's articles of association provide that any Director shall abstain from voting on any resolutions in which he/she or his/her associates is/are materially interested nor be counted in the quorum of the meeting. Drafts and final versions of the minutes of Board meetings are sent to all Directors for their comment and records respectively within a reasonable time after the board meeting and are kept by the Company Secretary.

During the year under review, the Board had held 4 meetings and the Company held one general meeting. The Directors' attendance at the Board meetings, Board committees' meetings and general meetings was as follows:

### A. 董事(續)

#### 董事會(續)

董事會定期及於特定情況所需時舉行會 議。誦告及議程由董事會主席委派公司 秘書負責編製並於會議前合理時間內派 發予董事會成員。相關會議文件亦會於 開會前儘早送交董事,令彼等獲知將提 呈董事會之事項之背景資料及説明。各 董事可於董事會會議議程上加入討論事 項。為確保董事能作出客觀及符合本公 司利益之決定,本公司之組織章程細則 規定,倘董事會會議上任何決議案涉及 董事或其聯繫人的重大權益,有關董事 必須放棄投票,且不得計入會議法定人 數。董事會會議記錄初稿及最終定稿將 於舉行董事會會議後合理時間內發送 予全體董事,分別作表達意見及記錄之 用, 並由公司秘書存檔。

於回顧年度內,董事會舉行了四次會議,而本公司舉行一次股東大會。董事於董事會會議、董事委員會會議及股東大會出席記錄如下:

Nomination Domunaration

Audi+

		Board Meeting 董事會 會議	Audit Committee Meeting 審核委員會 會議	Nomination Committee Meeting 提名委員會 會議	Committee Meeting 薪酬委員會 會議	General Meeting <sup>1</sup> 股東大會 <sup>1</sup>
Number of Meeting	會議數目	4	4	2	2	1
Executive Directors Cheung Kwok Wa (Chairman) Cheung Kwok Keung	<i>執行董事</i> 張國華 <i>(主席)</i> 張國強	4	-	-	-	1
(Managing Director)	(董事總經理)	4	-	-	-	-
Cheung Kwok Ping	張國平	4	-	-	-	_
Lam Ka Po	林家寶	4	-	-	-	_
Cheung Ka Ho Cheung, Emily Chun Ming	張家豪 張頌鳴(於二零二四年	4	_	-	-	-
(appointed on 27 May 2024) Zhou Pei Feng	五月二十七日獲委任) 周培峰	3	_	_	_	1
Non-executive Director Lo Ka Leong	非執行董事 羅家亮	4	4	-	-	-
Independent non-executive Directors Ip Shu Kwan, Stephen Zhang Lu Fu Kung, Peter Ho Kwok Ming	<i>獨立非執行董事</i> 葉 <i>澍</i> 堃 張魯夫德 興 <u>國</u> 鳴	4 4 4 4	4 4 4 4	2 2 2 2	2 2 2 2	1 1 1

Note:

附註:

<sup>&</sup>quot;General Meeting" refers to the Company's annual general meeting held on 27 May 2024.

<sup>1 「</sup>股東大會」指本公司於二零二四年五月 二十七日舉行的股東週年大會。



### A. DIRECTORS (continued)

#### The Board (continued)

The Directors have observed the importance of directing and supervising the Company's affairs at a more regular interval. After consulting all Directors, Board meetings have been preliminarily scheduled to be held at quarterly interval and not less than 4 times in the coming year.

The Board is responsible for performing the functions set out in code provision A.2.1 of the Code.

During the year under review, the Board met once to review the Company's corporate governance policies and practices, training and continuous professional development of Directors and senior management, the Company's policies and practices on compliance with legal and regulatory requirements, the compliance with the Model Code and the Company's compliance with the Code and disclosure in this Corporate Governance Report.

#### Division and responsibilities

The Board is headed by the Chairman whose role differs from that of the Managing Director of the Company. The roles with the Chairman and Managing Director are segregated and are not exercised by the same individual.

The duties of the Chairman include (but not limited to) the following:

- scheduling meetings that enable the Board to perform its duties and responsibilities and to ensure all key and appropriate issues are discussed by the Board in a timely manner without interfering the Company's operations;
- preparing meeting agendas after consultations with the Managing Director;
- exercising control over quality, quantity and timeliness of the flow of information between management and the Board and to ensure decisions are made on a fully informed basis by the Directors; and
- assisting in ensuring compliance with the Listing Rules and the Company's guidelines on corporate governance.

The Managing Director is mainly responsible for the overall strategic planning and day-to-day management of the Group.

### A. 董事(續)

#### 董事會(續)

董事明瞭更頻密地定期領導及監管本公司事務之重要性。經徵詢全體董事後, 董事會初步計劃來年董事會會議將每季 度舉行會議,全年舉行不少於四次會 議。

董事會負責履行守則的守則條文A.2.1所 載職能。

於回顧年度,董事會舉行一次會議,審 閱本公司企業管治政策及常規、董事及 高級管理層培訓及持續專業發展、本公 司遵守法律及監管規定的政策及常規、 遵守標準守則的情況及本公司遵守守則 及本企業管治報告披露的情況。

#### 分工及職責

董事會由主席領導,其職務有別於本公司董事總經理。主席及董事總經理各有獨立職務,且非由同一名人士擔任。

主席職責包括但不限於:

- 安排會議以便董事會履行職責, 並確保董事會及時討論所有重要 及適當事宜,而不會干擾本公司 之營運;
- 經與董事總經理磋商後編製會議 議程;
- 監控管理層與董事會之間的溝通 的質量、數量和及時性,確保董 事於完全知情情況下作出決定: 及
- 協助確保遵從上市規則及本公司 之企業管治指引。

董事總經理主要負責整體策略規劃及本 集團日常管理。



### A. DIRECTORS (continued)

#### Division and responsibilities (continued)

The Board currently comprises 12 members, four of whom are independent non-executive Directors who are expressly identified in all corporate communications that disclose the names of Directors. At least one of the independent non-executive Directors possesses appropriate professional qualifications (or accounting or related financial management expertise) as required by the Listing Rules. The composition of the Board as of the report date is as follows:

#### **Executive Directors**

Cheung Kwok Wa (Chairman)
Cheung Kwok Keung (Managing Director)
Cheung Kwok Ping
Lam Ka Po
Cheung Ka Ho
Cheung, Emily Chun Ming
(appointed on 27 May 2024)
Zhou Pei Feng

#### **Non-executive Director**

Lo Ka Leong

#### **Independent non-executive Directors**

Kung, Peter Ip Shu Kwan, Stephen Zhang Lu Fu Ho Kwok Ming

Pursuant to Rule 3.09D of the Listing Rules, Ms. Cheung, Emily Chun Ming obtained legal advice on 27 May 2024 from Allen Overy Shearman Sterling, the Company's legal advisers in Hong Kong, as regards, among others, the requirements under the Listing Rules that are applicable to her as a director of a listed issuer. Ms. Cheung, Emily Chun Ming has confirmed that she understood her obligations as a Director.

Mr. Cheung Kwok Wa, Mr. Cheung Kwok Keung and Mr. Cheung Kwok Ping are brothers and are uncles of Mr. Cheung Ka Ho. Ms. Cheung, Emily Chun Ming is a daughter of Mr. Cheung Kwok Keung, a niece of Mr. Cheung Kwok Wa and Mr. Cheung Kwok Ping, and a cousin of Mr. Cheung Ka Ho. Save as disclosed, no member of the Board shares any relationship (including financial, business, family or other material or relevant relationships) with another member of the Board.

### A. 董事(續)

#### 分工及職責(續)

董事會現由十二名成員組成,其中四名 為獨立非執行董事,彼等之獨立非執行 董事身分均於所有載有董事姓名的公司 通訊中明確説明。至少其中一名獨立非 執行董事具備上市規則規定之適當專 業資格(或會計或相關財務管理專業知 識)。截至報告日期,董事會由下列成 員組成:

#### 執行董事

張國華*(主席)* 張國強*(董事總經理)* 張國平 林家寶 張家豪 張頌鳴

(於二零二四年五月二十七日獲委任) 周培峰

#### 非執行董事

羅家亮

#### 獨立非執行董事

襲永德 葉澍堃 張魯夫 何國鳴

根據上市規則第3.09D條,張頌鳴女士就(其中包括)上市規則適用於彼擔任上市發行人董事之規定,於二零二四年五月二十七日自本公司香港法律顧問安理謝爾曼思特靈律師事務所取得法律意見。張頌鳴女士已確認彼瞭解身為董事的責任。

張國華先生、張國強先生及張國平先生 為兄弟,且均為張家豪先生之伯父:張 頌鳴女士為張國強先生之女兒、張國華 先生及張國平先生之侄女及張家豪先生 之堂妹。除上文所披露者外,董事會 成員之間概無任何關係(包括財務、業 務、家族或其他重要或相關關係)。



### A. DIRECTORS (continued)

#### Division and responsibilities (continued)

Currently, the non-executive Director and the independent non-executive Directors were not appointed for specific terms but are subject to retirement by rotation and are eligible for re-election.

The Company has received from each of the independent non-executive Directors an annual confirmation of his independence as required under Rule 3.13 of the Listing Rules. The Board also considers that the independent non-executive Directors remain independent.

The Board comprises Directors who collectively provide core competencies, sales and marketing experience and technical knowledge in laminates and its upstream materials, administration and management experience in the PRC factories, financial and accounting skill, as well as in-house advice to comply with international laws and regulations. The current Board size of twelve Directors with a balance of skills and experience is appropriate for effective decision making, taking into account the nature and scope of the operations of the Company.

#### Appointment, re-election and removal

The Company's articles of association set out a formal, considered and transparent procedure for the appointment of new Directors to the Board. Any Director appointed by the Board either to fill a casual vacancy or as addition to the Board shall retire and be eligible for reappointment at the next following general meeting after appointment. At every annual general meeting, one-third of the Directors, including the Chairman, shall be subject to retirement by rotation and reelection by Shareholders. The Directors appointed by the Board who are subject to retirement and re-election as mentioned above shall be taken into account in calculating the total number of Directors for the time being but shall not be taken into account in calculating the number of Directors who are to retire by rotation. All Directors eligible for re-election shall have their biographical details made available to the Shareholders to enable them to make an informed decision on their re-election. Any appointment, resignation, removal or redesignation of Director shall be timely disclosed to the Shareholders by announcement and the reasons given by the Director for this resignation shall be included in the announcement.

### A. 董事(續)

#### 分工及職責(續)

現時,非執行董事及獨立非執行董事並 沒有特定任期,但須輪席退任並符合資 格鷹選連任。

本公司已按上市規則第3.13條的規定,取得每名獨立非執行董事之年度獨立性確認書。董事會認為所有獨立非執行董事均為獨立人士。

董事會由多名董事組成,共同提供有關 覆銅面板及其上游物料之核心能力、銷 售及市場推廣經驗及技術知識、中國工 廠之行政及管理經驗、財務及會計技巧 以及有關遵守國際法律及規例之內部意 見。董事會現有十二名成員,擁有不同 資歷及經驗,考慮到本公司之業務性質 及規模,董事會成員人數對其決策效率 而言實屬合適。

#### 委任、重撰及罷免

本公司之組織章程細則訂明一套正式、 考慮周詳及具诱明度之委仟董事會新董 事程序。董事會委任之任何董事(不論 為填補臨時空缺或屬董事會新增成員) 均須於獲委任後首個股東週年大會退任 並合資格膺選連任。於每屆股東週年大 會上,三分一之董事(包括主席)均須輪 席退任及由股東重選。於計算當時董事 總數時,將會計入按 | 文所述由董事會 委任而須退任及膺選連任之董事,惟於 計算將輪席退任董事人數時則不予計 算。所有符合資格膺選連任之董事均須 向股東披露個人履歷,以便股東於重選 時作出知情決定。任何董事委任、辭 任、罷免或調任事宜均須以公佈形式及 時向股東披露,並須在公佈中注明該董 事辭任之理由。



### A. DIRECTORS (continued)

#### Responsibilities of Directors

The Company and the Board require each Director to keep abreast of his responsibilities as a Director and of the conduct, business activities and development of the Company. Every Director is required to devote sufficient time and involvement in the affairs of the Board and the material matters of the Company and to serve the Board with care and due diligence in accordance with his own expertise, qualification and professionalism.

Every newly appointed Director shall receive a comprehensive, formal and tailored induction on the first occasion of his appointment. All Directors shall be updated and briefed on continuing professional development as is necessary to ensure that they have a proper understanding of the operations and the business of the Company and that they are fully aware of their responsibilities under the applicable laws and regulations. The Board has a procedure for Directors, either individually or as a group, in the furtherance of their duties, to take independent professional advice, if necessary, at the Company's expenses to enable and facilitate the Directors to make well-considered decisions. Appropriate insurance coverage for Directors' and officers' liability has been arranged against for any possibility of legal action to be taken against the Directors and the management.

Pursuant to code provision C.1.4 of the Code, Directors should participate in appropriate continuous professional development to develop and refresh their knowledge and skills to ensure that their contribution to the Board remains informed and relevant.

A briefing session was organised for the Directors for the year under review to update the Directors on the latest Listing Rules and statutory disclosure obligation for listed companies to disclose inside information under Part XIVA of the SFO.

# A. 董事(續)

#### 董事責任

本公司及董事會要求每名董事清楚彼作為董事之職責,以及了解本公司之經營方式、業務活動及發展。每名董事均須投入足夠時間及精神處理董事會事務及本公司重要事宜,並按照各自之專門知識、資歷及專業技能,以謹慎盡責之態度為董事會服務。

根據守則守則條文第C.1.4,董事應參 與合適的持續專業發展,發展並更新其 知識及技能,以確保其繼續在具備全面 資訊及切合所需的情況下對董事會作出 貢獻。

本公司於回顧年度為董事籌辦了簡介, 以向董事提供有關最新上市規則及根據 證券及期貨條例第XIVA部有關上市公司 披露內幕消息的法定披露責任之更新。



# A. DIRECTORS (continued)

#### Responsibilities of Directors (continued)

During the year under review, the Directors also participated in the following trainings:

# A. 董事(續)

#### 董事責任(續)

回顧年度內,董事亦參與以下培訓:

Attending or participating in the briefing session/seminars/ programmes relevant to the business/ Directors' duties 出席或參與有關業務/董事職務 的簡介會/ 座談會/計劃

Name of Directors 董事姓名

Executive Directors:	執行董事:	
Cheung Kwok Wa (Chairman)	張國華(主席)	
Cheung Kwok Keung (Managing Director)	張國強(董事總經理)	
Cheung Kwok Ping	張國平	
Lam Ka Po	林家寶	
Cheung Ka Ho	張家豪	
Cheung, Emily Chun Ming	張頌鳴	
(appointed on 27 May 2024)	(於二零二四年五月二十七日獲委任)	
Zhou Pei Feng	周培峰	
Non-executive Director:	非執行董事:	
Lo Ka Leong	羅家亮	

# Independent non-executive Directors: 獨立非執行董事:

•		
Kung, Peter	龔永德	$\sqrt{}$
lp Shu Kwan, Stephen	葉澍堃	$\sqrt{}$
Zhang Lu Fu	張魯夫	$\sqrt{}$
Ho Kwok Ming	何國鳴	

The Directors confirmed that they have complied with code provision C.1.4 of the Code on Directors' training.

#### Supply of and access to information

The management of the Company has an obligation to furnish the Board with complete, adequate and appropriate information in such form and such quality in a timely manner so as to enable them to make an informed decision and to discharge their duties and responsibilities as Directors. All the Directors are given separate and independent access to the Company's senior management.

董事確認,彼等遵守有關董事培訓之守 則守則條文第C.1.4條。

#### 資料提供及使用

本公司管理層有責任及時向董事會提供 完整、充足及適當形式和質量的資料, 以便董事會作出知情決定及履行作為董 事之職務及責任。全體董事均可個別及 獨立接觸本公司高級管理人員。



### A. DIRECTORS (continued)

#### Supply of and access to information (continued)

All the Directors are given separate and independent access to the Company Secretary, whose role includes ensuring that Board procedures are observed and followed, and that applicable rules and regulations are complied with. The Company Secretary attends all the meetings of the Board and Board committees and is responsible for drafting minutes and keeping minutes records which can be accessed by any Director for inspection.

#### Board independence

The Board reviewed and considered that the following key features or mechanisms under Company's governance structure are effective in ensuring that independent views and input are provided to the Board.

#### Board and committees' structure

- The Company has been steered by a Board comprising almost half of non-executive Directors. The Board comprises seven executive Directors, one non-executive Director and four independent non-executive Directors.
- Members of all board committees are non-executive Director or independent non-executive Directors.

#### Independent non-executive Directors' tenure

 The Directors' nomination policy of the Company sets a maximum tenure of nine consecutive years for independent non-executive Directors unless the Board determines that such Director is still independent.

#### Independent non-executive Directors' remuneration

 Independent non-executive Directors receive fixed fee(s) for their role as members of the Board and Board committee(s) as appropriate.

### A. 董事(續)

#### 資料提供及使用(續)

全體董事均可個別及獨立接觸公司秘書。公司秘書之職責包括確保貫徹遵循董事會程序,同時遵守適用規則及規例。公司秘書出席本公司董事會及董事委員會所有會議,負責編寫及存檔會議記錄,以供任何董事查閱。

#### 董事會的獨立性

董事會已審閱並認為,本公司管治架構下的以下主要特徵或機制可有效確保向 董事會提供獨立觀點和意見。

#### 董事會及專委會架構

- 本公司一直由一個由近一半非執 行董事組成的董事會領導。董事 會由七名執行董事、一名非執 行董事及四名獨立非執行董事 組成。
- 所有董事委員會的成員均為非執 行董事或獨立非執行董事。

#### 獨立非執行董事任期

本公司的董事提名政策規定,獨 立非執行董事的任期最長為連續 九年,除非董事會認為該董事仍 屬獨立人士。

#### 獨立非執行董事酬金

 獨立非執行董事就彼等擔任董事 會及董事委員會成員(如適用)收 取固定袍金。



### A. DIRECTORS (continued)

#### Board independence (continued)

#### **Appointment of independent non-executive Directors**

 In assessing suitability of the candidates, the Nomination Committee will review their profiles, including their qualification and time commitment, having regard to the Board's composition, the Directors' skill matrix, the list of selection criteria approved by the Board, its nomination policy and the board diversity policy.

# Annual review of independent non-executive Directors' independence

 The Board assessed the annual independence confirmation received from each independent nonexecutives Director, having regard to the criteria under Rule 3.13 of the Main Board Listing Rules.

#### **Conflict management**

 The Articles of Association of the Company and internal guidelines of the Company provide guidance to the Directors on avoiding conflicts of interest and on the circumstances under which appropriate action(s) shall be taken by the Director in conflict.

#### **Professional advice**

 To facilitate proper discharge of their duties, all Directors are entitled to seek advice from the company secretary or the in-house legal team as well as from independent professional advisers at the Company's expense.

#### **Board evaluation**

 The quality and efficiency of discussions at Board meetings are assessed during the annual evaluation of the Board's performance.

### A. 董事(續)

#### 董事會的獨立性(續) 委任獨立非執行董事

 在評估候選人的合適性時,提名 委員會將根據董事會的組成、董 事的技能矩陣、董事會批准的甄 選準則清單、其提名政策及董事 會成員多元化政策,審查彼等的 履歷,包括彼等的資歷及投入的 時間。

#### 獨立非執行董事獨立性之年度審閲

董事會已參考主板上市規則第 3.13條的準則,評估各獨立非執 行董事的年度獨立性確認書。

#### 衝突管理

 本公司的組織章程細則及本公司 的內部指引就避免利益衝突及在 發生衝突的情況下董事應採取適 當行動向董事提供指引。

#### 專業意見

 為妥善履行其職責,全體董事均 有權向公司秘書或內部法律團隊 以及獨立專業顧問尋求意見,費 用由本公司承擔。

#### 董事會評估

董事會會議上討論的質量和效率 在董事會績效年度評估中進行 評估。



# B. REMUNERATION OF DIRECTORS AND SENIOR MANAGEMENT

#### The level and make-up of remuneration and disclosure

The Board has set up a remuneration committee (the "Remuneration Committee") which comprises four independent non-executive Directors, namely Mr. Ip Shu Kwan, Stephen (Chairman), Mr. Kung, Peter, Mr. Zhang Lu Fu and Mr. Ho Kwok Ming, to formulate policies and procedures for determining the remuneration of Directors and senior management and other remuneration related matters. The Remuneration Committee is set up with written terms of reference which set out clearly its duties and authorities delegated by the Board, including the following duties:

- formulate the framework or Board policy for determining the remuneration of the Company's Board and senior management. The objective of such policy should ensure that members of the senior management of the Company are provided with appropriate incentives to encourage enhanced performance and are, in a fair and reasonable manner, rewarded for their individual contributions to the success of the Company;
- recommend to the Board specific remuneration packages including, where appropriate, allowances, bonuses, benefits in kind, incentive payments, and share options, if any, for each executive Director and the Managing Director and such other members of senior management as it is designated to consider;
- recommend targets for any performance-linked pay schemes operated by the Company, taking into account remuneration and employment conditions within the industry and in comparable companies; and
- recommend to the Board the remuneration of non-executive Directors (including independent non-executive Directors) taking into account factors such as effort, time spent and responsibilities.

### B. 董事及高級管理人員薪 酬

#### 薪酬及披露的水平及組成

董事會已成立薪酬委員會(「薪酬委員會」),由四名獨立非執行董事:葉澍堃先生(主席)、龔永德先生、張魯夫先生及何國鳴先生組成,負責制定董事及高級管理人員薪酬之政策及程序以及其他薪酬相關事宜。薪酬委員會已書面訂明其職權範圍,明確列示董事會委派予其之職責及權力,包括下列職務:

- 制定薪酬架構或董事會政策以釐 定本公司董事會及高級管理人員 之薪酬。該等政策旨在確保本公司高級管理人員獲提供適當獎 勵,以鼓勵彼等提升表現,並保 證本公司以公平合理方式獎勵高 級管理人員對本公司成就所作之 貢獻:
- 就每名執行董事、董事總經理及 其他指定高級管理人員,向董事 會建議特定薪酬待遇,包括(如 適用)津貼、花紅、實物利益、 獎金及購股權(如有);
- 按照業內及同類型公司之薪酬水平及就業狀況,為本公司任何與表現掛鈎的獎勵計劃建議目標;及
- 參考非執行董事(包括獨立非執 行董事)所付出之精力、時間及 職責,就彼等之薪酬向董事會提 出建議。



# B. REMUNERATION OF DIRECTORS AND SENIOR MANAGEMENT (continued)

# The level and make-up of remuneration and disclosure (continued)

When recommending the remuneration package for each individual Director, the Remuneration Committee will consider his qualification and experience, specific duties and responsibilities assigned to him by the Board and the prevailing market packages available for similar position. The emoluments of the Directors on a named basis for the year under review are set out on pages 130 to 133 in Note 11 to the consolidated financial statements. Review and comparison in terms of Directors' emoluments package and net profits of the Group are made from time to time with comparable listed industrial companies with similar capitalisation to the Group. Considering all such factors, the Remuneration Committee would make recommendation on the remuneration package for each Director after consultation with the Chairman.

During the year under review, the Remuneration Committee had convened two meetings to consider the performance, and the remuneration policy and packages for all Directors and senior management.

The Remuneration Committee has also approved the grant of share options under the Scheme to its Directors and employees of the Group on 28 July 2023. Taking into account the performance and contributions of such Directors and employees during the year, the Remuneration Committee considered appropriate to grant such options as a reward for their services and an incentive for them to continue to contribute to the growth of the Group's business.

## B. 董事及高級管理人員薪 酬<sub>(續)</sub>

#### 薪酬及披露的水平及組成(續)

薪酬委員會為個別董事建議薪酬待遇時,將考慮彼之資格及經驗、董事會指派予彼之特定職責以及市場現行給予同類職位之待遇。於回顧年度內,每名董事之酬金按姓名詳列於第130至133頁綜合財務報表附註11。本公司不時就董事薪酬待遇及本集團純利狀況,與本集團市值相若之上市工業公司進行檢討及比較。考慮上述因素後,薪酬委員會經諮詢主席意見後將就每名董事之薪酬待遇提出建議。

於回顧年度內,薪酬委員會召開兩次會議,考慮全體董事及高級管理層之表現、薪酬政策及待遇。

薪酬委員會亦已於二零二三年七月 二十八日批准根據該計劃向本集團董事 及僱員授出購股權。經考慮該等董事及 僱員於本年度的績效及貢獻,薪酬委員 會認為授出該等購股權作為彼等服務的 獎勵及激勵彼等繼續為本集團業務增長 作出貢獻屬適當。



# B. REMUNERATION OF DIRECTORS AND SENIOR MANAGEMENT (continued)

# The level and make-up of remuneration and disclosure (continued)

#### Grant of share options on 28 July 2023

The Share Option Scheme does not provide for any minimum vesting period. In relation to the grant of shares options on 28 July 2023, the Board and the Remuneration Committee are of the view that a vesting period shorter than 12 months is appropriate considering that the grants of share options serve as a recognition of the grantee's past contribution to the Group or outstanding performance in the preceding financial year and incentivise the grantee to continuously contribute to the operation, development and long-term growth of the Group. The share options are exercisable at a fixed exercise price, which aligns the grantees' interests with that of the Company, as they will benefit more from the share options if the Company's share price increases. The Board and the Remuneration Committee believe that such arrangement will motivate the grantees to strive for higher productivity and financial results of the Company.

There is no performance target attached to the share options. The grants above are not subject to any clawback mechanism for the Company to recover, but the options granted shall lapse automatically if the grantee ceases to be an employee or Director of the Group.

The purpose of the grant of share options is to provide the participants with an opportunity to have a personal stake in the Company, and motivate the grantees to optimize their performance and efficiency, having considered the grantees' experience, length of service to the Group and contribution to the Group's overall business performance. The Remuneration Committee is of the view that performance targets are not necessary as (i) the value of the share options is subject to the market price of the Shares, which, in turn, depends on the business performance of the Group, to which the grantees would directly contribute, and the grantees will benefit more from the share options if the Company's share price increases; (ii) the number of share options granted to each grantee was determined after taking into account their contribution for the past financial periods, such that relevant performance targets have already been met before any grant is decided to be made. The share options are also subject to the terms of the Share Option Scheme which provides that the share options will lapse automatically if the grantee ceases to be an employee or Director of the Group, which could adequately safeguard the Company's interests.

## B. 董事及高級管理人員薪 酬(續)

#### 薪酬及披露的水平及組成(續)

購股權並無附帶績效目標。上述授予不 受本公司追回的任何回扣機制的約束, 但若承授人不再擔任本集團僱員或董 事,則授予的購股權將自動失效。

考慮到承授人的經驗、為本集團服務的 年期以及對本集團整體業務表現的貢 獻,授予購股權的目的是為參與者提供 個人持有本公司股份的機會,並激勵承 授人優化其表現和績效。薪酬委員會認 為,績效目標並非必要,因為(i)購股權 的價值取決於股份的市價,而市價則取 決於承授人將直接貢獻的本集團的業務 表現,以及若本公司股價上升,承授人 將從購股權獲益更多;(ii)授予各承授人 的購股權數量是在考慮其過往財務期間 的貢獻後決定的,故此在決定授予任何 購股權之前已達到相關績效目標。購股 權亦須遵守購股權計劃的條款,該計劃 規定,倘承授人不再為本集團僱員或董 事,購股權將自動失效,從而能夠充分 保障本公司的利益。



# B. REMUNERATION OF DIRECTORS AND SENIOR MANAGEMENT (continued)

# The level and make-up of remuneration and disclosure (continued)

Notwithstanding the absence of the performance target and clawback mechanism to recover, the Board and the Remuneration Committee believe that without additional performance target and clawback mechanism, the grant of the share options could align the interests of the Grantees with that of the Company and its Shareholders, provide the grantees with an opportunity to have a personal stake in the Company, incentivize the grantees to contribute to the future continuous competitiveness, results of operation and growth of the Company, reinforce their commitment to long term services of the Company, and motivate the grantees to optimize their performance and efficiency, which is in line with the purpose of the Share Option Scheme.

### C. ACCOUNTABILITY AND AUDIT

#### Financial reporting

The Directors acknowledge their responsibilities for preparing the Company's account which gives a true and fair view of the financial position of the Company. The Company deploys appropriate and sufficient resources to prepare unaudited half-yearly account and audited yearly account. Senior management is required to present and explain the financial reporting and matters that materially affect or may have material impact on the financial performance and operations of the Company to the Audit Committee and the Board and respond to the queries and concerns raised by the Audit Committee and the Board to their satisfaction. The statement of the auditor of the Company about their reporting responsibilities on the consolidated financial statements is set out in the Independent Auditor's Report on pages 63 to 68 of this annual report.

# B. 董事及高級管理人員薪 酬(續)

#### 薪酬及披露的水平及組成(續)

儘管並無績效目標及可追回的回扣機制,董事會及薪酬委員會相信,在無額外績效目標及回扣機制的情況下,授出購股權可使承授人的利益與本公司及其股東的利益保持一致,為承授人提供個人持有公司股份的機會,激勵承授人與個人持有公司股份的機會,激勵承授人為公司未來的持續競爭力、經營業績和增長作出貢獻,強化他們對公司長期服務的承諾,並激勵承授人優化其表現和績效,上述皆符合購股權計劃的目的。

### C. 問責及核數

#### 財務匯報

董事確認編製真實公平反映本公司財政狀況之本公司賬目乃彼等之責任。本公司賜目乃彼等之責任。本公司調配合適及足夠的資源編製未經審核年度賬目及經審核年度賬目。高級管理層須向審核委員會及董事會呈報及剛釋對本公司財務表現及營運構成重大影響之財務匯報及事宜,發關電核委員會及董事會提出之查詢及關軍統審核委員會及董事會提出之查詢內核數年。



### C. ACCOUNTABILITY AND AUDIT (continued)

# Risk Management, Internal Control and Responsibility of the Board

The Board acknowledges its accountability to the risk management and internal control systems and its responsibility to review the effectiveness of the systems. The Board also clarifies that the system are purported to manage, but not eliminate, the risk of failure to fulfil business objectives, and can only provide reasonable but not absolute assurance against material misstatement or loss.

Management is responsible for setting an appropriate tone from the top, performing risk assessments, and owning the design, implementation and maintenance of internal control. Essential to such risk management and internal control systems are well defined policies and procedures that are properly documented and communicated to employees.

The Group has in place a system of internal controls, the key elements of which are as follows:

- formal policies and procedures are in place, including the documentation of key processes, procedures and rules relating to the delegation of authorities. These allow the monitoring of controls and restrict the unauthorised use of the Group's assets;
- experienced and suitably qualified staff take responsibility for important business functions. Annual appraisal procedures have been established to maintain standards of performance;
- monthly business and financial reports are prepared, providing relevant, timely, reliable and up-to-date financial and other information; budget variances are investigated as appropriate; and
- an internal audit function, which reports directly to the Audit Committee, is in place to determine whether the above procedures are properly carried out.

The Group has established an internal audit department to review the financial condition, operational condition, risk management, compliance control and internal control of the Group. For 2024, the Board has conducted a review on the effectiveness of the above internal control system of the Group including financial, operational and compliance controls and risk management and will conduct such review at least once a year, so as to ensure the Shareholders' investment and the Company's assets are properly safeguarded. The Board is satisfied that, based on the information supplied, coupled with its own observations and with the assistance of the Audit Committee, the present internal controls and risk management systems are satisfactory, effective and adequate for the nature and size of the Group's operations and business.

### C. 問責及核數(續)

#### 風險管理、內部監控及董事會責 任

董事會承認其須對風險管理及內部監控制度負責,並有責任檢討該制度之效益。董事會亦闡釋該制度旨在管理而非消除未能達成業務目標的風險,而且只能就不會有重大的失實陳述或損失作出合理而非絕對的保證。

管理層負責從頂層為監控定調、執行風 險評估、並設計、實施及維護內部監 控。對風險管理及內部監控制度不可或 缺的是明確妥善訂立書面政策和程序, 並向員工傳達。

本集團已設立內部監控制度,其主要要 點如下:

- 設立正式政策及程序,包括有關 授權之主要過程、程序及規則的 文件。上述措施令本集團得以監 控及防止未經授權而挪用本集團 資產;
- 由具備經驗及合適資格之員工擔任重要業務職責。本集團已設立每年評審程序,以維持表現水淮;
- 編製每月業務及財務報告,提供 相關、適時、可靠及最新財務及 其他資料,並於適當時調查預算 偏差;及
- 設立內部核數職能,直接向審核 委員會匯報,以確定上述程序已 適當地予以執行。



### C. ACCOUNTABILITY AND AUDIT (continued)

# Risk Management, Internal Control and Responsibility of the Board (continued)

In addition to the internal control system, the Board has established an internal audit team that reports directly to the Audit Committee. The internal audit team will independently audit various functions, operations and systems that exist in the Company according to their weight of significance to the Company as well as the priority list recommended by the Audit Committee. The internal audit team will prepare an internal audit report highlighting the deficiencies and weaknesses in existing audit functions, operations and systems for discussion by the Audit Committee and the Board, and based on these findings the Board will instruct senior management to take appropriate corrective and improvement actions.

#### **Audit Committee**

The Board has established the Audit Committee with specific written terms of reference setting out duties, responsibilities and authorities delegated to them by the Board. The major duties and responsibilities of the Audit Committee include the followings:

- review with the external auditor, the audit plan;
- review with the external auditor, their evaluation of the system of internal accounting controls;
- review the scope, results and effectiveness of the internal audit procedures;
- review the statement of financial position and statement of profit or loss of the Company and the consolidated statement of financial position and statement of profit or loss of the Group and submit them to the Board;
- nominate persons as auditor;
- review with the internal and external auditors their findings on their evaluation of the Company's system of internal controls for the purpose of assisting the Board in developing policies that would enhance the controls and operating systems of the Company; and
- review connected transactions and examine the adequacy of internal controls of the Group as part of the standard procedures.

### C. 問責及核數(續)

# 風險管理、內部監控及董事會責任(續)

除內部監控制度外,董事會已設立內部 核數組,直接向審核委員會匯報。內部 核數組將會按照本公司現存各項職能、 運作及制度之重要性,以及審核委員會 建議之優先次序,獨立審核該等職能、 運作及制度。內部核數組將會編製內 核數報告,指出現時審核職能、運作及 制度之漏洞及缺點,以供審核委員會及 董事會討論,而董事會將根據該等核數 結果指示高級管理層採取適當糾正及改 善措施。

#### 審核委員會

董事會已設立審核委員會,並已書面訂明其具體職權範圍,載列董事會委派予 其之職責及權力。審核委員會之主要職 責包括下列各項:

- 與外聘核數師審閱核數計劃;
- 與外聘核數師檢討彼等對內部會 計監控制度之評審;
- 檢討內部核數程序之範圍、成果 及成效;
- 審閱本公司之財務狀況表及損益 表以及本集團之綜合財務狀況表 及損益表,並呈交董事會;
- 提名核數師;
- 與內部及外聘核數師檢討彼等對本公司內部監控制度之評審結果,以協助董事會制訂有助提升本公司監控及運作制度之政策;
- 作為標準程序之一部分,審閱關 連交易及審查本集團內部監控是 否足夠。



### C. ACCOUNTABILITY AND AUDIT (continued)

#### Audit Committee (continued)

The Audit Committee assists the Board to fulfil its oversight role over the Group's risk management and internal control functions by reviewing and evaluating the effectiveness of our overall risk management and internal control systems at least annually.

The Group's risk management and internal control systems are embedded within our business processes so that its functions as an integral part of the overall operation of the Group. The systems comprises a comprehensive organisation structure with assignment of definite accountabilities and delegation of corresponding authorities to each post. Based on our organisation structure, a reporting system has been developed including reporting channels from division heads of business units to the Board.

The risk management and internal control systems and accounting system of the Group are aimed at identifying and evaluating the Group's risk and formulate risk mitigation strategies, and to provide reasonable assurance that assets are safeguarded against unauthorised use or disposition, transactions are executed in accordance with management's authorisation, and the accounting records are reliable for preparing financial information used within the business for publication, maintaining accountability for assets and liabilities and ensuring the business operations are in accordance with relevant legislation, regulations and internal guidelines.

The Group has a defined organisational structure with clear lines of responsibility and authority. Each department is accountable for its daily operations and is required to report to executive Directors on a regular basis. Policies and procedures are set for each department, which include establishing and maintaining effective policies to enhance risks identifications to which the Group is exposed and taking appropriate actions to manage such risks, establishing a structure with defined authorities and proper segregation of duties; monitoring the strategic plan and performance; designing an effective accounting and information system; controlling price sensitive information; and ensuring swift actions and timely communication with our stakeholders.

# Procedures and Controls over Handling and Dissemination of Inside Information

With respect to the procedures and internal controls for the handling and dissemination of inside information, the Group has internal policy and procedures which strictly prohibit unauthorised use of inside information and has communicated to all staff; the Board is aware of its obligations to announce any inside information in accordance with the Listing Rules and conducts the affairs with reference to the "Guidelines on Disclosure of Inside Information" issued by the Securities and Futures Commission in June 2012. In addition, only Directors and delegated officers can act as the Group's spokesperson and respond to external enquiries about the Group's affairs.

### C. 問責及核數(續)

#### 審核委員會(續)

審核委員會協助董事會履行其在本集團 風險管理及內部監控功能上的監管角 色,每年至少一次審閱及評估風險管理 及內部監控制度整體的效益。

本集團的風險管理及內部監控制度已納入業務流程中,成為本集團整體營運中不可分割的一部分。該制度包括一個全面的組織架構,當中每個崗位都委以明確責任,並授予相應權力。本集團根據組織架構建立了匯報制度,當中包括每個主要業務單位的主管向董事會匯報的渠道。

本集團設立風險管理及內部監控制度, 以及會計制度,用以確認及評估本集團 之風險,並制定減低風險之策略,以 合理確保資產不會在未經授權情況下 使用或出售,及各項交易均在管理層 權之情況下進行,以及會計賬目能夠可 靠地被用作編製業務中可供刊發之財務 資料、維持資產與負債之責任性及內 業務運作根據相關之法規、條例及內 指引開展。

本集團設有權責分明之組織架構。每個 部門對其日常運作負責,並需定期向執 行董事匯報。每個部門已設有既定效有 及程序,其中包括建立及維持有效 策以確保本集團之風險得以妥善驗 並採取合適之行動以管理該等風險; 並輕責分明、職責恰當劃分之架構; 室策略計劃及表現,設計一個有效必 計及資訊系統;控制影響股價之執感 料;及確保本集團利益相關者維持快捷 及時之通訊。

#### 處理及傳播內幕消息之程序及監控

有關處理及傳播內幕消息之程序及內部 監控,本集團設有嚴格禁止未經授權 用內幕消息之內部政策及程序,並是 會全體員工:董事會意識到其應根據 市規則公佈任何內幕消息,並參照經 及期貨事務監察委員會於二零一二年 內務佈之「內幕消息披露指引」進行 之責任。此外,僅董事及獲任命之應有 關本集團業務之外界查詢。



### C. ACCOUNTABILITY AND AUDIT (continued)

#### Audit Committee (continued)

The duties of the Audit Committee include reviewing the scope and results of the audit and its cost effectiveness and the independence and objectivity of the Company's auditor, Deloitte Touche Tohmatsu. The Audit Committee will review the independence of the Company's auditor, the resources and adequacy of the internal audit function, at least once a year. Where the auditor also supplies non-audit services to the Company, the Audit Committee will keep the nature and extent of such services under review, seeking to balance between the maintenance of objectivity and value for money. During the year under review, the fees paid/payable to the Company's auditor in respect of audit and non-audit services provided by the Company's auditor to the Group were as follows:

### C. 問責及核數(續)

#### 審核委員會(續)

審核委員會之職責包括檢討核數之範疇、結果以及成本效益,以及本公司可核數師德勤●關黃陳方會計師行之獨立性及客觀性。審核委員會每年至少一次檢討本公司核數師之獨立性、內部核數師向本公司提供非核數服務,審核委所制定,務求在保持客觀性及成本公司核數師有本公司核數時之數及非核數服務而已付/應付本公司核數師之費用如下:

Amount (HK\$) 金額(港元)

#### **Nature of services**

Audit services
Non-audit services

(i) Tax services

(ii) Other services comprising compliance review, internal control review and ESG report

服務性質

核數服務 非核數服務

i) 税務服務

(ii) 其他服務包括合規審查、內部控制審查和 環境、社會及管治報告

2,945,000

450,000 335,000

The Audit Committee has undertaken a review of all the non-audit services provided by the Company's auditor and concluded that in its opinion such services did not affect the independence of the auditor. The Board has appointed an accountant to be responsible for the accounting and financial matters of the Group and the Audit Committee has free access to the accountant and senior management of the Group and to any financial and relevant information which enables them to discharge their audit committee function effectively and efficiently. Besides internal assistance being available, the Audit Committee may request for assistance and advice from external auditors as and when it considers necessary at the expenses of the Company. The Audit Committee shall meet with external auditor without the presence of executive Directors to discuss the Group's financial reporting and any major and financial matters arising during the year under review at least once a year.



## C. ACCOUNTABILITY AND AUDIT (continued) C. 問責及核數(續)

#### Audit Committee (continued)

In addition, the Audit Committee is authorised:

- to investigate any matter within its written terms of reference;
- to have full access to and co-operation by the management;
- to have full discretion to invite any Director or executive officer to attend its meetings; and
- to have reasonable resources to enable it to discharge its functions properly.

The Board will ensure that the members of the Audit Committee are appropriately qualified to discharge their responsibilities and at least one member has accounting and related financial management expertise or experience. The Audit Committee comprises four independent non-executive Directors and one non-executive Director, namely Mr. Kung, Peter (Chairman), Mr. Ip Shu Kwan, Stephen, Mr. Zhang Lu Fu, Mr. Ho Kwok Ming and Mr. Lo Ka Leong.

During the year under review, the Audit Committee had performed the following works:

- review of the scope of audit work;
- review and discussion of the annual financial results and report in respect of the year ended 31 December 2023 and interim financial results and report for the six months ended 30 June 2024 and discussion with the management of the accounting principles and practices adopted by the Group;
- discussion and recommendation of the re-appointment of the external auditors: and
- review of the internal control, financial reporting and risk management systems of the Group.

During the year under review, the Audit Committee had convened four meetings.

#### 審核委員會(續)

此外,審核委員會獲授權:

- 在其書面訂明職權範圍內調查任 何事宜;
- 與管理層全面接觸及獲其衷誠合 作;
- 全權酌情激請任何董事或行政人 員出席其會議;及
- 獲得合理資源讓其能夠適當地履 行職責。

董事會將確保審核委員會成員具備合適 資格履行職務,及至少一名成員具備會 計及相關財務管理專業知識或經驗。審 核委員會由四名獨立非執行董事及一名 非執行董事:龔永德先生(主席)、葉澍 堃先生、張魯夫先生、何國鳴先生及羅 家亮先生組成。

於回顧年度,審核委員會進行了以下工 作:

- 審閱審核工作範圍;
- 審閱及討論截至二零二三年十二 月三十一日止年度之全年財務業 績及報告及截至二零二四年六月 三十日止六個月之中期財務業績 及報告,與管理層討論本集團所 採納之會計原則及常規;
- 討論及推薦續聘外聘核數師;及
- 審閱本集團內部控制、財務報告 及風險管理制度。

於回顧年度內,審核委員會召開四次會 議。



#### D. DELEGATION BY THE BOARD

#### Management function

The Company's articles of association set out matters which are specifically reserved to the Board for its decision. Executive Directors normally meet on an informal basis every month and participate in senior management meetings on a regular basis to keep abreast of the latest operations and performance of the Group and to monitor and ensure the management carry out the directions and strategies set by the Board correctly and appropriately. Clear instructions are given to the management as to the matters which should bring to the attention and be determined by the Board on behalf of the Company.

#### **Board committees**

The Board has set up three Board committees, namely Audit Committee, Nomination Committee and Remuneration Committee, each chaired by a different independent non-executive Director, to assist the Board in discharging functions specific to each committee. Each Board committee has its own written terms of reference setting out the principles, procedures and arrangements which are substantially the same as those for the Board.

The Nomination Committee comprises four members who are independent non-executive Directors, namely Mr. Ho Kwok Ming (Chairman), Mr. Kung, Peter, Mr. Ip Shu Kwan, Stephen and Mr. Zhang Lu Fu. According to the written terms of reference of the Nomination Committee, the major responsibilities of the Nomination Committee include:

- regularly review the structure, size and composition of the Board and make recommendations to the Board with regard to any adjustments that are deemed necessary;
- review whether or not an independent non-executive Director is independent for the purpose of the Listing Rules on an annual basis:
- identify and nominate for the approval of the Board, candidates to fill board vacancies as and when they arise; and
- re-nominate a Director as an independent non-executive Director, if applicable, having regard to his contribution and performance.

### D. 董事會權力的轉授

#### 管理功能

本公司之組織章程細則載列指明須由董事會決定之事項。執行董事一般每一個月舉行非正式會議,並定期參與高級管理層之會議,以便掌握本集團近期之營運及表現,且監察及確保管理層正確及恰當地執行董事會制訂之指示及策略。管理層已獲清晰指示,得知須提呈董事會垂注並由董事會代表本公司作出決定之事宜。

#### 董事委員會

董事會已設立三個委員會,分別為審核委員會、提名委員會及薪酬委員會,分別由不同獨立非執行董事出任主席,以協助董事會履行各委員會獲委派之特定職能。各董事委員會均書面訂明其特定的職權範圍,所載列之原則、程序及安排均與董事會之原則、程序及安排大致相同。

提名委員會由四名獨立非執行董事:何國鳴先生(主席)、龔永德先生、葉澍堃 先生及張魯夫先生組成。根據提名委員 會書面訂明的職權範圍,提名委員會之 主要職責包括:

- 定期就董事會之架構、人數及組成作出檢討,並就任何認為需作出的調整向董事會提供推薦建議;
- 就上市規則而言,每年檢討獨立 非執行董事是否屬獨立人士;
- 在董事會出現空缺時物色及提名 人選,以供董事會批准,藉以填 補董事會空缺;及
- 考慮董事的貢獻及表現,再次委任董事為獨立非執行董事(如適用)。



### D. DELEGATION BY THE BOARD (continued)

#### Board committees (continued)

During the year under review and up to the date of the report, the Nomination Committee had convened two meetings during which, among other things, considered which Directors should retire by rotation pursuant to the Company's articles of association and the Code. The Nomination Committee had resolved that Mr. Lam Ka Po. Mr. Cheung Ka Ho and Mr. Zhou Pei Feng, being executive Directors, and Mr. Ho Kwok Ming, being independent non-executive Director, shall be subject to retirement by rotation at the forthcoming annual general meeting of the Company. All the above-named Directors were nominated by the Nomination Committee to stand for reelection at the forthcoming annual general meeting of the Company. During the meeting of the Nomination Committee, it had considered the policy for the nomination of Directors during the year ended 31 December 2024, including the nomination procedures, and the process and criteria adopted by the Nomination Committee to select and recommend candidates for directorship. It had also reviewed the structure, size and composition of the Board to ensure that the Board has a balance of expertise, skills and experience appropriate to the requirements of the business of the Company.

The Board has adopted a board diversity policy in accordance with the Code. The policy aims to achieve diversity on the members of the Board. In designing the Board's composition, a number of aspects would be considered, including but not limited to gender, age, cultural and educational background, ethnicity, professional experience, skills, knowledge and length of service.

As at the date of this report, the Board comprises eleven male Directors and one female Director. The Board considers that the composition of the Board complies with the diversity requirements under Rule 13.92 of the Listing Rules. To ensure gender diversity of the Board in a long run, the Group will seek to identify and select several female individuals with a diverse range of skills, experience and knowledge in the field of the Group's business from time to time, and maintain a list of such female individuals who possess qualities to become the Board members in order to develop a pipeline of potential successors to the Board to promote gender diversity of the Board.

The workforce of the Group (including its senior management) comprised approximately 66% male employees and 34% female employees as at 31 December 2024. Due to the nature of work in the industries which the Group conducts its business, the Group mainly considers factors such as the candidates' ability and experience, rather than their gender, in recruiting employees. The Company remains steadfast in its commitment to fostering workplace diversity. This commitment is reflected in our ongoing recruitment strategies, which are designed to attract a broad spectrum of candidates. By prioritizing diversity in our hiring practices, we aim to build a team that brings a wide range of perspectives, experiences, and skills to our organization.

### D. 董事會權力的轉授(續)

#### 董事委員會(續)

於回顧年度及百至本報告日期止,提名 委員會已召開兩次會議,會上審議(其 中包括)應按本公司組織章程細則及守 則輪席退任之董事。提名委員會議決通 過執行董事林家寶先生、張家豪先生及 周培峰先生以及獨立非執行董事何國鳴 先生須於本公司應屆股東週年大會輪席 退任。上述全部董事均獲提名委員會提 名於本公司應屆股東週年大會膺選連 任。於提名委員會會議上,其已考慮截 至二零二四年十二月三十一日止年度的 董事之提名政策(包括提名程序),以及 提名委員會就挑選及推薦董事職位人選 所採納的過程及準則。其亦已就董事會 之架構、人數及組成作出檢討,確保董 事會在嫡合本公司業務所需之專業知 識、技能及經驗上達致平衡。

董事會已根據守則採納董事會多元化政 策。該政策旨在達致董事會成員多元化 之目的。於設定董事會的組成時將考慮 多項因素,包括(但不限於)性別、年 齡、文化及教育背景、種族、專業經 驗、技術、知識及服務年期。

於本報告日期,董事會由十一名男性董事及一名女性董事組成。董事會認為重事會的構成符合上市規則第13.92條項下的多元化規定。為確保董事會的長遠性別多元化,本集團將不時物色及甄選若干在本集團業務領域擁有不同技能、經驗及知識的女性人士,並保留一份具備資格成為董事會成員的女性人士名單,以形成董事會潛在繼任者儲備池,促進董事會的性別多元化。

於二零二四年十二月三十一日,本集團的員工(包括其高級管理層)由約66%男性僱員及34%女性僱員組成。由於本集團經營業務所在行業的工作性質,的工作性質,的工作性質,的不能與一個人。與經濟學,一個人。與經濟學,一個人。與過程,一個人。與過程,一個人。與過程,一個人。與過程,一個人。與過程,一個人。與過程,一個人。與過程,一個人。與過程,一個人。與過程,一個人。與過程,一個人。與一個人。與一個人。與一個人。與一個人。與一個人。與一個人。與一個人,我們的組織帶來多樣的觀點,經驗及技能的團隊。



# E. COMMUNICATION WITH SHARFHOLDERS

The Board endeavours to maintain an on-going dialogue with Shareholders. All Directors are encouraged to attend the general meetings to have personal communication with Shareholders. In annual general meeting, Chairman of the Board and the chairman of each committee are required to attend and answer questions from Shareholders in respect of the matters that they are responsible and accountable for. The external auditor is also required to be present to assist the Directors in addressing any relevant queries by Shareholders. The Company has also set up a public relations website which enables the Shareholders and public to post their questions, comments and opinions in relation to the Group to the Board

The Company's annual general meeting ("AGM") and extraordinary general meeting ("EGM") provide good opportunities for Shareholders to air their views and ask Directors and management questions regarding the Company. All Shareholders receive the annual report, circulars and notices of AGM and EGM and other corporate communications in a form chosen by each Shareholder. The notices are also published on the Company's website at www.kblaminates.com. Separate resolutions are required at general meetings on each distinct issue. A Shareholder is permitted to appoint any number of proxies to attend and vote in his stead.

The Board has also established a written shareholders' communication policy setting out the multiple channels for communications with its shareholders, and for soliciting and understanding the views of the shareholders and stakeholders of the Company, as disclosed in this section. The Board has conducted a review of the implementation and effectiveness of the shareholders' communication policy during the year ended 31 December 2024. To promote effective communication, the Company maintains a website at www.kblaminates.com, where up-to-date information and updates on the Company's business operations and developments, financial information, corporate governance practices and other information are available for public access. Investors may write directly to the Company or via email to enquiry@kingboard.com for any inquiries. Having considered the multiple channels of communication in place, it is satisfied that the Shareholders' communication policy has been properly implemented during the year ended 31 December 2024 and is effective.

### E. 與股東的溝通

董事會致力與股東保持持續對話。本集團鼓勵全體董事出席股東大會並親身會股東進行溝通。董事會主席及各委員會主席均須出席股東週年大會,並問題大事就被等負責之事宜所作出之提問。外聘核數師亦須出席股東週年大會以協司市股東任何有關提問。本公司司,但設立公共關係網站,供股東及公眾向董事會發表有關本集團之問題、評論及意見。

藉本公司股東週年大會(「股東週年大會」)及股東特別大會(「股東特別大會」),股東可表達彼等對本公司之意見及向董事及管理層提問。本公司全體股東均按其所選擇的方式收到年報、通函、股東週年大會及股東特別大會通告以及其他公司通訊。通告亦會於本公司領就各項不同事項於股東大會上個別提呈決議案。股東可委派任何數目之代表出席大會及代其投票。



#### F. SHAREHOLDERS' RIGHTS

To safeguard Shareholders' interests and rights, separate resolutions are proposed at Shareholders' meetings on each substantial issue, including the election of individual Directors, for Shareholders' consideration and voting. Besides, pursuant to the Company's articles of association, Shareholder(s) holding not less than one-tenth of the paid-up capital of the Company carrying the right of voting at general meetings may request the Company to convene an EGM by sending a written requisition to the Board or the Company Secretary. The objects of the meeting must be stated in the written requisition.

Shareholders may send written enquiries and put forward proposals to the Board. Contact details are as follows:

Address: 23/F, Delta House

3 On Yiu Street

Shek Mun, Shatin, N.T.

Hong Kong

Fax: (852) 26910445/26915245 Email: enquiry@Kingboard.com

For the avoidance of doubt, Shareholders must deposit and send the original duly signed written requisition, notice or statement, or enquiry (as the case may be) to the above address and provide their full name, contact details and identification in order to give effect thereto. Shareholders' information may be disclosed as required by law.

On 27 May 2024, a special resolution was passed at the annual general meeting of the Company to amend the existing amended and restated memorandum and articles of association of the Company and to adopt the amended and restated memorandum and articles of association of the Company in order to (i) bring the existing amended and restated memorandum and articles of association of the Company up to date and in line with the revised requirements under the Listing Rules and the applicable laws of Cayman Islands; and (ii) incorporate certain consequential amendments.

An up-to-date version of the articles of association is available on the Company's website and the Stock Exchange's website. Shareholders may refer to the Company's articles of association for further details of their rights.

All resolutions put forward at Shareholders' meetings will be voted by poll pursuant to the Listing Rules and the poll voting results will be posted on the websites of the Stock Exchange (www.hkexnews.hk) and the Company (www.kblaminates.com) immediately after the relevant general meetings.

### F. 股東權利

為了保障股東權益及權利,股東大會上會就各重大事項(包括選舉個別董事)提呈獨立決議案,供股東考慮及投票。此外,根據本公司組織章程細則,持有不少於十分之一本公司附有股東大會投票權的繳足股本的股東可要求本公司召開股東特別大會,方法為向董事會或公司秘書發出書面要求。召開會議的目的必須載於書面要求內。

股東可向本公司寄發書面查詢及向董事 會提呈建議。聯絡詳情如下:

地址: 香港

新界沙田石門 安耀街3號 匯達大廈23樓

傳真: (852) 26910445/26915245 電子郵件: enquiry@Kingboard.com

為免生疑問,股東須將妥為簽署的書面 要求、通知或聲明或查詢(視情況而定) 的正本存放於及寄發至上述地址,並提 供彼等的全名、聯絡詳情及身份,以使 其生效。股東資料可能根據法律規定而 予以披露。

於二零二四年五月二十七日,本公司股東週年大會通過一項特別決議案修訂本公司現有經修訂及重述組織章程大綱及細則及採納本公司經修訂及重述組織章程大綱及細則,以(i)更新本公司現有經修訂及重述組織章程大綱及細則,並使其符合上市規則的經修訂規定及開曼群島適用法律:及(ii)納入若干相應修訂。

組織章程細則的最新版本可在本公司網站及聯交所網站查閱。股東亦可參考組織章程細則以取得有關其權利的詳情。

根據上市規則,所有在股東大會提呈的決議案均將以按股數投票方式表決,且投票表決結果將緊隨有關股東大會召開後於聯交所網站(www.hkexnews.hk)及本公司網站(www.kblaminates.com)登載。



# Deloitte.

# 德勤

# TO THE SHAREHOLDERS OF KINGBOARD LAMINATES HOLDINGS LIMITED

(incorporated in the Cayman Islands with limited liability)

#### **OPINION**

We have audited the consolidated financial statements of Kingboard Laminates Holdings Limited (the "Company") and its subsidiaries (collectively referred to as "the Group") set out on pages 69 to 197, which comprise the consolidated statement of financial position as at 31 December 2024, and the consolidated statement of profit or loss and the consolidated statement of profit or loss and other comprehensive income, consolidated statement of changes in equity and consolidated statement of cash flows for the year then ended, and notes to the consolidated financial statements, including material accounting policy information and other explanatory information.

In our opinion, the consolidated financial statements give a true and fair view of the consolidated financial position of the Group as at 31 December 2024, and of its consolidated financial performance and its consolidated cash flows for the year then ended in accordance with Hong Kong Financial Reporting Standards ("HKFRSs") issued by the Hong Kong Institute of Certified Public Accountants ("HKICPA") and have been properly prepared in compliance with the disclosure requirements of the Hong Kong Companies Ordinance.

#### **BASIS FOR OPINION**

We conducted our audit in accordance with Hong Kong Standards on Auditing ("HKSAs") issued by the HKICPA. Our responsibilities under those standards are further described in the Auditor's Responsibilities for the Audit of the Consolidated Financial Statements section of our report. We are independent of the Group in accordance with the HKICPA's Code of Ethics for Professional Accountants ("the Code"), and we have fulfilled our other ethical responsibilities in accordance with the Code. We believe that the audit evidence we have obtained is sufficient and appropriate to provide a basis for our opinion.

#### 致建滔積層板控股有限公司股東

(於開曼群島註冊成立的有限公司)

#### 意見

本核數師(以下簡稱「我們」)已審計列載於第69至197頁的建滔積層板控股有限公司(以下簡稱「貴公司」)及其附屬公司(統稱「貴集團」)的綜合財務報表,此財務報表包括於二零二四年十二月三十一日的綜合財務狀況表與截至該日止年度的綜合損益表及綜合損益及其他全面收益表、綜合權益變動表和綜合現金流量表,以及綜合財務報表附註,包括重大會計政策資料及其他説明資料。

我們認為,該等綜合財務報表已根據香港會計師公會(「香港會計師公會」)頒佈的《香港財務申報準則」(「香港財務申報準則」)真實而中肯地反映了 貴集團於二零二四年十二月三十一日的綜合財務狀況及截至該日止年度的綜合財務表現及綜合現金流量,並已遵照香港《公司條例》的披露要求妥為擬備。

### 意見的基礎

我們已根據香港會計師公會頒佈的《香港審計準則》進行審計。我們在該等準則下承擔的責任已在本報告「核數師就審計綜合財務報表承擔的責任」部分中作進一步闡述。根據香港會計師公會頒佈的《專業會計師道德守則》(以下簡稱「守則」),我們獨立於 貴集團,並已履行守則中的其他專業道德責任。我們相信,我們所獲得的審計憑證能充足及適當地為我們的審計意見提供基礎。



### **KEY AUDIT MATTERS**

Key audit matters are those matters that, in our professional judgement, were of most significance in our audit of the consolidated financial statements of the current period. These matters were addressed in the context of our audit of the consolidated financial statements as a whole, and in forming our opinion thereon, and we do not provide a separate opinion on these matters.

# Key audit matter 關鍵審計事項

#### Valuation of investment properties 投資物業估值

We identified the valuation of investment properties as a key audit matter due to the inherent level of subjective judgements and estimation uncertainty involved required in determining the fair values.

The Group's investment property portfolio comprises commercial, residential and industrial properties located in Hong Kong, the People's Republic of the China ("PRC") and the United Kingdom, which was stated at fair value of HK\$1,229 million as at 31 December 2024 with HK\$23 million loss on fair value change recognised in the consolidated statement of profit or loss for the year then ended.

The Group's investment properties are stated at fair value based on valuations performed by an independent qualified valuer (the "Valuer"). The valuation committee of the Group work closely with the Valuer to determine the appropriate valuation methodologies and inputs for fair value measurements. The valuation was determined based on direct comparison by reference to market transactions of similar properties taking into consideration of timing of reference transactions and property-specific adjustment factors. Details of the valuation techniques and key inputs used in the valuations are disclosed in Notes 4 and 14 to the consolidated financial statements.

我們將評估投資物業識別為關鍵審計事項,此乃由於釐定公平 值所需的所涉及內在主觀判斷及估計不確定性。

於二零二四年十二月三十一日, 貴集團投資物業組合包括位於香港、中華人民共和國(「中國」)及英國的商業、住宅及工業物業,按公平值1,229百萬港元列賬,於截至該日止年度的綜合損益表中確認公平值變動虧損23百萬港元。

貴集團的投資物業基於獨立合資格估值師(「估值師」)進行的估值以公平值列賬。 貴集團的估值委員會與估值師緊密合作,共同就公平值計量釐定適當的估值方法及輸入數據。估值乃按直接比較法參考類似物業之市場交易並考慮參考交易的時間及物業特定的調整因素後釐定。估值所用估值技術及主要輸入數據的詳情載於綜合財務報表附註4及14披露。

### 關鍵審計事項

關鍵審計事項是根據我們的專業判斷,認為對本期綜合財務報表的審計最為重要的事項。這 些事項是在我們審計整體綜合財務報表及出具 意見時進行處理的。我們不會對這些事項提供 單獨的意見。

# How our audit addressed the key audit matter 我們的審計如何對關鍵審計事項進行處理

Our procedures in relation to the management's valuation of investment properties included:

- Understanding management's process over the valuation of investment properties, including the involvement of the Valuer;
- Evaluating the competence, capability, and objectivity of the Valuer:
- Understanding the valuation methodologies and key inputs applied on selected investment properties by holding discussion with the management and the Valuer:
- Evaluating the appropriateness of the Valuer's valuation methodologies;
- Evaluating the reasonableness of the valuation methodologies and key inputs of selected investment properties underpinning the valuation, based on available market data; and
- Involving our internal valuation specialists, on a sample basis, to assist us in assessing the reasonableness of the valuation methodologies and key inputs of selected investment properties underpinning the valuation.

我們對於管理層評估投資物業的審計程序包括:

- 了解管理層對投資物業進行估值的流程,包括估值師的參與:
- 評估估值師的資格、能力及客觀程度;
- 透過與管理層及估值師開展討論,了解所選投資物業 應用的估值方法及主要輸入數據;
- 評估估值師估值方法的適當性;
- 根據可獲取的市場資料,評估所選投資物業的估值方法及支撐估值的主要輸入數據的合理性;及
- 按抽樣基準讓我們的內部估值專家協助我們評估所選 投資物業的估值方法及支撐估值的主要輸入數據的合 理性。



#### OTHER INFORMATION

The directors of the Company are responsible for the other information. The other information comprises the information included in the annual report, but does not include the consolidated financial statements and our auditor's report thereon.

Our opinion on the consolidated financial statements does not cover the other information and we do not express any form of assurance conclusion thereon

In connection with our audit of the consolidated financial statements, our responsibility is to read the other information and, in doing so, consider whether the other information is materially inconsistent with the consolidated financial statements or our knowledge obtained in the audit or otherwise appears to be materially misstated. If, based on the work we have performed, we conclude that there is a material misstatement of this other information, we are required to report that fact. We have nothing to report in this regard.

# RESPONSIBILITIES OF DIRECTORS AND THOSE CHARGED WITH GOVERNANCE FOR THE CONSOLIDATED FINANCIAL STATEMENTS

The directors of the Company are responsible for the preparation of the consolidated financial statements that give a true and fair view in accordance with HKFRSs issued by the HKICPA and the disclosure requirements of the Hong Kong Companies Ordinance, and for such internal control as the directors determine is necessary to enable the preparation of consolidated financial statements that are free from material misstatement, whether due to fraud or error.

In preparing the consolidated financial statements, the directors are responsible for assessing the Group's ability to continue as a going concern, disclosing, as applicable, matters related to going concern and using the going concern basis of accounting unless the directors either intend to liquidate the Group or to cease operations, or have no realistic alternative but to do so.

Those charged with governance are responsible for overseeing the Group's financial reporting process.

### 其他資料

貴公司董事需對其他資料負責。其他資料包括 刊載於年報內的資料,但不包括綜合財務報表 及我們的核數師報告。

我們對綜合財務報表的意見並不涵蓋其他資料,我們亦不對該等其他資料發表任何形式的 鑒證結論。

就我們對綜合財務報表的審核,我們的責任是 閱讀其他資料,在此過程中,考慮其他資料是 否與綜合財務報表或我們在審核過程中所瞭解 的情況存在重大抵觸或者似乎存在重大錯誤陳 述的情況。基於我們已執行的工作,如果我們 認為其他資料存在重大錯誤陳述,我們需要報 告該事實。在這方面,我們沒有任何報告。

## 董事及治理層就綜合財務報 表須承擔的責任

貴公司董事須負責根據香港會計師公會頒佈的 香港財務申報準則及香港公司條例的披露要求 擬備真實而中肯的綜合財務報表,並對其認為 為使綜合財務報表的擬備不存在由於欺詐或錯 誤而導致的重大錯誤陳述所需的內部控制負責。

在擬備綜合財務報表時,董事負責評估 貴集團持續經營的能力,並在適當情況下披露與持續經營有關的事項,以及使用持續經營為會計基礎,除非董事有意將 貴集團清盤或停止經營,或別無其他實際的替代方案。

治理層須負責監督 貴集團的財務報告過程。



# AUDITOR'S RESPONSIBILITIES FOR THE AUDIT OF THE CONSOLIDATED FINANCIAL STATEMENTS

Our objectives are to obtain reasonable assurance about whether the consolidated financial statements as a whole are free from material misstatement, whether due to fraud or error, and to issue an auditor's report that includes our opinion solely to you, as a body, in accordance with our agreed terms of engagement, and for no other purpose. We do not assume responsibility towards or accept liability to any other person for the contents of this report. Reasonable assurance is a high level of assurance, but is not a guarantee that an audit conducted in accordance with HKSAs will always detect a material misstatement when it exists. Misstatements can arise from fraud or error and are considered material if, individually or in the aggregate, they could reasonably be expected to influence the economic decisions of users taken on the basis of these consolidated financial statements.

As part of an audit in accordance with HKSAs, we exercise professional judgement and maintain professional skepticism throughout the audit. We also:

- Identify and assess the risks of material misstatement of the consolidated financial statements, whether due to fraud or error, design and perform audit procedures responsive to those risks, and obtain audit evidence that is sufficient and appropriate to provide a basis for our opinion. The risk of not detecting a material misstatement resulting from fraud is higher than for one resulting from error, as fraud may involve collusion, forgery, intentional omissions, misrepresentations, or the override of internal control.
- Obtain an understanding of internal control relevant to the audit in order to design audit procedures that are appropriate in the circumstances, but not for the purpose of expressing an opinion on the effectiveness of the Group's internal control.
- Evaluate the appropriateness of accounting policies used and the reasonableness of accounting estimates and related disclosures made by the directors.

## 核數師就審核綜合財務報表 承擔的責任

我們的目標,是對綜合財務報表整體是否不存在由於欺詐或錯誤而導致的重大錯誤陳述取得合理保證,並按照我們商定的業務約定條款僅向全體股東出具包括我們意見的核數師報告。除此以外,我們的報告不可用作其他用途。們並不就本報告之內容對任何其他人士承擔任何責任或接受任何義務。合理保證是高水準的保證,但不能保證按照《香港審核準則》進行的審核,在某一重大錯誤陳述可在時總能發理稅稅,在某一重大錯誤陳述可在時總能發理現的的。錯誤陳述可以由欺詐或錯誤引起,如果合理預期它們單獨或匯總起來可能影響綜合財務報表,使用者依賴綜合財務報表所作出的經濟決定,則有關的錯誤陳述可被視作重大。

在根據《香港審核準則》進行審核的過程中,我 們運用了專業判斷,保持了專業懷疑態度。我 們亦:

- 識別和評估由於欺詐或錯誤而導致綜合 財務報表存在重大錯誤陳述的風險,設 計及執行審核程序以應對這些風險,以 及獲取充足和適當的審核憑證,作為我 們意見的基礎。由於欺詐可能涉及串 謀、偽造、蓄意遺漏、虛假陳述,或凌 駕於內部控制之上,因此未能發現因欺 詐而導致的重大錯誤陳述的風險高於未 能發現因錯誤而導致的重大錯誤陳述的 風險。
- 瞭解與審核相關的內部控制,以設計適當的審核程序,但目的並非對 貴集團內部控制的有效性發表意見。
- 評價董事所採用會計政策的恰當性及作 出會計估計和相關披露的合理性。



# AUDITOR'S RESPONSIBILITIES FOR THE AUDIT OF THE CONSOLIDATED FINANCIAL STATEMENTS (continued)

- Conclude on the appropriateness of the directors' use of the going concern basis of accounting and, based on the audit evidence obtained, whether a material uncertainty exists related to events or conditions that may cast significant doubt on the Group's ability to continue as a going concern. If we conclude that a material uncertainty exists, we are required to draw attention in our auditor's report to the related disclosures in the consolidated financial statements or, if such disclosures are inadequate, to modify our opinion. Our conclusions are based on the audit evidence obtained up to the date of our auditor's report. However, future events or conditions may cause the Group to cease to continue as a going concern.
- Evaluate the overall presentation, structure and content of the consolidated financial statements, including the disclosures, and whether the consolidated financial statements represent the underlying transactions and events in a manner that achieves fair presentation.
- Plan and perform the group audit to obtain sufficient appropriate audit
  evidence regarding the financial information of the entities or business
  activities within the Group as a basis for forming an opinion on the
  Group financial statements. We are responsible for the direction,
  supervision and review of the audit work performed for purposes of
  the group audit. We remain solely responsible for our audit opinion.

We communicate with those charged with governance regarding, among other matters, the planned scope and timing of the audit and significant audit findings, including any significant deficiencies in internal control that we identify during our audit.

We also provide those charged with governance with a statement that we have complied with relevant ethical requirements regarding independence, and to communicate with them all relationships and other matters that may reasonably be thought to bear on our independence, and where applicable, actions taken to eliminate threats or safeguards applied.

# 核數師就審核綜合財務報表 承擔的責任(續)

- 就董事使用持續經營會計基準的恰當性得出結論,並根據所獲取的審核憑證,確定是否存在與事項或情況有關的重大不確定性,從而可能導致對 貴集團的持續經營能力產生重大疑慮。如果我們認為存在重大不確定性,則有必要在核數師報告中提請使用者注意綜合財務露表中的相關披露。假若有關的披露不足,則我們應當發表非無保留意見。我們的結論是基於核數師報告日止所取得的審核憑證。然而,未來事項或情況可能導致 貴集團不能持續經營。
- 評價綜合財務報表的整體列報方式、結構和內容,包括披露,以及綜合財務報表是否中肯反映交易和事項。
- 規劃和執行集團審計,就 貴集團內實體或業務活動的財務資訊獲取充足、適當的審核憑證,以對 貴集團綜合財務報表發表意見。我們負責指導、監督和覆核就集團審計目的而執行的審計工作。我們為審核意見承擔全部責任。

除其他事項外,我們與治理層溝通了計劃的審 核範圍、時間安排、重大審核發現等,包括我 們在審核中識別出內部控制的任何重大缺陷。

我們還向治理層提交聲明,說明我們已符合有關獨立性的相關專業道德要求,並與他們溝通有可能合理地被認為會影響我們獨立性的所有關係和其他事項,以及在適用的情況下,相關的防範措施。



# AUDITOR'S RESPONSIBILITIES FOR THE AUDIT OF THE CONSOLIDATED FINANCIAL STATEMENTS (continued)

From the matters communicated with those charged with governance, we determine those matters that were of most significance in the audit of the consolidated financial statements of the current period and are therefore the key audit matters. We describe these matters in our auditor's report unless law or regulation precludes public disclosure about the matter or when, in extremely rare circumstances, we determine that a matter should not be communicated in our report because the adverse consequences of doing so would reasonably be expected to outweigh the public interest benefits of such communication.

The engagement partner on the audit resulting in the independent auditor's report is Kwok Lai Sheung.

## 核數師就審核綜合財務報表 承擔的責任(續)

從與治理層溝通的事項中,我們確定哪些事項 對本期綜合財務報表的審核最為重要,因而構 成關鍵審核事項。我們在核數師報告中描述這 些事項,除非法律法規不允許公開披露這些事 項,或在極端罕見的情況下,如果合理預期在 我們報告中溝通某事項造成的負面後果超過產 生的公眾利益,我們決定不應在報告中溝通該 事項。

出具本獨立核數師報告的審核專案合夥人是郭 麗霜。

**Deloitte Touche Tohmatsu** 

Certified Public Accountants Hong Kong 24 March 2025 德勤 • 關黃陳方會計師行 執業會計師 香港 二零二五年三月二十四日



# CONSOLIDATED STATEMENT OF PROFIT OR LOSS 綜合損益表

For the year ended 31 December 2024 截至二零二四年十二月三十一日止年度

			2024	2023
			二零二四年	二零二三年
		Notes		
		Notes	HK\$'000	HK\$'000
		附註	千港元	千港元
Revenue	營業額	5	18,541,025	16,750,248
Cost of sales	銷售成本		(15,262,584)	(14,073,125)
	21 11/1/		(,,,	(* *,** *, * = *)
Gross profit	毛利		3,278,441	2,677,123
Other income, gains and losses	其他收入、收益及虧損	7	89,523	100,420
Distribution expenses	分銷支出	•	(435,414)	(426,155)
Administrative expenses	行政支出		(756,855)	(791,848)
Loss on fair value changes of	按公平值計入損益之權益工具之		(100,000)	(101,040)
· ·				
equity instruments at fair value	公平值變動虧損		(70,000)	(CO OF 4)
through profit or loss			(79,282)	(69,854)
Gain on disposal of debt instruments	出售按公平值計入其他全面收益之			
at fair value through other	債務工具之收益			
comprehensive income			-	12,071
Loss on fair value changes of	投資物業公平值變動之虧損			
investment properties			(22,940)	(34,867)
Impairment losses under expected	預期信貸虧損模式項下按公平值計入			
credit loss model on debt	其他全面收益之債務工具之			
instruments at fair value through	減值虧損			
other comprehensive income			(82,934)	(270)
Finance costs	融資成本	8	(255,172)	(273,694)
Profit before taxation	除税前溢利		1,735,367	1,192,926
Income tax expense	所得税開支	9	(405,238)	(284,282)
Profit for the year	本年度溢利	10	1,330,129	908,644
Profit for the year attributable to:	以下人士應佔本年度溢利:			
Owners of the Company	本公司持有人		1,326,096	907,402
Non-controlling interests	非控股權益		4,033	1,242
	71 J.E.D.C.   E. III.		.,	-,
			1,330,129	908,644
Earnings per share	每股盈利	13		
- Basic	一基本		HK\$0.425港元	HK\$0.291港元
- Diluted	一攤薄		HK\$0.425港元	HK\$0.291港元



# CONSOLIDATED STATEMENT OF PROFIT OR LOSS AND OTHER COMPREHENSIVE INCOME 綜合損益及其他全面收益表

For the year ended 31 December 2024 截至二零二四年十二月三十一日止年度

		2024 二零二四年	2023 二零二三年
		HK\$'000 千港元	HK\$'000 千港元
Profit for the year	本年度溢利	1,330,129	908,644
Other comprehensive (expense) income for the year	本年度其他全面(支出)收益		
Item that will not be reclassified to profit or loss:	不會被重新分類至損益之項目:		
Translation reserve:  Exchange differences arising from translation	匯兑儲備: 因折算至呈報貨幣而產生之		
to presentation currency	匯	(330,535)	(186,506)
	. A 14 + /// 11 - T = C = WT - 10 1/ 1		
Items that may be reclassified subsequently to profit or loss:	或會於其後被重新分類至損益之 項目:		
Investment revaluation reserve:	<i>頃日・</i> 投資重估儲備:		
Impairment losses under expected credit	預期信貸虧損模式項下按公平值		
loss model on debt instruments at fair	計入其他全面收益之		
value through other comprehensive income	債務工具之減值虧損		
included in profit or loss	計入損益	82,934	270
Fair value loss on debt instruments at fair	按公平值計入其他全面收益之		
value through other comprehensive income	債務工具之公平值虧損	(1,476)	(44,641)
Reclassify to profit or loss upon disposal of	因出售按公平值計入其他全面		
debt instruments at fair value through	收益之債務工具而重新分類至		
other comprehensive income	損益	-	(12,071)
		81,458	(56,442)
Other community average for the very	太ケウオルス売土山	(040.077)	(0.40, 0.40)
Other comprehensive expense for the year	本年度其他全面支出	(249,077)	(242,948)
Total comprehensive income for the year	本年度全面收益總額	1,081,052	665,696
Total comprehensive income for the	以下人士應佔本年度全面		
year attributable to:	收益總額:		
Owners of the Company	本公司持有人	1,077,592	664,793
Non-controlling interests	非控股權益	3,460	903
		1,081,052	665,696



# CONSOLIDATED STATEMENT OF FINANCIAL POSITION 綜合財務狀況表

At 31 December 2024 於二零二四年十二月三十一日

			2024	2023
			二零二四年	二零二三年
		Notes	HK\$'000	HK\$'000
		附註	千港元	千港元
N	JL \+			
Non-current assets	非流動資產 投資物業	4.4	4 000 405	1 000 010
Investment properties		14	1,229,135	1,266,313
Property, plant and equipment	物業、廠房及設備 使用權資產	15 16	6,921,000	7,332,606
Right-of-use assets Equity instruments at fair value through		10	561,919	589,061
profit or loss	1 按公丁區計入頂氫之權氫工共	17	263,931	356,334
Debt instruments at fair value through	按公平值計入其他全面收益之債務	17	200,301	000,004
other comprehensive income	工具	18	94,652	96,452
Deposits paid for acquisition of	購買物業、廠房及設備之已付訂金	10	34,002	50,402
property, plant and equipment	海兵物未 顺为及以州之口门可业		236,254	101,338
Deferred tax assets	遞延税項資產	19	3,467	3,607
Goodwill	商譽	20	238	238
accaviii	IFI G		200	
			9,310,596	9,745,949
Current agests	流動資產			
Current assets Inventories	が 不 に に に に に に に に に に に に に	21	2,655,260	2,734,446
Trade and other receivables and	行員 貿易及其他應收賬款及預付款項	21	2,055,200	2,734,440
prepayments	貝勿及共他應收廠承及頂內承換	22	4,251,573	3,765,005
Bills receivables	應收票據	22	2,786,704	2,638,096
Properties held for development	待發展物業	23	103,802	110,816
Equity instruments at fair value	按公平值計入損益之權益工具	20	100,002	110,010
through profit or loss	1941   国刊 / 1月   1月   1月   1月   1月   1月   1月   1月	17	1,539,515	1,681,470
Debt instruments at fair value through	按公平值計入其他全面收益之債務	17	1,000,010	1,001,470
other comprehensive income	工具	18	324	_
Amounts due from fellow subsidiaries	應收同系附屬公司款項	24	538,085	859,923
Cash and cash equivalents	現金及現金等價物	25	1,924,271	2,027,179
			13,799,534	13,816,935
Current liabilities	流動負債			
Trade and other payables	貿易及其他應付賬款	26	2,314,366	2,257,166
Bills payables	應付票據	26	516,196	477,593
Contract liabilities	合約負債	26	293,260	347,123
Dividends payable	應付股息		374,400	187,200
Lease liabilities	租賃負債	27	554	563
Amounts due to fellow subsidiaries	應付同系附屬公司款項	24	46,681	46,767
Taxation payable	應繳税項		555,064	519,813
Bank borrowings – amount due	銀行借貸-一年內到期之款項			
within one year		28	1,662,897	1,759,086
			5,763,418	5,595,311
				<u> </u>
Net current assets	流動資產淨值		8,036,116	8,221,624
Total assets less current liabilities	資產總值減流動負債		17,346,712	17,967,573
	* *			



## CONSOLIDATED STATEMENT OF FINANCIAL POSITION 綜合財務狀況表

			2024	2023
			二零二四年	二零二三年
		Notes	HK\$'000	HK\$'000
		附註	千港元	千港元
Non-current liabilities	非流動負債			
Lease liabilities	租賃負債	27	843	1,075
Deferred tax liabilities	遞延税項負債	19	360,595	298,953
Bank borrowings - amount due	銀行借貸-一年後到期之款項			
after one year		28	1,615,385	2,692,308
			1,976,823	2,992,336
Net assets	資產淨值		15,369,889	14,975,237
Capital and reserves	股本及儲備			
Share capital	股本	29	312,000	312,000
Reserves	儲備		15,030,427	14,639,235
Equity attributable to owners	本公司持有人應佔權益			
of the Company			15,342,427	14,951,235
Non-controlling interests	非控股權益		27,462	24,002
Total equity	資本總額		15,369,889	14,975,237

The consolidated financial statements on pages 69 to 197 were approved and authorised for issue by the board of directors on 24 March 2025 and are signed on its behalf by:

董事會於二零二五年三月二十四日已批准及授權刊發第69至197頁之綜合財務報表,並由下列董事代表簽署:

Cheung Kwok Wa 張國華 Director 董事 Cheung Kwok Keung 張國強 Director 董事



# CONSOLIDATED STATEMENT OF CHANGES IN EQUITY 綜合權益變動表

Attributable to owners of the Company	
本公司持有人應佔	

						Z	本公司持有人應	佔						
		Share capital	Share premium	Translation reserve	Property revaluation reserve 物業重估	Investment revaluation reserve 投資重估	Share- based payments reserve 股份形式	Special reserve	Statutory reserve	Goodwill reserve	Retained profits	Sub-total	Non- controlling interests	Total equity
		股本 HK\$'000 千港元	股份溢價 HK\$'000 千港元	匯兑儲備 HK\$'000 千港元	储備 HK\$'000 千港元	信備 HK\$*000 千港元	付款儲備 HK\$'000 千港元 (Note 30) (附註30)	特別儲備 HK\$'000 千港元 (Note a) (附註a)	法定儲備 HK\$'000 千港元 (Note b) (附註b)	商譽儲備 HK\$*000 千港元 (Note c) (附註c)	保留溢利 HK\$'000 千港元	小計 HK\$'000 千港元	非控股權益 HK\$'000 千港元	資本總額 HK\$'000 千港元
Balance at 1 January 2023	於二零二三年一月一日之 結餘	312,000	2,131,768	(367,910)	7,268	(18,140)	48,000	757,689	2,091,320	256,911	9,829,986	15,048,892	23,099	15,071,991
Profit for the year Exchange differences arising from translation to	本年度溢利 因折算至呈報貨幣而產生 之匯兑差額	-	-	-	-	-	-	-	-	-	907,402	907,402	1,242	908,644
presentation currency Impairment losses under expected credit loss mod on debt instruments at fair value though other comprehensive income	預期信貸虧損模式項下 el 按公平值計入其他 全面收益之債務工具 之減值虧損計入損益	-	-	(186,167)	-	_	-	-	-	-	-	(186,167)	(339)	(186,506)
included in profit or loss Fair value loss on debt instruments at fair value through other	按公平值計入其他全面收 益之債務工具之公平值 虧損	-	-	-	-	270	-	-	-	-	-	270	-	270
comprehensive income Reclassify to profit or loss upon disposal of debt instrument at fair value through other	因出售按公平值計入其他 全面收益之債務工具而 重新分類至損益	-	-	-	-	(44,641)	-	-	-	-	-	(44,641)	-	(44,641)
comprehensive income		-	-	-	-	(12,071)	-	-	-	-	-	(12,071)	-	(12,071)
Total comprehensive (expense) income for the year	本年度全面(支出) 收益總額	_	_	(186,167)	_	(56,442)	_	_	-	_	907,402	664,793	903	665,696
Recognition of equity-settled share-based payments Final dividend paid for the year ended 31 December 2022	1 確認以權益結算的股份形式付款 已付截止二零二二年十二月三十一日止年度之末期股息(附註12)	-	-	-	-	-	48,750	-	-	-	-	48,750	-	48,750
(Note 12) Interim dividend payable for the year ended 31 December 2023	應付截至二零二三年十二月三十一日止年度之中期股息(附註12)	-	-	-	-	-	-	-	-	-	(624,000)	(624,000)	-	(624,000)
(Note 12) Transfer to reserve	轉撥至儲備	-	-	-	-	-	-	-	- 291,406	-	(187,200) (291,406)	(187,200)	-	(187,200)
		-	-	-	-	-	48,750	-	291,406	-	(1,102,606)	(762,450)	-	(762,450)
Balance at 31 December 2023	於二零二三年 十二月三十一日之結餘	312,000	2,131,768	(554,077)	7,268	(74,582)	96,750	757,689	2,382,726	256,911	9,634,782	14,951,235	24,002	14,975,237



# CONSOLIDATED STATEMENT OF CHANGES IN EQUITY 綜合權益變動表

						Attributable t 本	o owners of t 公司持有人應信							
		Share capital 股本 IK\$'000 千港元	Share premium 股份溢價 HK\$'000 千港元	Translation reserve 匯兑儲備 HK\$*000 千港元		Investment revaluation reserve 投資重估 儲備 HK\$'000 千港元	Share- based payments reserve 股份形式 付款儲備 HK\$'000 千港元 (Note 30) (附註30)	Special reserve 特別儲備 HK\$'000 千港元 (Note a) (附註a)	Statutory reserve 法定儲備 HK\$'000 千港元 (Note b) (附註b)	Goodwill reserve 商譽儲備 HK\$'000 千港元 (Note c) (附註c)	Retained profits 保留溢利 HK\$*000 千港元	Sub-total 小計 HK\$'000 千港元	Non- controlling interests 非控股權益 HK\$*000 千港元	Total equity 資本總額 HK\$'000 千港元
Balance at 1 January 2024 於二零二四年 結餘		312,000	2,131,768	(554,077)	7,268	(74,582)	96,750	757,689	2,382,726	256,911	9,634,782	14,951,235	24,002	14,975,237
Profit for the year 本年度溢利 Exchange differences 因折算至呈報	貨幣而產生	-	-	-	-	-	-	-	-	-	1,326,096	1,326,096	4,033	1,330,129
arising from translation to 之 医	模式項下 入其他 債務工具	-	-	(329,962)	-	-	-	-	-	-	-	(329,962)	(573)	(330,535)
value through other    虧損	其他全面收 :具之公平值	-	-	-	-	82,934	-	-	-	-	-	82,934	-	82,934
comprehensive income		-	-	-	-	(1,476)	-	-		-		(1,476)	-	(1,476)
Total comprehensive 本年度全面(域 (expense) income 總額 for the year	5出)收益	_	-	(329,962)	-	81,458	-	_	-	-	1,326,096	1,077,592	3,460	1,081,052
Final dividend paid 日村載至二零 for the year ended 十二月二十 31 December 2023 (Note 12) Interim dividend payable for the year ended 31 December 2024 片年度之来 (附註12)	<ul><li>一日期股息</li><li>二四年</li><li>一日</li></ul>	-	-	-	-	-	-	-	-	-	(312,000)	(312,000)	-	(312,000)
(Note 12) (附註12) Transfer to reserve 轉撥至儲備	#IIIX.©	-	-	-	-	-	-	-	- 80,447	-	(374,400) (80,447)	(374,400)	-	(374,400) -
		-	-	-	-	-	-	-	80,447	-	(766,847)	(686,400)	-	(686,400)
Balance at 於二零二四年 31 December 2024 十二月三十		312,000	2,131,768	(884,039)	7,268	6,876	96,750	757,689	2,463,173	256,911	10,194,031	15,342,427	27,462	15,369,889



# CONSOLIDATED STATEMENT OF CHANGES IN EQUITY 綜合權益變動表

Notes:		附註:	
(a)	Special reserve of the Group represents (i) the difference between the net asset value of the acquired subsidiaries and the nominal value of the Company's shares issued for the acquisition at the time of the group reorganisation in 2006; and (ii) the reduction in the registered capital of a wholly-owned subsidiary established in the People's Republic of China (the "PRC").	(a)	本集團之特別儲備為(i)被收購附屬公司之資產淨值與於二零零六年進行集團重組時為收購而發行之本公司股份面值兩者之間的差額:及(ii)一間於中華人民共和國(「中國」)成立的全資附屬公司削減之註冊資本。
(b)	Statutory reserve comprises statutory fund, which is non-distributable, and represents capitalisation of retained profits of certain subsidiaries established in the PRC for capital re-investment in these subsidiaries and funds shall be used to (i) make up prior year losses or (ii) expand production operations.	(b)	不可分派之法定儲備包括法定資金·指若干於中國成立的附屬公司將保留溢利資本化用於資本再投資,資金應用於以下用途:(i)彌補以往年度虧損或(i)擴大生產運作。
(c)	Goodwill reserve represents the effect of changes in ownership in certain subsidiaries when there is no change in control.	(c)	商譽儲備指控制權無改變之情況下若干附屬公司 所有權改變之影響。



# CONSOLIDATED STATEMENT OF CASH FLOWS 綜合現金流量表

Perating Activities ##\$500			<b>2024</b> 二零二四年	2023 二零二三年
Perating Activities Profit before taxation Adjustments for: Depreciation of property, plant and equipment impairment of property, plant and equipment Loss on fair value changes of equity instruments at fair value through profit or loss intense costs Reversal of write-down of inventories Depreciation of right-of-use assets Net impairment reversed recognised on trade receivables Interest income on signosal and written off of property, plant and equipment Loss on fair value changes of investment property. Plant and equipment Loss on fair value changes of investment property. Plant and equipment Loss on fair value changes of investment properties. Share-based payments Gain on disposal of debt instruments at fair value through other comprehensive income impairment isosses under expected ordeft loss model on debt instruments at fair value through other comprehensive income becrease in trade and other receivables and prepayments Decrease (increase) in equity instruments at fair value through other comprehensive income becrease in contract liabilities increase in debt instruments at fair value through other comprehensive income becreases in contract liabilities increase in debt instruments at fair value through other comprehensive income becreases in contract liabilities increase in contract liabilities i			HK\$'000	HK\$'000
Profit before taxation			十港兀	十港兀
Adjustments for: Depreciation of property, plant and equipment Loss on fair value changes of equity instruments at fair value through profit or loss Finance costs Cain or disposal and written off of property, plant and equipment Loss on fair value changes of equity for fire the company of the compa			1 725 267	1 102 026
Impairment of property, plant and equipment Loss on fair value through profit or loss Finance costs Finance F	Adjustments for:	調整:		
instruments at fair value through profit or loss Finance costs is Finance costs Sinance Costs Sinan	Impairment of property, plant and equipment	物業、廠房及設備之減值	•	886,072 -
Reversal of write-down of inventories Depreciation of right-of-use assets Net impairment reversed recognised on trade receivables Interest income on bank balances and deposits (Gain) loss on disposal and written off of property, plant and equipment Loss on fair value changes of investment properties Share-based payments Gain on disposal of debt instruments at fair value through other comprehensive income Impairment losses under expected credit loss model on debt instruments at fair value through other comprehensive income Impairment losses under expected credit loss model on debt instruments at fair value through other comprehensive income Impairment losses in bills receivables Decrease in in properties held for development Decrease in properties held for development Decrease in crease (accrease) in libils payables Increase (decrease) in trade and other payables Increase (decrease) in trade and other payables Increase (decrease) in trade and other payables Increase (decrease) in amounts due to fellow subsidiaries (decrease) in Payables Increase (decrease) in amounts due to fellow subsidiaries (decrease) in Expandiation (decrease) in Sepaphica (decrease) in Sepaphica (decrease) in Expandiation (decrease) in Sepaphica (decrease) in	instruments at fair value through profit or loss	公平值變動虧損		,
Net impairment reversed recognised on trade receivables interest income on bank balances and deposits (Gain) loss on disposal and written off of property, plant and equipment Loss on fair value changes of investment properties  Share-based payments Gain on disposal of debt instruments at fair value through other comprehensive income Impairment losses under expected credit loss model on debt instruments at fair value through other comprehensive income Impairment losses under expected credit loss model on debt instruments at fair value through other comprehensive income Impairment losses under expected credit loss model on debt instruments at fair value through other comprehensive income  Operating cash flows before movements in working capital  Operating cash flows before movements in the working capital  Operating c				
receivables (nterest income on bank balances and deposits (Cain) loss on disposal and written off of property, plant and equipment Loss on fair value changes of investment properties Share-based payments Cain on disposal of debt instruments at fair value through other comprehensive income Impairment losses under expected credit loss model on debt instruments at fair value through other comprehensive income Impairment losses under expected credit loss model on debt instruments at fair value through other comprehensive income Impairment losses under expected credit loss model on debt instruments at fair value through other comprehensive income Impairment losses under expected credit loss model on debt instruments at fair value through other comprehensive income Impairment losses under expected credit loss model on debt instruments at fair value through prepayments Increase in bills receivables and prepayments Increase in bills receivables (respectively)			16,008	14,034
(Gain) loss on disposal and written off of property, plant and equipment Loss on fair value changes of investment properties Share-based payments Gain on disposal of debt instruments at fair value through other comprehensive income Impairment losses under expected credit loss model on debt instruments at fair value through other comprehensive income Impairment losses under expected credit loss model on debt instruments at fair value through other comprehensive income  Operating cash flows before movements in working capital Decrease (increase) decrease in trade and other receivables and prepayments Increase in bills receivables Increase in oblits receivables Increase in equity instruments at fair value through profit or loss Increase in debt instruments at fair value through other comprehensive income Decrease in amounts due from fellow subsidiaries Increase (decrease) in instruments at fair value through grade and other payables Increase (decrease) in instruments at fair value through other comprehensive income Decrease in contract liabilities Increase (decrease) in instruments at fair value through other comprehensive income Decrease in contract liabilities Increase (decrease) in instruments at fair value through other comprehensive income Decrease in contract liabilities Increase (decrease) in instruments at fair value through other comprehensive income Decrease in contract liabilities Increase (decrease) in instruments at fair value through other comprehensive income Decrease in contract liabilities Decrease in contract			(10,368)	(98,507)
property, plant and equipment (收益)虧損 (575) 642 Loss on fair value changes of investment properties Share-based payments Gain on disposal of debt instruments at fair value through other comprehensive income Impairment losses under expected credit loss model on debt instruments at fair value through other comprehensive income Impairment losses under expected credit loss model on debt instruments at fair value through other comprehensive income			(22,776)	(35,644)
properties Share-based payments Gain on disposal of debt instruments at fair value through other comprehensive income Impairment losses under expected credit loss model on debt instruments at fair value through other comprehensive income  Operating cash flows before movements in working capital Decrease (increase) in inventories (increase) decrease in trade and other receivables and prepayments Increase in bills receivables Decrease in properties held for development Decrease in groperties held for development Decrease in debt instruments at fair value through profit or loss Increase (decrease) in trade and other payables Increase (decrease) in trade and other payables Increase (decrease) in amounts due to fellow subsidiaries Increase (decrease) in amounts du	property, plant and equipment	(收益)虧損	(575)	642
Share-based payments Gain on disposal of debt instruments at fair value through other comprehensive income Impairment losses under expected credit loss model on debt instruments at fair value through other comprehensive income Impairment losses under expected credit loss model on debt instruments at fair value through other comprehensive income  Operating cash flows before movements in working capital Decrease (increase) in inventories (increase) decrease in trade and other receivables and prepayments Decrease (increase) in equity instruments at fair value through profit or loss Increase in debt instruments at fair value through other comprehensive income Decrease in mounts due from fellow subsidiaries Increase (decrease) in trade and other payables Increase (decrease) in bills payables Decrease (floercase) in trade and other payables Increase (decrease) in bills payables Decrease (floercase) in bills payables Decre		投資物業公平值變動之虧損	22 040	34.867
walue through other comprehensive income Impairment losses under expected credit loss model on debt instruments at fair value through other comprehensive income  Operating cash flows before movements in working capital Decrease (increase) in inventories (Increase) decreases in trade and other receivables and prepayments Increase in bills receivables Increase in lectin instruments at fair value through profit or loss Increase in debt instruments at fair value through other comprehensive income Decrease in mounts due from fellow subsidiaries Increase (decrease) in trade and other payables Increase (d	Share-based payments		-	
Impairment losses under expected credit loss model on debt instruments at fair value through other comprehensive income  Operating cash flows before movements in working capital Decrease (increase) in inventories (Increase) decrease in trade and other receivables and prepayments Increase in bills receivables Decrease (increase) in equity instruments at fair value through other comprehensive income Decrease in debt instruments at fair value through other comprehensive income Decrease (decrease) in amounts due from fellow subsidiaries Increase (decrease) in bills payables Increase (decrease) in amounts due to fellow subsidiaries Increase (decrease) in fact and other payables Increase (decrease) in fact a			_	(12 071)
Through other comprehensive income 減值虧損 82,934 270  Operating cash flows before movements in working capital Decrease (increase) in inventories (Increase) decrease in trade and other receivables and prepayments (增加)減少 (205,149) (163,965) (163,965) (17,768) (17,76	Impairment losses under expected credit loss	預期信貸虧損模式項下按公平值		(12,011)
Operating cash flows before movements in working capital 2,945,429 2,253,620 Decrease (increase) in inventories (Increase) decrease in trade and other receivables and prepayments (增加)減少 (557,389) 120,968 應收票據增加 (205,149) (163,965) 120,968 應收票據增加 (205,149) (163,965) 120,968 應收票據增加 (205,149) (163,965) 120,968 應收票據增加 (205,149) (163,965) 120,968 [基础,以上的工作			82 934	270
working capital Decrease (increase) in inventories (Increase) decrease in trade and other receivables and prepayments (增加)減少 (557,389) (120,968 (143,965) (143,96) (143,965) (143,965) (143,965) (143,965) (143,965) (143,965) (1	a reagn care completioner a recome	//% (EL)FJ ] /	02,001	2.0
Decrease (increase) in inventories		營運資金變動前之經營現金流量	2.045.420	0.050.600
and prepayments Increase in bills receivables Decrease in properties held for development Decrease (increase) in equity instruments at fair value through profit or loss Increase in debt instruments at fair value through other comprehensive income Decrease in amounts due from fellow subsidiaries Increase (decrease) in trade and other payables Increase (decrease) in bills payables Decrease in contract liabilities Decrease in contract liabilities Decrease in debt instruments at fair value through other comprehensive income Decrease in amounts due from fellow subsidiaries Increase (decrease) in trade and other payables Increase (decrease) in bills payables Decrease in contract liabilities Decrease in contract liabilities Decrease in amounts due to fellow subsidiaries Decrease in contract liabilities Decrease in amounts due to fellow subsidiaries Decrease in contract liabilities Dec		存貨減少(增加)		
Increase in bills receivables Decrease in properties held for development Decrease (increase) in equity instruments at fair value through profit or loss Increase in debt instruments at fair value through other comprehensive income Decrease in amounts due from fellow subsidiaries Increase (decrease) in trade and other payables Increase (decrease) in in bills payables Decrease in contract liabilities Decrease in contract liabilities Decrease (decrease) in amounts due to fellow subsidiaries Increase (decrease) in amounts due to fellow subsidiaries Decrease in contract liabilities Decrease (decrease) in amounts due to fellow subsidiaries Decrease in contract liabilities Decrease (decrease) in amounts due to fellow subsidiaries Decrease in contract liabilities Decrease in contract liabilities Decrease in contract liabilities Decrease (decrease) in amounts due to fellow subsidiaries Decrease in contract liabilities			(557 390)	120 068
Decrease (increase) in equity instruments at fair value through profit or loss Increase in debt instruments at fair value through other comprehensive income other comprehensive income fellow subsidiaries Increase (decrease) in trade and other payables Increase (decrease) in trade and other payables Increase (decrease) in bills payables Decrease in contract liabilities Decrease (decrease) in bills payables Decrease in contract liabilities Decrease (decrease) in amounts due to fellow subsidiaries Decrease (decrease) in amounts due to		應收票據增加		
value through profit or loss Increase in debt instruments at fair value through other comprehensive income Decrease in amounts due from fellow subsidiaries Increase (decrease) in trade and other payables Increase (decrease) in bills payables Increase (decrease) in bills payables Decrease in contract liabilities Decrease in contract liabilities Decrease (decrease) in amounts due to fellow subsidiaries Increase (decrease) in amounts due to fellow subsidiaries  Experiment of the fellow subsidiaries  Cash generated from operations  Cash generated from operations  Cash generated from operations  Cash generated from operations  Experiment of the fellow subsidiaries  Experiment			4,823	62,036
other comprehensive income Decrease in amounts due from fellow subsidiaries Increase (decrease) in trade and other payables Increase (decrease) in bills payables Increase (decrease) in bills payables Decrease in contract liabilities Decrease in contract liabilities Decrease (decrease) in amounts due to fellow subsidiaries  Cash generated from operations Cher income tax paid PRC withholding tax paid PRC Land Appreciation Tax ("LAT") paid PRC Enterprise Tax ("EIT") paid Hong Kong Profits Tax paid  C1,372)  ® (1,372) ® (0,509)  (1,372)  ® (0,509)  (20,065)  (20,065)  (20,065)  (20,065)  (21,837)  (226,065)  (21,837)  (226,065)  (21,837)  (21,837)  (21,837)  (21,837)  (21,837)  (21,837)  (21,837)  (21,837)  (21,837)  (21,837)  (21,837)  (23,990) (13,604)  (23,990) (13,604)  (235,762) (218,041)  (235,762) (218,041)  (235,762) (218,041)  (236,042)		(增加)	239,479	(511,185)
Decrease in amounts due from fellow subsidiaries lncrease (decrease) in trade and other payables lncrease (decrease) in bills payables lncrease (decrease) in amounts due to fellow subsidiaries lncrease (decrease) in amounts due to fellow subsidiarie			_	(1.372)
Increase (decrease) in bills payables Decrease in contract liabilities Increase (decrease) in amounts due to fellow subsidiaries  Cash generated from operations Other income tax paid PRC withholding tax paid PRC Land Appreciation Tax ("LAT") paid PRC Enterprise Tax ("EIT") paid Hong Kong Profits Tax paid  Increase (decrease) in bills payables  E (62,352) E (47,135) E (47,135) E (47,135) E (47,135) E (47,135) E (13,604) E (13	Decrease in amounts due from fellow subsidiaries	應收同系附屬公司款項減少		16,509
Decrease in contract liabilities Increase (decrease) in amounts due to fellow subsidiaries  Cash generated from operations Other income tax paid PRC withholding tax paid PRC Land Appreciation Tax ("LAT") paid PRC Enterprise Tax ("EIT") paid Hong Kong Profits Tax paid  Cash generated from operations  E 營業務所得現金 D 総業務所得現金 D 総共他所得税 D 総共他所得税 D 総中國預扣税 D 総中國預扣税 D 総中國預扣税 D 総中國土地增值税(「土地增值税」) D (478) D (21,837)  (13,604) (13,604) (14,361) (26,200) (114,361) (275,304) (285,762) (218,041) D (28,833) D (3,423)		貿易及其他應付賬款增加(減少) 確付票據增加(減少)	,	
fellow subsidiaries934(135)Cash generated from operations經營業務所得現金3,014,7511,248,454Other income tax paid已繳其他所得税(5,390)(13,604)PRC withholding tax paid已繳中國預扣税(56,200)(114,361)PRC Land Appreciation Tax ("LAT") paid已繳中國土地增值税(「土地增值税」)(478)(75,304)PRC Enterprise Tax ("EIT") paid已繳中國企業所得税(「企業所得税」)(235,762)(218,041)Hong Kong Profits Tax paid已繳香港利得税(8,833)(3,423)	Decrease in contract liabilities	合約負債減少		
Cash generated from operations		應付同系附屬公司款項增加(減少)	934	(135)
Other income tax paid       已繳其他所得税       (5,390)       (13,604)         PRC withholding tax paid       已繳中國預扣税       (56,200)       (114,361)         PRC Land Appreciation Tax ("LAT") paid       已繳中國土地增值税(「土地增值税」)       (478)       (75,304)         PRC Enterprise Tax ("EIT") paid       已繳中國企業所得税(「企業所得税」)       (235,762)       (218,041)         Hong Kong Profits Tax paid       已繳香港利得税       (8,833)       (3,423)			331	(130)
PRC withholding tax paid 已繳中國預扣税 (56,200) (114,361) PRC Land Appreciation Tax ("LAT") paid 已繳中國土地增值税(「土地增值税」) (478) (75,304) PRC Enterprise Tax ("EIT") paid 已繳中國企業所得税(「企業所得税」) (235,762) (218,041) Hong Kong Profits Tax paid 已繳香港利得税 (8,833) (3,423)				
PRC Enterprise Tax ("EIT") paid       已繳中國企業所得稅(「企業所得稅」)       (235,762)       (218,041)         Hong Kong Profits Tax paid       已繳香港利得稅       (8,833)       (3,423)	PRC withholding tax paid	已繳中國預扣税	(56,200)	(114,361)
Hong Kong Profits Tax paid 已繳香港利得税 (8,833) (3,423)				, , ,
NET CASH FROM OPERATING ACTIVITIES 經營活動所得現金淨額 2,708,088 823,721			• • •	
	NET CASH FROM OPERATING ACTIVITIES	經營活動所得現金淨額	2,708,088	823,721



# CONSOLIDATED STATEMENT OF CASH FLOWS 綜合現金流量表

		2024	2023
		二零二四年	二零二三年
		HK\$'000	HK\$'000
		千港元	千港元
INVESTING ACTIVITIES	投資活動		
Proceeds from disposal of property,	出售物業、廠房及設備所得款項		
plant and equipment	田白100米 MADA 人民間が下りが交	25,007	61.760
Proceeds from disposal of right-of-use assets	出售使用權資產所得款項	884	01,700
Proceeds from disposal or on maturity of	出售按公平值計入其他全面收益之	001	
debt instruments at fair value through other	債務工具(或到期)所得款項		
comprehensive income	真奶工共(3.5)7/// (5.6)	_	42,631
Interest received	已收利息	22,776	35.644
Proceeds from disposal of equity instruments at	出售按公平值計入損益之權益工具	22,770	00,011
fair value through profit or loss	所得款項	1,580	34,437
Purchase of property, plant and equipment	購買物業、廠房及設備	(533,699)	(494,938)
Purchase of equity instruments at fair value	購買按公平值計入損益之權益工具	(000,000)	(404,000)
through profit or loss	期 貝 1女 A 「 且 日 一 八 1只 血 之 惟 血 工 共	(85,983)	(209,192)
Deposits paid for acquisition of property,	購買物業、廠房及設備之已付訂金	(00,000)	(200, 102)
plant and equipment	期	(240,494)	(105,844)
Purchase of debt instruments at fair value	購買按公平值計入其他全面收益之	(240,434)	(100,044)
through other comprehensive income	情務工具	_	(78,000)
Payments for right-of-use assets	使用權資產付款		(25,823)
- ayments for right-or-use assets	文用惟貞 <u>居</u> 自孙		(20,020)
NET CASH USED IN INVESTING ACTIVITIES	投資活動所用現金淨額	(809,929)	(700 005)
		(000,920)	(739,325)
		(003,323)	(739,320)
FINANCING ACTIVITIES	融資活動	, , ,	,
New bank borrowings raised	<b>融資活動</b> 新增銀行借貸	2,234,336	1,657,054
New bank borrowings raised Repayment of bank borrowings	<b>融資活動</b> 新增銀行借貸 償還銀行借貸	2,234,336 (3,393,899)	1,657,054 (1,600,000)
New bank borrowings raised Repayment of bank borrowings Dividends paid on ordinary shares	融資活動 新增銀行借貸 償還銀行借貸 已付普通股股息	2,234,336 (3,393,899) (499,200)	1,657,054 (1,600,000) (1,092,000)
New bank borrowings raised Repayment of bank borrowings Dividends paid on ordinary shares Interest paid	融資活動 新增銀行借貸 償還銀行借貸 已付普通股股息 已付利息	2,234,336 (3,393,899) (499,200) (268,212)	1,657,054 (1,600,000) (1,092,000) (285,229)
New bank borrowings raised Repayment of bank borrowings Dividends paid on ordinary shares	融資活動 新增銀行借貸 償還銀行借貸 已付普通股股息	2,234,336 (3,393,899) (499,200)	1,657,054 (1,600,000) (1,092,000)
New bank borrowings raised Repayment of bank borrowings Dividends paid on ordinary shares Interest paid Repayment of lease liabilities	融資活動 新增銀行借貸 償還銀行借貸 已付普通股股息 已付利息 償還租賃負債	2,234,336 (3,393,899) (499,200) (268,212) (561)	1,657,054 (1,600,000) (1,092,000) (285,229) (559)
New bank borrowings raised Repayment of bank borrowings Dividends paid on ordinary shares Interest paid	融資活動 新增銀行借貸 償還銀行借貸 已付普通股股息 已付利息	2,234,336 (3,393,899) (499,200) (268,212)	1,657,054 (1,600,000) (1,092,000) (285,229)
New bank borrowings raised Repayment of bank borrowings Dividends paid on ordinary shares Interest paid Repayment of lease liabilities  NET CASH USED IN FINANCING ACTIVITIES	融資活動 新增銀行借貸 償還銀行借貸 已付普通股股息 已付利息 償還租賃負債 融資活動所用現金淨額	2,234,336 (3,393,899) (499,200) (268,212) (561)	1,657,054 (1,600,000) (1,092,000) (285,229) (559)
New bank borrowings raised Repayment of bank borrowings Dividends paid on ordinary shares Interest paid Repayment of lease liabilities  NET CASH USED IN FINANCING ACTIVITIES  NET DECREASE IN CASH AND CASH	融資活動 新增銀行借貸 償還銀行借貸 已付普通股股息 已付利息 償還租賃負債	2,234,336 (3,393,899) (499,200) (268,212) (561) (1,927,536)	1,657,054 (1,600,000) (1,092,000) (285,229) (559) (1,320,734)
New bank borrowings raised Repayment of bank borrowings Dividends paid on ordinary shares Interest paid Repayment of lease liabilities  NET CASH USED IN FINANCING ACTIVITIES	融資活動 新增銀行借貸 償還銀行借貸 已付普通股股息 已付利息 償還租賃負債 融資活動所用現金淨額	2,234,336 (3,393,899) (499,200) (268,212) (561)	1,657,054 (1,600,000) (1,092,000) (285,229) (559)
New bank borrowings raised Repayment of bank borrowings Dividends paid on ordinary shares Interest paid Repayment of lease liabilities  NET CASH USED IN FINANCING ACTIVITIES  NET DECREASE IN CASH AND CASH EQUIVALENTS	融資活動 新增銀行借貸 償還銀行借貸 已付普通股股息 已付利息 償還租賃負債 融資活動所用現金淨額 現金及現金等價物減少淨額	2,234,336 (3,393,899) (499,200) (268,212) (561) (1,927,536)	1,657,054 (1,600,000) (1,092,000) (285,229) (559) (1,320,734)
New bank borrowings raised Repayment of bank borrowings Dividends paid on ordinary shares Interest paid Repayment of lease liabilities  NET CASH USED IN FINANCING ACTIVITIES  NET DECREASE IN CASH AND CASH EQUIVALENTS  CASH AND CASH EQUIVALENTS	融資活動 新增銀行借貸 償還銀行借貸 已付普通股股息 已付利息 償還租賃負債 融資活動所用現金淨額	2,234,336 (3,393,899) (499,200) (268,212) (561) (1,927,536)	1,657,054 (1,600,000) (1,092,000) (285,229) (559) (1,320,734)
New bank borrowings raised Repayment of bank borrowings Dividends paid on ordinary shares Interest paid Repayment of lease liabilities  NET CASH USED IN FINANCING ACTIVITIES  NET DECREASE IN CASH AND CASH EQUIVALENTS	融資活動 新增銀行借貸 償還銀行借貸 已付普通股股息 已付利息 償還租賃負債 融資活動所用現金淨額 現金及現金等價物減少淨額	2,234,336 (3,393,899) (499,200) (268,212) (561) (1,927,536)	1,657,054 (1,600,000) (1,092,000) (285,229) (559) (1,320,734)
New bank borrowings raised Repayment of bank borrowings Dividends paid on ordinary shares Interest paid Repayment of lease liabilities  NET CASH USED IN FINANCING ACTIVITIES  NET DECREASE IN CASH AND CASH EQUIVALENTS  CASH AND CASH EQUIVALENTS AT THE BEGINNING OF THE YEAR	融資活動 新增銀行借貸 償還銀行借貸 已付新息 償還租賃負債 融資活動所用現金淨額 現金及現金等價物減少淨額 年初之現金及現金等價物	2,234,336 (3,393,899) (499,200) (268,212) (561) (1,927,536)	1,657,054 (1,600,000) (1,092,000) (285,229) (559) (1,320,734)
New bank borrowings raised Repayment of bank borrowings Dividends paid on ordinary shares Interest paid Repayment of lease liabilities  NET CASH USED IN FINANCING ACTIVITIES  NET DECREASE IN CASH AND CASH EQUIVALENTS  CASH AND CASH EQUIVALENTS	融資活動 新增銀行借貸 償還銀行借貸 已付普通股股息 已付利息 償還租賃負債 融資活動所用現金淨額 現金及現金等價物減少淨額	2,234,336 (3,393,899) (499,200) (268,212) (561) (1,927,536)	1,657,054 (1,600,000) (1,092,000) (285,229) (559) (1,320,734)
New bank borrowings raised Repayment of bank borrowings Dividends paid on ordinary shares Interest paid Repayment of lease liabilities  NET CASH USED IN FINANCING ACTIVITIES  NET DECREASE IN CASH AND CASH EQUIVALENTS  CASH AND CASH EQUIVALENTS AT THE BEGINNING OF THE YEAR  EFFECT OF FOREIGN EXCHANGE RATE	融資活動 新增銀行借貸 償還銀行借貸 已付新息 償還租賃負債 融資活動所用現金淨額 現金及現金等價物減少淨額 年初之現金及現金等價物	2,234,336 (3,393,899) (499,200) (268,212) (561) (1,927,536) (29,377) 2,027,179	1,657,054 (1,600,000) (1,092,000) (285,229) (559) (1,320,734) (1,236,338) 3,289,953
New bank borrowings raised Repayment of bank borrowings Dividends paid on ordinary shares Interest paid Repayment of lease liabilities  NET CASH USED IN FINANCING ACTIVITIES  NET DECREASE IN CASH AND CASH EQUIVALENTS  CASH AND CASH EQUIVALENTS AT THE BEGINNING OF THE YEAR  EFFECT OF FOREIGN EXCHANGE RATE CHANGES	融資活動 新增銀行借貸 價別行借貸 已已付利息 價還租賃負債 融資活動所用現金淨額 現金及現金等價物減少淨額 年初之現金及現金等價物 匯率變動影響	2,234,336 (3,393,899) (499,200) (268,212) (561) (1,927,536) (29,377) 2,027,179	1,657,054 (1,600,000) (1,092,000) (285,229) (559) (1,320,734) (1,236,338) 3,289,953
New bank borrowings raised Repayment of bank borrowings Dividends paid on ordinary shares Interest paid Repayment of lease liabilities  NET CASH USED IN FINANCING ACTIVITIES  NET DECREASE IN CASH AND CASH EQUIVALENTS  CASH AND CASH EQUIVALENTS AT THE BEGINNING OF THE YEAR  EFFECT OF FOREIGN EXCHANGE RATE	融資活動 新增銀行借貸 償還銀行借貸 已付新息 償還租賃負債 融資活動所用現金淨額 現金及現金等價物減少淨額 年初之現金及現金等價物	2,234,336 (3,393,899) (499,200) (268,212) (561) (1,927,536) (29,377) 2,027,179	1,657,054 (1,600,000) (1,092,000) (285,229) (559) (1,320,734) (1,236,338) 3,289,953



For the year ended 31 December 2024 截至二零二四年十二月三十一日止年度

#### 1. GENERAL

Kingboard Laminates Holdings Limited (the "Company") was incorporated and registered as an exempted company with limited liability in the Cayman Islands and its shares are listed on the Main Board of The Stock Exchange of Hong Kong Limited (the "Stock Exchange"). Its immediate parent company is Jamplan (BVI) Limited, a limited liability company incorporated in the British Virgin Islands and in the opinion of the directors of the Company (the "Directors"), its ultimate holding company is Kingboard Holdings Limited ("KHL"), an exempted limited liability company incorporated in the Cayman Islands with its shares also listed on the Main Board of the Stock Exchange. The addresses of the registered office and principal place of business of the Company are disclosed in the section headed "Corporate Information" of the annual report.

The Company is an investment holding company and the principal activities of its principal subsidiaries are set out in Note 40.

The consolidated financial statements are presented in Hong Kong dollars ("HK\$"), which is different from the Company's functional currency of Renminbi ("RMB"), the currency of the primary economic environment in which the Company operates. Because the Company's shares are listed on the Stock Exchange, where most of its investors are located in Hong Kong, therefore the Directors considered it is more relevant convenient for the users of the consolidated financial statement in HK\$.

#### 1. 一般事項

建滔積層板控股有限公司(「本公司」)在開曼群島註冊成立並登記為一家獲豁免之有限公司,其股份於香港聯合交易所有限公司(「聯交所」)主板上市。本公司之直屬母公司為Jamplan (BVI) Limited,該公司為一家於英屬處女群島註冊成立之有限公司,而本公司董事(「董事」)。認知為,本公司之最終控股公司為建滔是一次認為,本公司之最終控股公司為建滔是一次認為,其股份於聯交所主板上市。本公司註冊辦事處之地址及主要營業地點於本年報「公司資料」一節中披露。

本公司為投資控股公司,其主要附屬公司之主要業務載於附註40。

綜合財務報表以港元(「港元」)呈列,港元有別於本公司的功能貨幣人民幣(「人民幣」),即本公司經營所在的主要經濟環境的貨幣。由於本公司股份於聯交所上市,其大部分投資者均位於香港,因此董事認為以港元呈列綜合財務報表更方便綜合財務報表的使用者。



#### APPLICATION OF NEW AND AMENDMENTS TO HONG KONG FINANCIAL REPORTING STANDARDS ("HKFRSs")

#### Amendments to HKFRSs that are mandatorily effective for the current year

In the current year, the Company and its subsidiaries (collectively referred to as the "Group") has applied the following amendments to HKFRSs issued by the Hong Kong Institute of Certified Public Accountants ("HKICPA") for the first time, which are mandatorily effective for the Group's annual period beginning on 1 January 2024 for the preparation of the consolidated financial statements:

Amendments to HKFRS 16 Lease Liability in a Sale and Leaseback

Amendments to HKAS 1 Classification of Liabilities as Current

> or Non-current and related amendments to Hong Kong Interpretation 5 (2020)

Non-current Liabilities with Covenants Amendments to HKAS 1

Amendments to HKAS 7 and Supplier Finance Arrangements HKFRS 7

Except as described below, the application of the amendments to HKFRSs in the current year has had no material impact on the Group's financial positions and performance for the current and prior years and/or on the disclosures set out in these consolidated financial statements.

#### 應用新訂及經修訂之香 港財務申報準則(「香港 財務申報準則 1)

#### 於本年度已強制生效之經修訂香 港財務申報準則

於本年度,為編製綜合財務報表,本公 司及其附屬公司(統稱「本集團」)已首 次應用香港會計師公會(「香港會計師公 會1)頒佈且已於二零二四年一月一日開 始之本集團年度期間強制生效之下列經 修訂香港財務申報準則:

香港財務申報準則 售後租回的租賃負債

第16號(修訂本)

香港會計準則第1號 將負債分類為流動或 (修訂本)

非流動及香港詮釋 第5號(二零二零 年)之有關修訂

附有契約條件的非流

動負債

供應商融資安排

香港會計準則第1號

(修訂本)

香港會計準則第7號

及香港財務申報準

則第7號(修訂本) 除下文所述者外,本年度應用經修訂香 港財務申報準則對本集團於本年度及過

往年度之財務狀況及表現及/或載於該

等綜合財務報表之披露並無重大影響。



# 2. APPLICATION OF NEW AND AMENDMENTS TO HONG KONG FINANCIAL REPORTING STANDARDS ("HKFRSs") (continued)

Amendments to HKFRSs that are mandatorily effective for the current year (continued)

Impacts on application of Amendments to HKAS 1 "Classification of Liabilities as Current or Non-current and related amendments to Hong Kong Interpretation 5 (2020)" (the "2020 Amendments") and Amendments to HKAS 1 "Non-current Liabilities with Covenants" (the "2022 Amendments")

The Group has applied the amendments for the first time in the current year.

The 2020 Amendments provide clarification and additional guidance on the assessment of right to defer settlement for at least twelve months from reporting date for classification of liabilities as current or non-current, which:

- specify that the classification of liabilities as current or noncurrent should be based on rights that are in existence at the end of the reporting period. Specifically, the amendments clarify that the classification should not be affected by management intentions or expectations to settle the liability within 12 months.
- clarify that the settlement of a liability can be a transfer of cash, goods or services, or the entity's own equity instruments to the counterparty. If a liability has terms that could, at the option of the counterparty, result in its settlement by the transfer of the entity's own equity instruments, these terms do not affect its classification as current or non-current only if the entity recognises the option separately as an equity instrument applying HKAS 32 "Financial Instruments: Presentation".

#### 2. 應用新訂及經修訂香港 財務申報準則(「香港財 務申報準則」)(續)

於本年度已強制生效之經修訂香 港財務申報準則(續)

應用香港會計準則第1號(修訂本)「將負債分類為流動或非流動以及香港詮釋第5號(二零二零年)之有關修訂」(「二零二零年修訂本」)以及香港會計準則第1號(修訂本)「附有契約條件的非流動負債」(「二零二二年修訂本」)的影響

本集團於本年度首次應用該等修訂本。

二零二零年修訂本為評估報告日期起延 遲最少十二個月之結算分類為流動或非 流動負債提供澄清及額外指引,當中:

- 訂明負債應基於報告期末存在之權利而分類為流動或非流動。具體而言,修訂本澄清該分類不應受到管理層在十二個月內清償負債的意圖或期望所影響。
- 澄清可透過現金轉賬、轉移貨物 或服務或實體本身的權益工具轉 讓予對手方清償負債。倘負債具 有條款,可由對手方選擇透過轉 讓實體本身之權益工具進行結 算,則僅當實體應用香港會計準 則第32號「金融工具:呈列」將 期權分開確認為權益工具時,該 等條款方不會對其分類為流動或 非流動造成影響。



# 2. APPLICATION OF NEW AND AMENDMENTS TO HONG KONG FINANCIAL REPORTING STANDARDS ("HKFRSs") (continued)

Amendments to HKFRSs that are mandatorily effective for the current year (continued)

Impacts on application of Amendments to HKAS 1 "Classification of Liabilities as Current or Non-current and related amendments to Hong Kong Interpretation 5 (2020)" (the "2020 Amendments") and Amendments to HKAS 1 "Non-current Liabilities with Covenants" (the "2022 Amendments") (continued)

For rights to defer settlement for at least twelve months from reporting date which are conditional on the compliance with covenants, the 2022 Amendments specifically clarify that only covenants that an entity is required to comply with on or before the end of the reporting period affect the entity's right to defer settlement of a liability for at least twelve months after the reporting date, even if compliance with the covenant is assessed only after the reporting date. The 2022 Amendments also specify that covenants with which an entity must comply after the reporting date (i.e. future covenants) do not affect the classification of a liability as current or non-current at the reporting date. However, if the entity's right to defer settlement of a liability is subject to the entity complying with covenants within twelve months after the reporting period, an entity discloses information that enables users of financial statements to understand the risk of the liabilities becoming repayable within twelve months after the reporting period. This would include information about the covenants, the carrying amount of related liabilities and facts and circumstances, if any, that indicate that the entity may have difficulties complying with the covenants.

In accordance with the transition provision, the Group has applied the new accounting policy to the classification of liability as current or non-current retrospectively. The application of the amendments in the current year had no material impact on the consolidated financial statements.

#### 2. 應用新訂及經修訂香港 財務申報準則(「香港財 務申報準則」)(續)

於本年度已強制生效之經修訂香 港財務申報準則(續)

應用香港會計準則第1號(修訂本)「將負債分類為流動或非流動以及香港詮釋第5號(二零二零年)之有關修訂」(「二零二零年修訂本」)以及香港會計準則第1號(修訂本)「附有契約條件的非流動負債」(「二零二二年修訂本」)的影響(續)

對於自報告日期起遞延結算至少十二個 月且以遵守契諾為條件的權利,二零 二二年修訂特別闡明,只有實體須於報 告期末或之前遵守的契諾,才會影響實 體將負債遞延至報告日期後至少十二個 月結算的權利,即使契諾的遵守情況僅 在報告日期後評估。二零二二年修訂本 亦訂明,實體於報告日期後必須遵守的 契諾(即未來契諾)不會影響負債於報告 日期的流動或非流動分類。然而,如果 實體延期結算負債的權利須取決於實體 在報告期後十二個月內是否遵守契諾, 則實體應披露相關資料,以使財務報表 使用者能夠了解在報告期後十二個月內 償還負債之風險。此將包括有關契諾、 相關負債的賬面值以及表明實體可能難 以遵守契諾的事實和情況(如有)。

根據過渡規定,本集團已對負債分類為 流動或非流動追溯應用新會計政策。於 本年度應用修訂並無對綜合財務報表產 生重大影響。



# 2. APPLICATION OF NEW AND AMENDMENTS TO HONG KONG FINANCIAL REPORTING STANDARDS ("HKFRSs") (continued)

## New and amendments to HKFRSs in issue but not yet effective

The Group has not early applied the following new and amendments to HKFRSs that have been issued but are not yet effective:

Amendments to HKFRS 9 and HKFRS 7

Amendments to the Classification and Measurement of Financial

Instruments<sup>3</sup>

Amendments to HKFRS 9 and HKFRS 7

Contracts Referencing Nature-Dependent Electricity<sup>3</sup>

Amendments to HKFRS 10 and HKAS 28

Sale or Contribution of Assets between an Investor and its Associate or Joint Venture<sup>1</sup>

Amendments to HKFRS Accounting Standards

Annual Improvements to HKFRS
Accounting Standards – Volume 113

Amendments to HKAS 21

Lack of Exchangeability<sup>2</sup>

HKFRS 18

Presentation and Disclosure in Financial Statements<sup>4</sup>

- <sup>1</sup> Effective for annual periods beginning on or after a date to be determined.
- <sup>2</sup> Effective for annual periods beginning on or after 1 January 2025.
- Effective for annual periods beginning on or after 1 January 2026.
- <sup>4</sup> Effective for annual periods beginning on or after 1 January 2027.

Except for the new and amendments to HKFRSs mentioned below, the Directors anticipate that the application of all new and amendments to HKFRSs will have no material impact on the consolidated financial statements in the foreseeable future.

#### 2. 應用新訂及經修訂香港 財務申報準則(「香港財 務申報準則」)(續)

#### 已頒佈但尚未生效之新訂及經修 訂香港財務申報準則

本集團並無提早應用下列已頒佈但尚未 生效之新訂及經修訂香港財務申報準 則:

香港財務申報準則 第9號及香港財務 金融工具的分類及 計量(修訂本)<sup>3</sup>

申報準則第7號(修訂本)

香港財務申報準則 第9號及香港財務 涉及依賴自然產生 電力的合約<sup>3</sup>

申報準則第7號 (修訂本)

準則第28號

香港財務申報準則 第10號及香港會計 投資者與其聯營公司 或合營公司之間之 資產出售或投入<sup>1</sup>

(修訂本)

香港財務申報準則 會計準則(修訂本)

香港財務申報準則 會計準則的年度

缺乏可兑換性2

改進-第11巻3

香港會計準則

第21號(修訂本)

香港財務申報準則第 財務報表的呈列及

18號 披露4

- <sup>2</sup> 於二零二五年一月一日或之後開始之年 度期間生效。
- 3 於二零二六年一月一日或之後開始之年 度期間生效。
- 4 於二零二七年一月一日或之後開始之年 度期間生效。

除下文所述新訂及經修訂香港財務申報 準則外,董事預期應用所有新訂及經修 訂香港財務申報準則於可見將來不會對 綜合財務報表構成重大影響。



# 2. APPLICATION OF NEW AND AMENDMENTS TO HONG KONG FINANCIAL REPORTING STANDARDS ("HKFRSs") (continued)

New and amendments to HKFRSs in issue but not yet effective (continued)

### HKFRS 18 "Presentation and Disclosure in Financial Statements"

HKFRS 18 "Presentation and Disclosure in Financial Statements" ("HKFRS 18"), which sets out requirements on presentation and disclosures in financial statements, will replace HKAS 1 "Presentation of Financial Statements" ("HKAS 1"). This new HKFRS Accounting Standard, while carrying forward many of the requirements in HKAS 1, introduces new requirements to present specified categories and defined subtotals in the statement of profit or loss; provide disclosures on management-defined performance measures in the notes to the financial statements and improve aggregation and disaggregation of information to be disclosed in the financial statements. In addition, some HKAS 1 paragraphs have been moved to HKAS 8 "Accounting Policies, Changes in Accounting Estimates and Errors" and HKFRS 7 "Financial Instruments: Disclosures". Minor amendments to HKAS 7 "Statement of Cash Flows" and HKAS 33 "Earnings per Share" are also made.

HKFRS 18, and amendments to other standards, will be effective for annual periods beginning on or after 1 January 2027, with early application permitted. The application of the new standard is expected to affect the presentation of the statement of profit or loss and disclosures in the future financial statements. The Group is in the process of assessing the detailed impact of HKFRS 18 on the Group's consolidated financial statements.

#### 2. 應用新訂及經修訂香港 財務申報準則(「香港財 務申報準則」)(續)

已頒佈但尚未生效之新訂及經修 訂香港財務申報準則(續)

香港財務申報準則第**18**號「財務報表的 呈列及披露 |

香港財務申報準則第18號「財務報表的 呈列及披露」(「香港財務申報準則第18 號」)載列有關財務報表呈列及披露的規 定,將取代香港會計準則第1號「財務 報表的呈列 | (「香港會計準則第1號 |)。 此項新訂香港財務申報準則會計準則沿 用香港會計準則第1號中的多項規定, 同時亦引入新規定,要求於損益表中呈 列指定類別及界定小計; 在財務報表附 註中披露管理層界定的績效計量,以及 改進財務報表中所披露資料的匯總及分 類。此外,香港會計準則第1號的若干 段落已移至香港會計準則第8號「會計政 策、會計估計變動及差錯」及香港財務 申報準則第7號「金融工具:披露」。香 港會計準則第7號「現金流量表 | 及香港 會計準則第33號「每股盈利 | 亦作出輕微 修訂。

香港財務申報準則第18號及其他準則的修訂本將於二零二七年一月一日或之後開始的年度期間生效,並允許提前應用。預期應用該新準則將會影響日後財務報表中損益表的呈列及披露。本集團正在評估香港財務申報準則第18號對本集團綜合財務報表的詳細影響。



# 3. BASIS OF PREPARATION OF CONSOLIDATED FINANCIAL STATEMENTS AND MATERIAL ACCOUNTING POLICY INFORMATION

## 3.1 Basis of preparation of consolidated financial statements

The consolidated financial statements have been prepared in accordance with HKFRSs issued by the HKICPA. For the purpose of preparation of the consolidated financial statements, information is considered material if such information is reasonably expected to influence decisions made by primary users. In addition, the consolidated financial statements include applicable disclosures required by the Rules Governing the Listing of Securities on the Stock Exchange ("Listing Rules") and by the Hong Kong Companies Ordinance.

### 3.2 Material accounting policy information Basis of consolidation

The consolidated financial statements incorporate the financial statements of the Company and entities controlled by the Company and its subsidiaries. Control is achieved when the Company:

- has power over the investee;
- is exposed, or has rights, to variable returns from its involvement with the investee; and
- has the ability to use its power to affect its returns.

The Group reassesses whether or not it controls an investee if facts and circumstances indicate that there are changes to one or more of the three elements of control listed above.

# 綜合財務報表編製基準及重大會計政策資料

#### 3.1 綜合財務報表編製基準

綜合財務報表乃按香港會計師公會頒佈的香港財務申報準則編, 製。就編製綜合財務報表而言, 倘有關資料可合理預期將會影響 主要使用者之決定,則該等資報 被視為重要。此外,綜合財務報 表亦遵守香港聯合交易所有限公 表於遵守香港則(「上市規則」)及 香港公司條例的適用披露規定。

#### 3.2 重大會計政策資料 綜合賬目基準

綜合財務報表包括本公司及由本公司及其附屬公司控制之實體之 財務報表。當本公司符合以下情 況,即取得控制權:

- 有權控制被投資方;
- 因其參與被投資方業務 而對可變回報承擔風險 或享有權利:及
- 有能力以其權力影響其 回報。

倘有事實及情況顯示上列三項控 制權條件之其中一項或多項有 變,本集團會重新評估其是否控 制被投資方。



# 3. BASIS OF PREPARATION OF CONSOLIDATED FINANCIAL STATEMENTS AND MATERIAL ACCOUNTING POLICY INFORMATION

(continued

### 3.2 Material accounting policy information (continued) Basis of consolidation (continued)

Consolidation of a subsidiary begins when the Group obtains control over the subsidiary and ceases when the Group loses control of the subsidiary. Specifically, income and expenses of a subsidiary acquired or disposed of during the year are included in the consolidated statement of profit or loss from the date the Group gains control until the date when the Group ceases to control the subsidiary.

Profit or loss and each item of other comprehensive income are attributed to the owners of the Company and to the non-controlling interests. Total comprehensive income of subsidiaries is attributed to the owners of the Company and to the non-controlling interests even if this results in the non-controlling interests having a deficit balance.

All intragroup assets and liabilities, equity, income, expenses and cash flows relating to transactions between the members of the Group are eliminated in full on consolidation.

Non-controlling interests in subsidiaries are presented separately from the Group's equity therein, which represent present ownership interests entitling their holders to a proportionate share of net assets of the relevant subsidiaries upon liquidation.

#### 3. 綜合財務報表編製基準 及重大會計政策資料(續)

#### 3.2 重大會計政策資料(續) 綜合賬目基準(續)

當本集團取得附屬公司之控制權,便將該附屬公司綜合入賬;當本集團失去附屬公司之控制權,便停止將該附屬公司綜合入賬。具體而言,年內收購或出會於屬公司之收入及支出會於高之中屬公司之收入及支出會於合損益表,直至本集團對該附屬公司之控制權終止當日為止。

損益及其他全面收益的各個項目 乃歸屬於本公司持有人及非控股 權益。附屬公司的全面收益總額 乃歸屬於本公司持有人及非控股 權益,即使此舉會導致非控股權 益產生虧絀結餘。

有關本集團成員公司間交易之所 有集團內公司間之資產及負債、 權益、收入、開支及現金流量已 於綜合賬目時全數對銷。

於附屬公司非控股權益獨立於本 集團股權呈列,其代表現時擁有 權權益,持有人藉此有權於有關 附屬公司清盤時按比例分佔資產 淨值。



# 3. BASIS OF PREPARATION OF CONSOLIDATED FINANCIAL STATEMENTS AND MATERIAL ACCOUNTING POLICY INFORMATION

(continued)

### 3.2 Material accounting policy information (continued) Revenue from contracts with customers

The Group recognises revenue when (or as) a performance obligation is satisfied, i.e. when "control" of the goods or services underlying the particular performance obligation is transferred to the customer.

A performance obligation represents a good or service (or a bundle of goods or services) that is distinct or a series of distinct goods or services that are substantially the same.

Control is transferred over time and revenue is recognised over time by reference to the progress towards complete satisfaction of the relevant performance obligation if one of the following criteria is met:

- the customer simultaneously receives and consumes the benefits provided by the Group's performance as the Group performs;
- the Group's performance creates or enhances an asset that the customer controls as the Group performs; or
- the Group's performance does not create an asset with an alternative use to the Group and the Group has an enforceable right to payment for performance completed to date.

Otherwise, revenue is recognised at a point in time when the customer obtains control of the distinct good or service.

#### 3. 綜合財務報表編製基準 及重大會計政策資料(續)

#### 3.2 重大會計政策資料(續) 客戶合約收益

本集團於履行履約義務時(或就此)確認收益,即與特定履約義 務相關的貨品或服務的「控制權」 轉移予客戶時確認收益。

履約責任指一項明確貨品或服務 (或一批貨品或服務)或一系列大 致相同之明確貨品或服務。

倘符合下列其中一項標準,貨品或服務的控制權在一段時間內轉移,而我們會按一段時間內已完成相關履約責任的進度確認收益:

- 客戶同時收取及耗用由本集團履約所帶來的利益;
- 本集團履約導致創建或 提升於本集團履約時由 客戶控制的資產;或
- ◆ 本集團履約並無產生對 本集團有替代用途的資 產,且本集團可享有強 制執行權,以收回至今 已履約部分的款項。

否則,收益於客戶獲得明確商品 或服務的控制權時確認。



# 3. BASIS OF PREPARATION OF CONSOLIDATED FINANCIAL STATEMENTS AND MATERIAL ACCOUNTING POLICY INFORMATION

(continued)

### 3.2 Material accounting policy information (continued) Revenue from contracts with customers (continued)

Rental income from property investment will be accounted for in accordance with HKFRS 16 "Lease" ("HKFRS 16"), whereas dividend income and interest income from investments will be accounted for in accordance with HKFRS 9 "Financial Instruments" ("HKFRS 9").

A contract liability represents the Group's obligation to transfer goods or services to a customer for which the Group has received consideration (or an amount of consideration is due) from the customer.

Over time revenue recognition: measurement of progress towards complete satisfaction of a performance obligation Output method

The progress towards complete satisfaction of a performance obligation is measured based on output method, which is to recognise revenue on the basis of direct measurements of the value of the goods or services transferred to the customer to date relative to the remaining goods or services promised under the contract, that best depict the Group's performance in transferring control of goods or services.

#### Investment properties

Investment properties are properties held to earn rentals and/ or for capital appreciation.

Investment properties are initially measured at cost, including any directly attributable expenditure. Subsequent to initial recognition, investment properties are measured at fair value, adjusted to exclude any prepaid or accrued operating lease income.

Gains or losses arising from changes in the fair value of investment properties are included in profit or loss for the period in which they arise.

#### 3. 綜合財務報表編製基準 及重大會計政策資料(續)

#### 3.2 重大會計政策資料(續) 客戶合約收益(續)

物業投資租賃收入將按照香港財務申報準則第16號「租賃」(「香港財務申報準則第16號」)入賬,其中投資的股息收入及利息收入將根據香港財務申報準則第9號「金融工具」(「香港財務申報準則第9號」)入賬。

合約負債指本集團向客戶轉讓本 集團已收取代價(或應自客戶收 取代價金額)的貨品或服務的責 任。

隨時間確認收益:計量完全履行 履約責任的進度

#### 產量法

完全履行履約責任之進度乃根據 產量法計量,即透過直接計量迄 今已轉讓予客戶的貨品或服務價 值,相對合約下承諾提供的餘下 貨品或服務價值確認收益,該方 法最能反映本集團於轉讓貨品或 服務控制權方面的履約情況。

#### 投資物業

投資物業乃持作賺取租金及/或 資本增值之物業。

投資物業乃初步按成本(包括直接應佔開支)計量。於初步確認後,投資物業按公平值計量,經調整至不包括任何預付或累計經營租賃收入。

投資物業公平值變動產生之盈虧 計入其產生期間之損益內。



# 3. BASIS OF PREPARATION OF CONSOLIDATED FINANCIAL STATEMENTS AND MATERIAL ACCOUNTING POLICY INFORMATION

(continued)

3.2 Material accounting policy information (continued) Investment properties (continued)

An investment property is derecognised upon disposal. Any gain or loss arising on derecognition of the property (calculated as the difference between the net disposal proceeds and the carrying amount of the asset) is included in profit or loss in the period in which the property is derecognised.

#### Cash and cash equivalents

Cash and cash equivalents presented on the consolidated statement of financial position include:

- (a) cash, which comprises of cash on hand and demand deposits; and
- (b) cash equivalents, which comprises of short-term (generally with original maturity of three months or less), highly liquid investments that are readily convertible to a known amount of cash and which are subject to an insignificant risk of changes in value. Cash equivalents are held for the purpose of meeting short-term cash commitments rather than for investment or other purposes.

#### 3. 綜合財務報表編製基準 及重大會計政策資料(續)

#### 3.2 重大會計政策資料(續) 投資物業(續)

投資物業於出售時終止確認。因 取消確認物業而產生之任何盈虧 (以出售所得款項淨額與該項資 產之賬面值兩者之差額計算)計 入該物業取消確認之期間之損 益。

#### 現金及現金等價物

綜合財務狀況表內呈列的現金及 現金等價物包括:

- (a) 現金,包括手頭現金及 活期存款;及
- (b) 現金等價物,包括可隨 時轉換為已知數額現金 且價值變動風險較少之 短期(原到期時間一般不 超過三個月)高流動性投 資。現金等價物乃為滿 足短期現金承擔而非投 資或其他目的而持有。



# 3. BASIS OF PREPARATION OF CONSOLIDATED FINANCIAL STATEMENTS AND MATERIAL ACCOUNTING POLICY INFORMATION

(continued

### 3.2 Material accounting policy information (continued) Inventories

Inventories are stated at the lower of cost and net realisable value. Cost of inventories are determined on a weighted average method. Net realisable value represents the estimated selling price for inventories less all estimated costs of completion and costs necessary to make the sale. Costs necessary to make the sale include incremental costs directly attributable to the sale and non-incremental costs which the Group must incur to make the sale.

#### Properties held for development

Properties held for development which are intended to be sold upon completion of development are classified as current assets. Except for the leasehold land element which is measured at cost model in accordance with the accounting policies of right-of-use assets, properties held for development are carried at the lower of cost and net realisable value. Cost is determined on a specific identification basis including allocation of the related development expenditure incurred and where appropriate, borrowing costs capitalised. Net realisable value represents the estimated selling price for the properties less estimated cost to completion and costs necessary to make the sale. Costs necessary to make the sale include incremental costs directly attributable to the sale and non-incremental costs which the Group must incur to make the sale.

#### Property, plant and equipment

Property, plant and equipment are tangible assets that are held for use in the production or supply of goods or services, or for administrative purpose (other than property, plant and equipment under construction as described below). Property, plant and equipment are stated in the consolidated statement of financial position at cost less subsequent accumulated depreciation and subsequent accumulated impairment losses, if any.

#### 3. 綜合財務報表編製基準 及重大會計政策資料(續)

### 3.2 重大會計政策資料(續)

存貨按成本或可變現淨值兩者中 之較低者入帳。存貨成本按加權 平均法計算。可變現淨值指存貨 估計售價減估計完成所需之全部 成本以及銷售所需之成本。促成 銷售所需的成本包括銷售直接應 佔的增量成本和本集團為進行銷 售而必須產生的非增量成本。

#### 待發展物業

#### 物業、廠房及設備

物業、廠房及設備為持作用於生產或供應貨品或服務或作行政用途的有形資產(但不包括下文所述在建物業、廠房及設備)。物業、廠房及設備及設備乃按成本減其後累計折舊及任何累計減值虧損(如有)在綜合財務狀況表列賬。



# 3. BASIS OF PREPARATION OF CONSOLIDATED FINANCIAL STATEMENTS AND MATERIAL ACCOUNTING POLICY INFORMATION

(continued

### 3.2 Material accounting policy information (continued) Property, plant and equipment (continued)

Property, plant and equipment in the course of construction for production, supply or administrative purposes are carried at cost, less any recognised impairment loss. Costs include any costs directly attributable to bringing the asset to the location and condition necessary for it to be capable of operating in the manner intended by management, including costs of testing whether the related assets is functioning properly and, for qualifying assets, borrowing costs capitalised in accordance with the Group's accounting policy.

Artwork are stated at cost less impairment loss, if any. No depreciation is provided as the artwork are held primarily for office aesthetics with no intention to sell and are high value paintings, with indefinite useful lives and estimated residual values of not less than their costs.

Depreciation is recognised so as to write off the cost of assets (other than artwork and property, plant and equipment under construction) less their residual values over their estimated useful lives using the straight-line method. The estimated useful lives, residual values and depreciation method are reviewed at the end of each reporting period, with the effect of any changes in estimate accounted for on a prospective basis.

An item of property, plant and equipment is derecognised upon disposal or when no future economic benefits are expected to arise from the continued use of the asset. Any gain or loss arising on the disposal or retirement of an item of property, plant and equipment is determined as the difference between the sales proceeds and the carrying amount of the asset and is recognised in profit or loss.

# 3. 綜合財務報表編製基準及重大會計政策資料(續)

#### 3.2 重大會計政策資料(續) 物業、廠房及設備(續)

為生產、供應或行政目的而在建 的物業、廠房及設備按成本減任 何已確認減值虧損列賬。成本包 括使資產達到能夠按照管理層擬 定的方式開展經營所必要的位 及條件而直接產生的任何成本, 包括測試有關資產是否正常運作 的成本,就合資格資產而言,還 包括根據本集團會計政策資本化 的借貸成本。

藝術品按成本減去減值虧損(如有)入賬。由於藝術品主要用作裝飾辦公室,我們無意出售,藝術品屬使用年期無限長的高價油畫,其估計剩餘價值不低於成本,因此毋須計提折舊。

資產(不包括藝術品以及在建物業、廠房及設備)之折舊乃減去剩餘價值後,根據其估計可使用年期,以直線法撇銷其成本予以確認。估計可使用年期、剩餘價值及折舊方法於各報告期間結束當日予以檢討,估計如有任何變動,其影響在日後入賬。

物業、廠房及設備項目於出售或 預期持續使用該資產不會產生未 來經濟利益時終止確認。因出售 或終止使用物業、廠房及設備項 目而產生的任何收益或虧損按出 售所得款項及資產賬面值之間的 差額釐定並於損益內確認。



# 3. BASIS OF PREPARATION OF CONSOLIDATED FINANCIAL STATEMENTS AND MATERIAL ACCOUNTING POLICY INFORMATION

(continued)

### 3.2 Material accounting policy information (continued) Leases

The Group assesses whether a contract is or contains a lease based on the definition under HKFRS 16 at inception of the contract. Such contract will not be reassessed unless the terms and conditions of the contract are subsequently changed.

The Group as a lessor Classification and measurement of leases Leases for which the Group is a lessor are classified as operating leases.

Rental income from operating leases is recognised in profit or loss on a straight-line basis over the term of the relevant lease agreement. Initial direct costs incurred in negotiating and arranging an operating lease are added to the carrying amount of the leased asset, and such costs are recognised as an expense on a straight-line basis over the lease term except for investment properties measured under fair value model.

Rental income which is derived from the Group's ordinary course of business are presented as revenue.

# 3. 綜合財務報表編製基準及重大會計政策資料(續)

#### 3.2 重大會計政策資料(續) 租賃

本集團根據香港財務申報準則第 16號之定義於合約開始時評估 合約是否屬租賃或包含租賃。除 非合約的條款及條件其後出現變 動,否則有關合約將不予重新評 估。

本集團作為出租人 租賃的分類及計量 本集團作為出租人的租賃分類為 經營租賃。

經營租賃的租金收益乃按相關租 約協議年期以直線法於損益內確 認。磋商及安排經營租賃過程中 產生的初始直接成本計入租賃資 產的賬面值,有關成本於租期內 按直線法確認為開支,按公平值 模式計量的投資物業除外。

本集團日常業務過程中產生的租 賃收入呈列為營業額。



# 3. BASIS OF PREPARATION OF CONSOLIDATED FINANCIAL STATEMENTS AND MATERIAL ACCOUNTING POLICY INFORMATION

(continued

### 3.2 Material accounting policy information (continued) Foreign currencies

In preparing the financial statements of each individual group entity, transactions in currencies other than the functional currency of that entity (foreign currencies) are recognised at the rates of exchanges prevailing on the dates of the transactions. At the end of the reporting period, monetary items denominated in foreign currencies are retranslated at the rates prevailing at that date. Non-monetary items carried at fair value that are denominated in foreign currencies are retranslated at the rates prevailing on the date when the fair value was determined. When a fair value gain or loss on a non-monetary item is recognised in profit or loss, any exchange component of that gain or loss is also recognised in profit or loss. When a fair value gain or loss on a nonmonetary item is recognised in other comprehensive income, any exchange component of that gain or loss is also recognised in other comprehensive income. Non-monetary items that are measured in terms of historical cost in a foreign currency are not retranslated.

Exchange differences arising on the settlement of monetary items, and on the retranslation of monetary items, are recognised in profit or loss in the period in which they arise.

For the purposes of presenting the consolidated financial statements, the assets and liabilities of the Group's operations are translated into the presentation currency of the Group (i.e. HK\$) using exchange rates prevailing at the end of the reporting period. Income and expenses items are translated at the average exchange rates for the year, unless exchange rates fluctuate significantly during the year, in which case the exchange rates at the date of transactions are used. Exchange differences arising, if any, are recognised in other comprehensive income and accumulated in equity under the heading of translation reserve (attributed to non-controlling interests as appropriate).

Such exchange differences accumulated in the translation reserve are not reclassified to profit or loss subsequently.

#### 3. 綜合財務報表編製基準 及重大會計政策資料(續)

### 3.2 重大會計政策資料(續) 外幣

編製各個別集團實體之財務報表 時,以該實體之功能貨幣以外的 貨幣(外幣)進行之交易乃按於交 易日期當時之匯率確認。於報告 期間結束當日,以外幣列值之貨 幣項目以該日之匯率重新匯兑。 按公平值列賬目按外幣列值之非 貨幣項目乃按釐定公平值當日匯 率重新匯兑。當非貨幣項目的公 平值收益或虧損於損益中確認 時,該收益或虧損的任何匯兑部 分亦於損益中確認。當非貨幣項 目的公平值收益或虧損於其他全 面收益中確認時,該收益或虧損 的任何匯兑部分亦於其他全面收 益中確認。以外幣按歷史成本計 量之非貨幣項目不予重新匯兑。

因結算貨幣項目及重新換算貨幣 項目之匯兑差額乃於產生期間內 於損益確認。

就呈列綜合財務報表而言,本集 團業務之資產及負債均按報告期 間結束當日匯率匯兑為本集團之 呈報貨幣(即港元)。收入及開 項目乃按年內平均匯率匯兑,惟 倘年內匯率出現大幅波動,所產生 用交易日期的匯率換算。所產生 歷兑差額(如有)於其他全面收 確認,並於權益以匯兑儲備名目 (歸入非控股權益(如適用))累 計。

於換算儲備累計的匯兑差額其後 不會重新分類至損益。



# 3. BASIS OF PREPARATION OF CONSOLIDATED FINANCIAL STATEMENTS AND MATERIAL ACCOUNTING POLICY INFORMATION

(continued

### 3.2 Material accounting policy information (continued) Borrowing costs

Borrowing costs directly attributable to construction of property, plant and equipment, which are assets that necessarily take a substantial period of time to get ready for their intended use or sales, are added to the cost of those assets until such time as the assets are substantially ready for their intended use or sale.

Any specific borrowing that remain outstanding after the related asset is ready for its intended use or sale is included in the general borrowing pool for calculation of capitalisation rate on general borrowings.

All other borrowing costs are recognised in profit or loss in the period in which they are incurred.

#### Retirement benefit costs

Payments to defined contribution retirement benefit plans, state-managed retirement benefit schemes and the Mandatory Provident Fund Schemes are recognised as an expense when employees have rendered service entitling them to the contributions.

For Long Service Payment ("LSP") obligation, the Group accounts for the employer MPF contributions expected to be offset as a deemed employee contribution towards the LSP obligation in terms of HKAS 19.93(a) and it is measure on a net basis. The estimated amount of future benefit is determined after deducting the negative service cost arising from the accrued benefits derived from the Group's MPF contributions that have been vested with employees, which are deemed to be contributions from the relevant employees.

#### 3. 綜合財務報表編製基準 及重大會計政策資料(續)

#### 3.2 重大會計政策資料(續) 借貸成本

與建造物業、廠房及設備(需一段長時間方可作擬定用途或可供銷售的資產)直接有關之借貸成本均加至該等資產之成本,直至該等資產大致可作其擬定用途或可供銷售為止。

待有關資產可作擬定用途或可供 銷售後,仍未償還的特定借貸計 入總借貸池,以計算總借貸的資 本化率。

所有其他借貸成本均於產生期間 於損益中確認。

#### 退休福利成本

向定額供款退休福利計劃、國家 管理退休福利計劃及強積金計劃 支付之供款均於僱員提供服務致 使其有權獲得有關供款時以開支 形式確認。

就長期服務金(「長期服務金」)責任而言,本集團根據香港會計準則第19.93(a)條將預期可抵銷的僱主強積金供款,入賬為視作僱員對長期服務金責任的供款,按淨值基準計量。未來福利的估計金額乃經扣除僱員獲歸屬的本集團強積金供款產生的應計福等 產生的負服務成本後釐定,該等供款被視為有關僱員的供款。



# 3. BASIS OF PREPARATION OF CONSOLIDATED FINANCIAL STATEMENTS AND MATERIAL ACCOUNTING POLICY INFORMATION

(continued)

### 3.2 Material accounting policy information (continued) Short-term employee benefits

Short-term employee benefits are recognised at the undiscounted amount of the benefits expected to be paid as and when employees rendered the services. All short-term employee benefits are recognised as an expense unless another HKFRS requires or permits the inclusion of the benefit in the cost of an asset.

A liability is recognised for benefits accruing to employees (such as wages and salaries and annual leave) after deducting any amount already paid.

#### **Share-based payments**

Equity-settled share-based payments

Share options granted to the Directors and employees of the Group

Equity-settled share-based payments to employees and others providing similar services are measured at the fair value of the equity instruments at the grant date.

The fair value of the equity-settled share-based payments determined at the grant date without taking into consideration all non-market vesting conditions is expensed on a straight-line basis over the vesting period, based on the Group's estimate of equity instruments that will eventually vest, with a corresponding increase in share-based payments reserve.

For share options that vest immediately at the date of grant, the fair value of the share options granted is expensed immediately to profit or loss.

#### 3. 綜合財務報表編製基準 及重大會計政策資料(續)

### 3.2 重大會計政策資料(續) 短期僱員福利

短期僱員福利在僱員提供服務期間按預期就服務所支付的福利未 折現金額確認。所有短期僱員福 利確認為開支,除非另一項香港 財務申報準則規定或許可將福利 計入資產成本中。

僱員就工資、薪金及年假應計之 福利在扣減任何已付金額後確認 為負債。

#### 股份形式付款

以權益結算的股份形式付款 授予本集團董事及僱員之購股權

給予僱員的以權益結算的股份形式付款以及提供的其他類似服務 按授出日期權益工具之公平值計量。

於授出日期不計及所有非市場歸屬條件而釐定的以股份形式付款的公平值於歸屬期內根據本集團對最終將會歸屬之股權工具之估計,按直線法支銷,且於股份形式付款儲備中作相應增加。

就於授出日期即時歸屬的購股權 而言,已獲授購股權的公平值即 時於損益支銷。



# 3. BASIS OF PREPARATION OF CONSOLIDATED FINANCIAL STATEMENTS AND MATERIAL ACCOUNTING POLICY INFORMATION

(continued

### 3.2 Material accounting policy information (continued) Taxation

Income tax expense represents the sum of current and deferred income tax expense.

The tax currently payable is based on taxable profit for the year. Taxable profit differs from profit before taxation because of income or expense that are taxable or deductible in other years and items that are never taxable or deductible. The Group's liability for current tax is calculated using tax rates that have been enacted or substantively enacted by the end of the reporting period.

Deferred tax is recognised on temporary differences between the carrying amounts of assets and liabilities in the consolidated financial statements and the corresponding tax bases used in the computation of taxable profit. Deferred tax liabilities are generally recognised for all taxable temporary differences. Deferred tax assets are generally recognised for all deductible temporary difference to the extent that it is probable that taxable profits will be available against which deductible temporary differences can be utilised. Such deferred tax assets and liabilities are not recognised if the temporary difference arises from the initial recognition (other than in a business combination) of assets and liabilities in a transaction that affects neither the taxable profit nor the accounting profit and at the time of the transaction does not give rise to equal taxable and deductible temporary differences. In addition, deferred tax liabilities are not recognised if the temporary difference arises from the initial recognition of goodwill.

#### 3. 綜合財務報表編製基準 及重大會計政策資料(續)

#### 3.2 重大會計政策資料(續) 税項

所得税開支指即期及遞延所得税 開支之總和。

現時應繳稅項乃按本年度應課稅 溢利計算。基於其他年度應課稅 或可扣稅的收入或開支項目,以 及毋須課稅或扣稅項目,因此應 課稅溢利與除稅前溢利不同。本 集團即期稅項負債乃按報告期間 結束當日已頒佈或實際已頒佈之 稅率計算。

遞延税項乃根據綜合財務報表資 產及負債賬面值與計算應課稅溢 利所採用相應税基間之臨時差額 確認。遞延税項負債通常會就所 有應課税暫時差額確認。遞延税 項負債一般會就所有應課税臨時 差額確認,而遞延税項資產一般 在可能出現可利用臨時差額扣稅 之應課税溢利時就所有可扣減臨 時差額確認。因業務合併以外交 易初步確認資產及負債且不影響 應課税溢利亦不影響會計溢利而 引致之臨時差額,則不會確認該 等遞延税項資產及負債,且於交 易時不會產生等額應課稅及可抵 扣暫時差額。此外,不會就因初 步確認商譽而引致之臨時差額確 認遞延税項負債。



# 3. BASIS OF PREPARATION OF CONSOLIDATED FINANCIAL STATEMENTS AND MATERIAL ACCOUNTING POLICY INFORMATION

(continued)

### 3.2 Material accounting policy information (continued) Taxation (continued)

Deferred tax liabilities are recognised for taxable temporary differences associated with investments in subsidiaries, except where the Group is able to control the reversal of the temporary difference and it is probable that the temporary difference will not reverse in the foreseeable future. Deferred tax assets arising from deductible temporary differences associated with such investments are only recognised to the extent that it is probable that there will be sufficient taxable profits against which to utilise the benefits of the temporary differences and they are expected to reverse in the foreseeable future.

The carrying amount of deferred tax assets is reviewed at the end of each reporting period and reduced to the extent that it is no longer probable that sufficient taxable profits will be available to allow all or part of the asset to be recovered.

Deferred tax assets and liabilities are measured at the tax rates that are expected to apply in the period in which the liability is settled or the asset is realised, based on tax rate (and tax laws) that have been enacted or substantively enacted by the end of the reporting period.

For the purposes of measuring deferred tax for investment properties that are measured using the fair value model, the carrying amounts of such properties are presumed to be recovered entirely through sale, unless the presumption is rebutted. The presumption is rebutted when the investment property is depreciable and is held within a business model whose objective is to consume substantially all of the economic benefits embodied in the investment property over time, rather than through sale, except for freehold land, which is always presumed to be recovered entirely through sale.

The measurement of deferred tax liabilities and assets reflects the tax consequences that would follow from the manner in which the Group expects, at the end of the reporting period, to recover or settle the carrying amount of its assets and liabilities.

# 3. 綜合財務報表編製基準及重大會計政策資料(續)

### **3.2** 重大會計政策資料(續) 税項(續)

遞延税項負債乃按與於附屬公司 之投資有關之應課税臨時差額 確認,惟若本集團可控制臨時差額 有可見將來撥回之情況則除外 就確認該等投資之相關可扣減 時差額所產生之遞延税項資產應 時差額所產生之遞延税項資產應 時差額所產生之遞延税項資產應 就盈利而令暫時差額預期於可 見將來撥回之情況為限。

遞延税項資產之賬面值於各報告 期間結束當日作檢討,並在沒可 能會有足夠應課稅溢利收回全部 或部分資產時加以遞減。

根據報告期間結束當日已頒佈或 實際已頒佈之税率(及税法),遞 延税項資產及負債按負債清償或 資產變現期間預期適用之税率計 量。

就計量以公平值模式計量投資物業之遞延稅項而言,假定該等物質之態延稅項而言,假定該等物回,除非假定被駁回則另作的。當投資物業可予折舊,其目的,當投資物業可予折舊,其是隨時間耗用投資物業所包含透過光部分經濟利益(而並非透過光度)時,該假定被駁回,性與常被認為通過出售方能完全收回的永久產權土地除外。

遞延税項負債及資產之計量反映 本集團預期於報告期間結束當日 將出現的稅務後果,以收回資產 或清償負債之賬面值。



# 3. BASIS OF PREPARATION OF CONSOLIDATED FINANCIAL STATEMENTS AND MATERIAL ACCOUNTING POLICY INFORMATION

(continued)

### 3.2 Material accounting policy information (continued) Taxation (continued)

Deferred tax assets and liabilities are offset when there is a legally enforceable right to set off current tax assets against current tax liabilities and when they relate to income taxes levied to the same taxable entity by the same taxation authority.

Current and deferred tax are recognised in profit or loss.

#### **Financial instruments**

Financial assets and financial liabilities are recognised when the group entity becomes a party to the contractual provisions of the instrument. All regular way purchases or sales of financial assets are recognised and derecognised on a trade date basis. Regular way purchases or sales are purchases or sales of financial assets that require delivery of assets within the time frame established by regulation or convention in the market place.

Financial assets and financial liabilities are initially measured at fair value except for trade receivables arising from contracts with customers which are initially measured in accordance with HKFRS 15 "Revenue from contracts with customers" ("HKFRS 15"). Transaction costs that are directly attributable to the acquisition or issue of financial assets and financial liabilities (other than financial assets or financial liabilities at fair value through profit or loss ("FVTPL")) are added to or deducted from the fair value of the financial assets or financial liabilities, as appropriate, on initial recognition. Transaction costs directly attributable to the acquisition of financial assets or financial liabilities at FVTPL are recognised immediately in profit or loss.

#### 3. 綜合財務報表編製基準 及重大會計政策資料(續)

### **3.2** 重大會計政策資料(續) 税項(續)

與即期税項負債抵銷,且與同一 税務機關向同一税務實體徵收之 所得税有關時,則遞延税項資產 及負債可互相對銷。

即期及遞延税項於損益確認。

#### 具工癌金

當集團實體成為工具訂約條文之 訂約方時,確認金融資產及金融 負債。所有日常買賣之金融資產 於交易日確認及終止確認。日常 買賣之金融資產指須根據市場規 則或慣例訂立之時間內交收金融 資產之買賣。



# 3. BASIS OF PREPARATION OF CONSOLIDATED FINANCIAL STATEMENTS AND MATERIAL ACCOUNTING POLICY INFORMATION

(continued

### 3.2 Material accounting policy information (continued) Financial instruments (continued)

The effective interest method is a method of calculating the amortised cost of a financial asset or financial liability and of allocating interest income and interest expense over the relevant period. The effective interest rate is the rate that exactly discounts estimated future cash receipts and payments (including all fees and points paid or received that form an integral part of the effective interest rate, transaction costs and other premiums or discounts) through the expected life of the financial asset or financial liability, or, where appropriate, a shorter period, to the net carrying amount on initial recognition.

Interest income from debt instruments at fair value through other comprehensive income ("FVTOCI") and dividend income from equity instruments at FVTPL which are derived from the Group's ordinary course of business are presented as revenue. Interest income from bank balances and deposits are included in other income, gains and losses.

#### Financial assets

Classification and subsequent measurement of financial assets Financial assets that meet the following conditions are subsequently measured at amortised cost:

- the financial asset is held within a business model whose objective is to collect contractual cash flows;
   and
- the contractual terms give rise on specified dates to cash flows that are solely payments of principal and interest on the principal amount outstanding.

#### 3. 綜合財務報表編製基準 及重大會計政策資料(續)

## 3.2 重大會計政策資料(續) 金融工具(續)

實際利率法是一種計算金融資產或金融負債攤銷成本與相關期間分派利息收入及利息支出之方法。實際利率是於金融資產或金融負債的估計可使用年期或(如適用)更短期間將估計未來現或收入及付款(包括所有已付或已收並構成實際利率一部分之支援用、交易成本及其他溢價或折價)精確折現至初步確認時之賬面淨值之比率。

於本集團日常業務過程中來自按 公平值計入其他全面收益之債務 工具(「按公平值計入其他全面收 益」)的利息收入及來自按公平值 計入損益之權益工具的股息收入 呈列為收益。銀行結餘及存款利 息收入計入其他收入、收益及虧 捐。

#### 金融資產

金融資產的分類及後續計量 符合下列條件之金融資產其後按 攤銷成本計量:

- 持有金融資產的業務模式是以此收取合約現金流量為目標;及
- 合約條款規定,於特定 日期產生的現金流量僅 為對本金及未償還本金 的利息的支付。



# 3. BASIS OF PREPARATION OF CONSOLIDATED FINANCIAL STATEMENTS AND MATERIAL ACCOUNTING POLICY INFORMATION

(continued)

### 3.2 Material accounting policy information (continued) Financial instruments (continued)

Financial assets (continued)

Classification and subsequent measurement of financial assets (continued)

Debt instruments that meet the following conditions are subsequently measured at FVTOCI:

- the financial asset is held within a business model whose objective is achieved by both collecting contractual cash flows and selling the financial assets; and
- the contractual terms give rise on specified dates to cash flows that are solely payments of principal and interest on the principal amount outstanding.

All other financial assets are subsequently measured at EVTPL.

A financial asset is held for trading if:

- it has been acquired principally for the purpose of selling in the near term; or
- on initial recognition it is a part of a portfolio of identified financial instruments that the Group manages together and has a recent actual pattern of short-term profit-taking; or
- it is a derivative that is not designated and effective as a hedging instrument.

#### 3. 綜合財務報表編製基準 及重大會計政策資料(續)

## **3.2** 重大會計政策資料(續) 金融工具(續)

金融資產(續)

金融資產的分類及後續計量(續)

符合下列條件的債務工具隨後按公平值計入其他全面收益計量:

- 持有金融資產的業務模式同時以收取合同現金 流量及出售金融資產為目標:及
- 合約條款規定,於特定 日期產生的現金流量僅 為對本金及未償還本金 的利息的支付。

所有其他金融資產其後按公平值 計入損益計量。

倘符合以下條件,金額資產屬於 持作買賣:

- 購買時主要打算於近期 出售圖利;或
- 初始確認時,其作為本 集團統一管理的可識別 金融工具組合的一員, 近期該組合實質上呈現 短期獲利特徵:或
- 並非指定為有效對沖工 具的衍生工具。



# 3. BASIS OF PREPARATION OF CONSOLIDATED FINANCIAL STATEMENTS AND MATERIAL ACCOUNTING POLICY INFORMATION

(continued)

### 3.2 Material accounting policy information (continued) Financial instruments (continued)

Financial assets (continued)

Classification and subsequent measurement of financial assets (continued)

In addition, the Group may irrevocably designate a financial asset that are required to be measured at the amortised cost or FVTOCI as measured at FVTPL if doing so eliminates or significantly reduces an accounting mismatch.

#### (i) Amortised cost and interest income

Interest income is recognised using the effective interest method for financial assets measured subsequently at amortised cost and debt instruments subsequently measured at FVTOCI. Interest income is calculated by applying the effective interest rate to the gross carrying amount of a financial asset, except for financial assets that have subsequently become credit-impaired (see below). For financial assets that have subsequently become credit-impaired, interest income is recognised by applying the effective interest rate to the amortised cost of the financial asset from the next reporting period. If the credit risk on the credit-impaired financial instrument improves so that the financial asset is no longer credit-impaired, interest income is recognised by applying the effective interest rate to the gross carrying amount of the financial asset from the beginning of the reporting period following the determination that the asset is no longer creditimpaired.

#### 3. 綜合財務報表編製基準 及重大會計政策資料(續)

### 3.2 重大會計政策資料(續) 金融工具(續)

金融資產(續)

金融資產的分類及後續計量(續)

此外,如將符合以攤銷成本計量 或按公平值計入其他全面收益標 準的金融資產指定為按公平值計 入損益能消除或顯著減少會計錯 配,本集團可不可撤回地作出該 指定。

#### (i) 攤銷成本及利息收入

對於後續以攤銷成本計 量的金融資產及後續以 按公平值計入其他全面 收益計量的債務工具, 用實際利率法確認利息 收入。利息收入乃通過 將實際利率應用於金融 資產總賬面值計算,惟 其後出現信貸減值的金 融資產除外(見下文)。 就其後出現信貸減值的 金融資產而言,利息收 入自下個報告期起通過 對金融資產的攤銷成本 應用實際利率確認。倘 已發生信貸減值金融工 具的信貸風險得以改 善,使金融資產不再信 貸減值,利息收入通過 對釐定資產不再信貸減 值後的報告期初金融資 產的賬面總值應用實際 利率確認。



# 3. BASIS OF PREPARATION OF CONSOLIDATED FINANCIAL STATEMENTS AND MATERIAL ACCOUNTING POLICY INFORMATION

(continued

3.2 Material accounting policy information (continued) Financial instruments (continued)

Financial assets (continued)

Classification and subsequent measurement of financial assets (continued)

(ii) Debt instruments classified as at FVTOCI

Subsequent changes in the carrying amounts for debt instruments classified as at FVTOCI as a result of interest income calculated using the effective interest method are recognised in profit or loss. All other changes in the carrying amount of these debt instruments are recognised in other comprehensive income and accumulated under the heading of investment revaluation reserve. Impairment allowances are recognised in profit or loss with corresponding adjustment to other comprehensive income without reducing the carrying amounts of these debt instruments. When these debt instruments are derecognised, the cumulative gains or losses previously recognised in other comprehensive income are reclassified to profit or loss.

(iii) Financial assets at FVTPL

Financial assets that do not meet the criteria for being measured at amortised cost or FVTOCI or designated as FVTOCI are measured at FVTPL.

Financial assets at FVTPL are measured at fair value at the end of each reporting period, with any fair value gains or losses recognised in profit or loss. The net gain or loss recognised in profit or loss excludes any dividend or interest earned on the financial asset and is included in "Loss on fair value changes of equity instruments at FVTPL".

#### 3. 綜合財務報表編製基準 及重大會計政策資料(續)

3.2 重大會計政策資料(續) 金融工具(續)

金融資產(續)

金融資產(順) 金融資產的分類及後續計量(續)

(ii) 分類為按公平值計入其 他全面收益之債務工具

> 分類為按公平值計入其 他全面收益之債務工具 因使用實際利率法計算 的利息收入導致的分類 為按公平值計入其他全 面收益之債務工具的後 續賬面價值變動於損益 確認。該等債務工具賬 面價值的所有其他變動 於其他全面收益確認, 並於投資重估儲備下累 計。減值撥備於損益確 認,並對其他全面收益 作出相應調整,不減少 該等債務工具的賬面 值。當該等債務工具終 止確認時,早前於其他 全面收益確認的累計收 益或虧損重新分類至損 益。

(iii) 按公平值計入損益之金 融資產

> 按公平值計入損益之金 融資產如不符合按攤計 成本計量或按公平值計 入其他全面收益或收益 為按公平值計入工工 面收益,則按公平值計 入損益。



# 3. BASIS OF PREPARATION OF CONSOLIDATED FINANCIAL STATEMENTS AND MATERIAL ACCOUNTING POLICY INFORMATION

(continued)

### 3.2 Material accounting policy information (continued) Financial instruments (continued)

Financial assets (continued)

Impairment of financial assets and other items subject to impairment assessment under HKFRS 9

The Group performs impairment assessment under expected credit loss ("ECL") model on financial assets (including trade and other receivables, debt instruments at FVTOCI, amounts due from fellow subsidiaries, bills receivables and cash and cash equivalents) and financial guarantee contracts which are subject to impairment assessment under HKFRS 9. The amount of ECL is updated at each reporting date to reflect changes in credit risk since initial recognition.

Lifetime ECL represents the ECL that will result from all possible default events over the expected life of the relevant instrument. In contrast, 12-month ECL ("12m ECL") represents the portion of lifetime ECL that is expected to result from default events that are possible within 12 months after the reporting date. Assessments are done based on the Group's historical credit loss experience, adjusted for factors that are specific to the debtors, general economic conditions and an assessment of both the current conditions at the reporting date as well as the forecast of future conditions.

#### 3. 綜合財務報表編製基準 及重大會計政策資料(續)

## **3.2** 重大會計政策資料(續) 金融工具(續)

金融資產(續)

根據香港財務申報準則第9號進 行減值評估的金融資產及其他項 目之減值

本集團根據預期信貸虧損(「預期信貸虧損)「模式對按照香港財務申報準則第9號需接受減值部等的金融資產(包括貿易及其他應收賬款、按公平值計入其他全的收職款、按公平值計入其他全的收益之債務工具、應收及現金等價物)以及財務資虧與公司款項、應收票據以及現金合數。 建行減值評估。預期信貸配險的變化。 首次確認以來信貸風險的變化。

全期預期信貸虧損指將因相關工 具預計存續期內所有可能違約。 12個月預期信貸虧損(「12個月預期信貸虧損」)指預計因報告日 期信貸虧損」)指預計因報告日期 後12個月內可能出現的違制的一 時到的全期預期信貸虧損的一 部分。評估基於本集團的過往信 用損失經驗作出,並就債務人特 定因素、整體經濟狀況及報告日 期現行狀況的評估及未來狀況預 測而作出調整。



#### **BASIS OF PREPARATION OF** 3. CONSOLIDATED FINANCIAL STATEMENTS AND MATERIAL ACCOUNTING POLICY INFORMATION

(continued)

#### 3.2 Material accounting policy information (continued) Financial instruments (continued)

Financial assets (continued)

Impairment of financial assets and other items subject to impairment assessment under HKFRS 9 (continued)

The Group always recognises lifetime ECL for trade receivables. The ECL on those assets are assessed individually and/or collectively with appropriate groupings.

For all other instruments, the Group measures the loss allowance equal to 12m ECL, unless there has been a significant increase in credit risk since initial recognition, in which case the Group recognises lifetime ECL. The assessment of whether lifetime ECL should be recognised is based on significant increases in the likelihood or risk of a default occurring since initial recognition.

(i) Significant increase in credit risk

> In assessing whether the credit risk has increased significantly since initial recognition, the Group compares the risk of a default occurring on the financial instrument as at the reporting date with the risk of a default occurring on the financial instrument as at the date of initial recognition. In making this assessment, the Group considers both quantitative and qualitative information that is reasonable and supportable, including historical experience and forward-looking information that is available without undue cost or effort.

#### 綜合財務報表編製基準及重大會計政策資料(續) 3.

#### 3.2 重大會計政策資料(續) 金融工具(續)

金融資產(續)

根據香港財務申報準則第9號進 行減值評估的金融資產及其他項 目之減值(續)

本集團始終就貿易應收賬款確認 全期預期信貸虧損。該等資產的 預期信貸虧損進行單項評估及/ 或使用適當分組的組合評估。

就所有其他工具而言,本集團計 量等於12個月預期信貸虧損的 減值撥備,除非自初始確認起信 貸風險顯著增加,則本集團確認 全期預期信貸虧損。對是否應確 認全期預期信貸虧損的評估,基 於自初始確認起發生違約的可能 性或風險顯著增加。

信貸風險顯著增加 (i)

> 在評估自初始確認起信 貸風險是否顯著增加 時,本集團將金融工具 於報告日發生違約的風 險與金融工具於初始確 認日期發生違約的風險 進行比較。在作出本評 估時,本集團考慮合理 並有支持的定量及定性 資料,包括過往經驗及 無需付出不必要的額外 成本或努力即可獲得的 前瞻性信息。



#### **BASIS OF PREPARATION OF** CONSOLIDATED FINANCIAL STATEMENTS AND MATERIAL ACCOUNTING POLICY INFORMATION

(continued)

3.2 Material accounting policy information (continued) Financial instruments (continued)

Financial assets (continued)

Impairment of financial assets and other items subject to impairment assessment under HKFRS 9 (continued)

- (i) Significant increase in credit risk (continued) In particular, the following information is taken into account when assessing whether credit risk has increased significantly:
  - an actual or expected significant deterioration in the financial instrument's external (if available) or internal credit rating:
  - significant deterioration in external market indicators of credit risk, e.g. a significant increase in the credit spread, the credit default swap prices for the debtor;
  - existing or forecast adverse changes in business, financial or economic conditions that are expected to cause a significant decrease in the debtor's ability to meet its debt obligations;
  - an actual or expected significant deterioration in the operating results of the debtor;
  - an actual or expected significant adverse change in the regulatory, economic, or technological environment of the debtor that results in a significant decrease in the debtor's ability to meet its debt obligations.

#### 綜合財務報表編製基準及重大會計政策資料(續) 3.

3.2 重大會計政策資料(續) 金融工具(續)

金融資產(續)

根據香港財務申報準則第9號進 行減值評估的金融資產及其他項 目之減值(續)

- 信貸風險顯著增加(續) 具體而言,在評估信貸 風險有否顯著增加時考 慮以下信息:
  - 金融工具外部 (如有)或內部信 貸評級的實際或 預期的顯著轉 差;
  - 信貸風險的外部 市場指數顯著轉 差,如信貸息差 大幅上升、債務 人信貸違約掉期 價格顯著 上升;
  - 預期將導致債務 人履行其償債義 務的能力顯著下 降的業務、財務 或經濟狀況的現 有或預測的不利 變化;
  - 的實際或預期的 顯著轉差;
  - 導致債務人履行 其償債義務的 能力顯著下降的 債務人所處的監 管、經濟或技術 環境的實際或預 期的顯著不利變 化。



# 3. BASIS OF PREPARATION OF CONSOLIDATED FINANCIAL STATEMENTS AND MATERIAL ACCOUNTING POLICY INFORMATION

(continued)

3.2 Material accounting policy information (continued) Financial instruments (continued)

Financial assets (continued)

Impairment of financial assets and other items subject to impairment assessment under HKFRS 9 (continued)

(i) Significant increase in credit risk (continued) Irrespective of the outcome of the above assessment, the Group presumes that the credit risk has increased significantly since initial recognition when contractual payments are more than 30 days past due, unless the Group has reasonable and supportable information that demonstrates otherwise.

> Despite the foregoing, the Group assumes that the credit risk on a debt instrument has not increased significantly since initial recognition if the debt instrument is determined to have low credit risk at the reporting date. A debt instrument is determined to have low credit risk if (i) it has a low risk of default, (ii) the borrower has a strong capacity to meet its contractual cash flow obligations in the near term and (iii) adverse changes in economic and business conditions in the longer term may, but will not necessarily, reduce the ability of the borrower to fulfil its contractual cash flow obligations. The Group considers a debt instrument to have low credit risk when it has an internal or external credit rating of 'investment grade' as per globally understood definitions.

> For financial guarantee contracts, the date that the Group becomes a party to the irrevocable commitment is considered to be the date of initial recognition for the purposes of assessing impairment. In assessing whether there has been a significant increase in the credit risk since initial recognition for financial guarantee contracts, the Group considers the changes in the risk that the specified debtor will default on the contract.

# 3. 綜合財務報表編製基準及重大會計政策資料(續)

3.2 重大會計政策資料(續)

金融工具(續)

金融資產(續)

根據香港財務申報準則第9號進 行減值評估的金融資產及其他項 目之減值(續)

(i) 信貸風險顯著增加(續) 不論上述評估的結果如何,本集團假設當合的 付款已逾期超過30日, 則自初始確認起金融營 產信貸風險已顯著營 加,除非本集團有合理 和支持資料顯示並非如 此。

> 儘管存在 上述情況,倘 債務工具於報告日期只 具有低信貸風險,本集 團假設債務工具的信貸 風險自初始確認起並未 顯著增加。倘(i)其違約風 險偏低,(ii)借方有強大 能力於短期滿足其合約 現金流量責任,及(iii)較 長期的經濟及業務狀況 存在不利變動, 未必削 弱借方履行其合約現金 流量義務的能力,則債 務工具的信貸風險會被 釐定為偏低。當債務工 具的內部或外部信貸評 級為「投資級別」(按照全 球理解的釋義),則本集 團會視該債務工具的信 貸風險偏低。



# 3. BASIS OF PREPARATION OF CONSOLIDATED FINANCIAL STATEMENTS AND MATERIAL ACCOUNTING POLICY INFORMATION

(continued)

### 3.2 Material accounting policy information (continued) Financial instruments (continued)

Financial assets (continued)

Impairment of financial assets and other items subject to impairment assessment under HKFRS 9 (continued)

- (i) Significant increase in credit risk (continued) The Group regularly monitors the effectiveness of the criteria used to identify whether there has been a significant increase in credit risk and revises them as appropriate to ensure that the criteria are capable of identifying significant increase in credit risk before the amount becomes past due.
- (ii) Definition of default

For internal credit risk management, the Group considers an event of default occurs when information developed internally or obtained from external sources indicates that the debtor is unlikely to pay its creditors, including the Group, in full (without taking into account any collaterals held by the Group).

Irrespective of the above, the Group considers that default has occurred when a financial asset is more than 90 days past due unless the Group has reasonable and supportable information to demonstrate that a more lagging default criterion is more appropriate.

# 3. 綜合財務報表編製基準及重大會計政策資料(續)

## 3.2 重大會計政策資料(續) 金融工具(續)

金融資產(續)

根據香港財務申報準則第9號進 行減值評估的金融資產及其他項 目之減值(續)

- (i) 信貸風險顯著增加(續) 本集團定期監控用以確 定信貸風險是否顯著增 加的標準的有效性, 於適當時候作出修訂, 從而確保有關標準能夠 於款項逾期前確定信貸 風險顯著增加。
- (ii) 有關違約的定義

就內部信貸風險管理而言,本集團認為,倘若 內部生成或自外部來源 獲得的資料顯示債務人 不太可能向其債權人(包 括本集團)悉數付款(不 考慮本集團持有的任何 抵押品),則發生違約事 件。

無論上述情形如何,本 集團認為,倘若金融資 產逾期超過90日,則發 生違約事件,除非本集 團有合理有據資料能説 明更寬鬆的違約標準更 為合適,則作別論。



# 3. BASIS OF PREPARATION OF CONSOLIDATED FINANCIAL STATEMENTS AND MATERIAL ACCOUNTING POLICY INFORMATION

(continued)

### 3.2 Material accounting policy information (continued) Financial instruments (continued)

Financial assets (continued)

Impairment of financial assets and other items subject to impairment assessment under HKFRS 9 (continued)

- (iii) Credit-impaired financial assets
  A financial asset is credit-impaired when one or more events that have a detrimental impact on the estimated future cash flows of that financial asset have occurred. Evidence that a financial asset is credit-impaired includes observable data about the following events:
  - (a) significant financial difficulty of the issuer or the borrower;
  - (b) a breach of contract, such as a default or past due event;
  - (c) the lender(s) of the borrower, for economic or contractual reasons relating to the borrower's financial difficulty, having granted to the borrower a concession(s) that the lender(s) would not otherwise consider;
  - (d) it is becoming probable that the borrower will enter bankruptcy or other financial reorganisation; or
  - the disappearance of an active market for that financial asset because of financial difficulties.

# 3. 綜合財務報表編製基準及重大會計政策資料(續)

#### 3.2 重大會計政策資料(續)

金融工具(續)

金融資產(續)

根據香港財務申報準則第9號進 行減值評估的金融資產及其他項 目之減值(續)

- (iii) 信貸減值金融資產 當發生一項或多項對金 融資產估計未來現金流 量有不利影響之事件 時,金融資產出現信貸 減值。金融資產信貸減 值之證據包括以下可觀 察事件:
  - (a) 發行人或借款人 發生重大財務困 難;
  - (b) 違反合約,如違 約或逾期事件;
  - (c) 借款人之放款人 因與借款人有關 之經濟或合約原 因,向借款人授 出放款人在其他 情況下不會考 授出之優惠;
  - (d) 債務人很可能破 產或進行其他財 務重組:或
  - (e) 因財務困難,該 金融資產無法在 活躍市場繼續交 易。



# 3. BASIS OF PREPARATION OF CONSOLIDATED FINANCIAL STATEMENTS AND MATERIAL ACCOUNTING POLICY INFORMATION

(continued)

# 3.2 Material accounting policy information (continued) Financial instruments (continued)

Financial assets (continued)

Impairment of financial assets and other items subject to impairment assessment under HKFRS 9 (continued)

#### (iv) Write-off policy

The Group writes off a financial asset when there is information indicating that the counterparty is in severe financial difficulty and there is no realistic prospect of recovery, for example, when the counterparty has been placed under liquidation or has entered into bankruptcy proceedings. Financial assets written off may still be subject to enforcement activities under the Group's recovery procedures, taking into account legal advice where appropriate. A write-off constitutes a derecognition event. Any subsequent recoveries are recognised in profit or loss.

#### (v) Measurement and recognition of ECL

The measurement of ECL is a function of the probability of default, loss given default (i.e. the magnitude of the loss if there is a default) and the exposure at default. The assessment of the probability of default and loss given default is based on historical data and forward-looking information. Estimation of ECL reflects an unbiased and probability-weighted amount that is determined with the respective risks of default occurring as the weights. The Group has applied a practical expedient for the provision matrix in estimating ECL for its financial instruments. The provision matrix simplifies the calculation process by utilizing predetermined probabilities of default and loss given default assigned to different credit risk categories.

# 3. 綜合財務報表編製基準 及重大會計政策資料(續)

# 3.2 重大會計政策資料(續)

金融工具(續)

金融資產(續)

根據香港財務申報準則第9號進 行減值評估的金融資產及其他項 目之減值(續)

#### (iv) 撇銷政策

#### (v) 預期信貸虧損的計量及 確認

預期信貸虧損的計量取 決於違約概率、違約損 失率(即如存在違約時的 損失程度)及違約風險。 對違約概率及違約損失 率的評估基於歷史數據 和前瞻性信息。預期信 貸虧損的估計反映以發 生相關違約的風險為權 重的無偏概率加權金 額。本集團已就撥備矩 陣應用可行權宜方法, 以估計其金融工具的預 期信貸虧損。撥備矩陣 通過使用分配至不同信 貸風險類別的預定違約 概率及違約損失率來簡 化計算過程。



# 3. BASIS OF PREPARATION OF CONSOLIDATED FINANCIAL STATEMENTS AND MATERIAL ACCOUNTING POLICY INFORMATION

(continued

# 3.2 Material accounting policy information (continued) Financial instruments (continued)

Financial assets (continued)

Impairment of financial assets and other items subject to impairment assessment under HKFRS 9 (continued)

(v) Measurement and recognition of ECL (continued)

Generally, the ECL is the difference between all contractual cash flows that are due to the Group in accordance with the contract and the cash flows that the Group expects to receive, discounted at the effective interest rate determined at initial recognition.

For a financial guarantee contract, the Group is required to make payments only in the event of a default by the debtor in accordance with the terms of the instrument that is guaranteed. Accordingly, the ECL is the present value of the expected payments to reimburse the holder for a credit loss that it incurs less any amounts that the Group expects to receive from the holder, the debtor or any other party.

Lifetime ECL for certain trade receivables are considered on a collective basis taking into consideration past due information and relevant credit information such as forward-looking macroeconomic information.

For collective assessment, the Group takes into consideration the following characteristics when formulating the grouping:

- Past-due status;
- Nature, size and industry of debtors; and
- External credit ratings where available.

# 3. 綜合財務報表編製基準 及重大會計政策資料(續)

#### 3.2 重大會計政策資料(續)

金融工具(續)

金融資產(續)

根據香港財務申報準則第9號進 行減值評估的金融資產及其他項 目之減值(續)

(v) 預期信貸虧損的計量及 確認(續)

> 一般而言,預期信貸虧 損為本集團按初始確認 時產定的實際利率的 現,按照合約應收到的 所有合約現金流量與的 集團預計收到的所有 金流量之間的差額。

> 若干貿易應收款項之全 期預期信貸虧損是在綜 合考慮逾期信息和相關 信貸信息(如前瞻性宏觀 經濟信息)的基礎上考慮 的。

> 就統一評估而言,本集 團劃分組別時考慮以下 特徵:

- 逾期狀況;
- 債務人的性質、 規模及行業;及
- 外部信貸評級 (如有)。



# **BASIS OF PREPARATION OF** CONSOLIDATED FINANCIAL STATEMENTS AND MATERIAL ACCOUNTING POLICY INFORMATION

(continued)

#### 3.2 Material accounting policy information (continued) Financial instruments (continued)

Financial assets (continued)

Impairment of financial assets and other items subject to impairment assessment under HKFRS 9 (continued)

(v) Measurement and recognition of ECL (continued)

> The grouping is regularly reviewed by the management to ensure the constituents of each group continue to share similar credit risk characteristics.

> Interest income is calculated based on the gross carrying amount of the financial asset unless the financial asset is credit-impaired, in which case interest income is calculated based on amortised cost of the financial asset.

> Except for investments in debt instruments that are measured at FVTOCI and financial guarantee contracts, the Group recognises an impairment gain or loss in profit or loss for all financial instruments by adjusting their carrying amount, with the exception of trade receivables, where the corresponding adjustment is recognised through a loss allowance account. For investments in debt instruments that are measured at FVTOCI, the loss allowance is recognised in other comprehensive income and accumulated in the investment revaluation reserve without reducing the carrying amount of these debt instruments. Such amount represents the changes in the investment revaluation reserve in relation to accumulated loss allowance

# 綜合財務報表編製基準及重大會計政策資料(續) 3.

#### 重大會計政策資料(續) 3.2 金融工具(續)

金融資產(續)

根據香港財務申報準則第9號進 行減值評估的金融資產及其他項 目之減值(續)

預期信貸虧損的計量及 (v) 確認(續)

> 分組工作經管理層定期 檢討,以確保各組別成 分繼續享有類似信貸風 險特性。

> 利息收入按金融資產的 賬面總值計算,除非金 融資產出現信貸減值, 在這種情況下, 利息收 入按金融資產的攤銷成 本計算。

> 除按公平值計入其他全 面收益和基於財務擔保 合約的債務工具投資 外,本集團就所有金融 工具通過調整賬面價值 而於損益確認減值盈 虧,惟貿易應收賬款的 相應調整以撥備賬確認 除外。就按公平值計入 其他全面收益之債務工 具投資而言,虧損撥備 於其他全面收益確認並 於投資重估儲備累計, 不減少該等債務工具的 賬面價值。有關金額為 與累計虧損撥備有關的 投資重估儲備變動。



# 3. BASIS OF PREPARATION OF CONSOLIDATED FINANCIAL STATEMENTS AND MATERIAL ACCOUNTING POLICY INFORMATION

(continued

# 3.2 Material accounting policy information (continued) Financial instruments (continued)

Financial assets (continued)

Foreign exchange gains and losses

The carrying amount of financial assets that are denominated in a foreign currency is determined in that foreign currency and translated at the spot rate at the end of each reporting period. Specifically:

 For financial assets measured at amortised cost that are not part of a designated hedging relationship, exchange differences are recognised in profit or loss in the 'Other income, gains and losses' line item (Note 7) as part of the foreign exchange gains/(losses).

#### Derecognition of financial assets

The Group derecognises a financial asset only when the contractual rights to the cash flows from the asset expire.

On derecognition of a financial asset at amortised cost, the difference between the asset's carrying amount and the sum of the consideration received and receivable is recognised in profit or loss.

On derecognition of an investment in a debt instrument classified as at FVTOCI, the cumulative gain or loss previously accumulated in the investment revaluation reserve is reclassified to profit or loss.

On derecognition of an investment in equity instrument classified as at FVTPL, the difference between the asset's carrying amount and the fair value change is recognised in profit or loss.

#### Financial liabilities and equity

Classification as debt or equity

Debt and equity instruments are classified as either financial liabilities or as equity in accordance with the substance of the contractual arrangements and the definitions of a financial liability and an equity instrument.

# 3. 綜合財務報表編製基準 及重大會計政策資料(續)

# 3.2 重大會計政策資料(續)

金融工具(續)

金融資產(續)

雁兑損益

以外幣計值的金融資產的賬面值 以該外幣釐定,並於各報告期末 按即期匯率換算。具體而言:

就並非指定對沖關係一部分的按攤銷成本計量的金融資產,匯兑差額於損益中的「其他收入、收益及虧損」項目(附註7)確認為匯兑收益/(虧損)的一部分。

#### 終止確認金融資產

本集團僅於自資產收取現金流量 的合約權利屆滿時終止確認金融 資產。

於終止確認按攤銷成本計量之金 融資產時,資產賬面值與已收和 應收代價之總和兩者間之差額於 損益中確認。

於終止確認分類為按公平值計入 其他全面收益之債務工具投資 時,先前於投資重估儲備中累計 的累計收益或虧損將重新分類至 損益。

於終止確認分類為按公平值計入 損益之股本工具投資時,資產賬 面值與公平值變動之間的差額於 損益確認。

#### 金融負債及權益

分類為債務或權益

債務及權益工具按合約安排內容,以及金融負債及權益工具之 定義而分類為金融負債或權益。



# 3. BASIS OF PREPARATION OF CONSOLIDATED FINANCIAL STATEMENTS AND MATERIAL ACCOUNTING POLICY INFORMATION

(continued)

# 3.2 Material accounting policy information (continued) Financial instruments (continued)

Financial liabilities and equity (continued)

Equity instruments

An equity instrument is any contract that evidences a residual interest in the assets of an entity after deducting all of its liabilities. Equity instruments issued by the Company are recognised at the proceeds received, net of direct issue costs.

Financial liabilities at amortised cost

All financial liabilities are subsequently measured at amortised cost using the effective interest method.

#### Financial guarantee contracts

A financial guarantee contract is a contract that requires the issuer to make specified payments to reimburse the holder for a loss it incurs because a specified debtor fails to make payment when due in accordance with the terms of a debt instrument.

Financial guarantee contract liabilities are measured initially at their fair values and are subsequently measured at the higher of:

- the amount of the loss allowance determined in accordance with HKFRS 9; and
- the amount initially recognised less, where appropriate, cumulative amortisation recognised over the guarantee period.

# 3. 綜合財務報表編製基準 及重大會計政策資料(續)

# **3.2** 重大會計政策資料(續) 金融工具(續)

金融負債及權益(續)

權益工具

權益工具為證明實體資產剩餘權益(經扣除其各自所有負債)的任何合約。本公司發行的權益工具按收取所得款項減直接發行成本確認。

按攤銷成本計量的金融負債 所有金融負債其後採用實際利率 法按攤銷成本計量。

#### 財務擔保合約

財務擔保合約是一種要求發行人 須對持有者就個別債務人未能履 行債務工具的條款在付款期限前 作出付款時承諾補償持有者之損 失的合約。

財務擔保合約負債按公平值初步 確認,其後按以下兩者中之較高 者計量:

- (i) 根據香港財務申報準則 第9號釐定的虧損撥備金 額:及
- (ii) 初步確認之金額減(倘適 用)於擔保期間確認之累 計攤銷。



# 3. BASIS OF PREPARATION OF CONSOLIDATED FINANCIAL STATEMENTS AND MATERIAL ACCOUNTING POLICY INFORMATION

(continued)

# 3.2 Material accounting policy information (continued) Financial instruments (continued)

Financial liabilities and equity (continued)

Foreign exchange gains and losses

For financial liabilities that are denominated in a foreign currency and are measured at amortised cost at the end of each reporting period, the foreign exchange gains and losses are determined based on the amortised cost of the instruments. These foreign exchange gains and losses are recognised in the 'Other income, gains and losses' line item in profit or loss (Note 7) as part of net foreign exchange gains/ (losses) for financial liabilities that are not part of a designated hedging relationship.

The fair value of financial liabilities denominated in a foreign currency is determined in that foreign currency and translated at the spot rate at the end of the reporting period.

#### Derecognition of financial liabilities

The Group derecognises financial liabilities when, and only when, the Group's obligations are discharged, cancelled or have expired. The difference between the carrying amount of the financial liability derecognised and the consideration paid and payable is recognised in profit or loss.

# 4. CRITICAL ACCOUNTING JUDGEMENTS AND KEY SOURCES OF ESTIMATION UNCERTAINTY

In the application of the Group's accounting policies, which are described in Note 3, the Directors are required to make judgements, estimates and assumptions about the carrying amounts of assets and liabilities that are not readily apparent from other sources. The estimates and underlying assumptions are based on historical experience and other factors that are considered to be relevant. Actual results may differ from these estimates.

# 3. 綜合財務報表編製基準 及重大會計政策資料(續)

# 3.2 重大會計政策資料(續) 金融工具(續)

金融負債及權益(續)

匯兑損益

就以外幣計值並於各報告期末按 攤銷成本計量的金融負債而言, 外匯收益及虧損乃根據工具的攤 銷成本釐定。該等匯兑收益及虧 損於損益中的「其他收入、收益 及虧損」項目確認(附註7),作 為並非指定對沖關係一部分的金 融負債匯兑收益/(虧損)淨額的 一部分。

以外幣計值的金融負債公平值以 該外幣釐定,並按報告期末的即 期匯率換算。

#### 終止確認金融負債

倘本集團之責任獲解除、註銷或 到期,本集團方會終止確認金融 負債。終止確認之金融負債賬面 值與已付及應付代價之差額於損 益中確認。

# 4. 重大會計判斷及估計不明朗因素之主要來源

在應用本集團之會計政策(於附註3載述)過程中,董事須就未能即時自其他來源取得資產及負債賬面值,作出判斷、估計及假設。該等估計及相關假設按照過往經驗及其他被視為相關的其他因素釐定。實際結果可能有別於該等估計。



# 4. CRITICAL ACCOUNTING JUDGEMENTS AND KEY SOURCES OF ESTIMATION UNCERTAINTY (continued)

The estimates and underlying assumptions are reviewed on an ongoing basis. Revisions to accounting estimates are recognised in the period in which the estimate is revised if the revision affects only that period, or in the period of the revision and future periods if revision affects both current and future periods.

#### Critical judgements in applying accounting policies

The following are the critical judgements, apart from those involving estimations (see below), that the Directors have made in the process of applying the Group's accounting policies and that have the most significant effect on the amounts recognised in consolidated financial statements.

#### Deferred taxation on investment properties (Notes 14 and 19)

For the purposes of measuring deferred tax liabilities or deferred tax assets arising from investment properties that are measured using the fair value model, the Directors have reviewed the Group's investment property portfolios as at 31 December 2024, and concluded that the Group's investment properties located in the PRC with carrying amounts of HK\$228,017,000 (2023: HK\$228,601,000) are held under a business model which objective is to consume substantially all of the economic benefits embodied in the investment properties over time, rather than through sale. Therefore, the Directors have determined the presumption that the carrying amounts of such investment properties are recovered entirely through sale is rebutted. As a result, the Group has not recognised deferred taxes on LAT in respect of changes in fair value of such investment properties.

As at 31 December 2024, the investment properties located in Hong Kong and the United Kingdom with carrying amounts of HK\$355,750,000 (2023: HK\$378,690,000) and HK\$645,368,000 (2023: HK\$659,022,000) respectively are not held under a business model with the objective of which is to recover the economic benefits of the investment properties entirely through use. No deferred tax is recognised in respect of the fair value changes in such investment properties as the Group is not subject to any income taxes on disposal of investment properties in Hong Kong. The Group is subject to Capital Gains Tax on disposal of investment properties in the United Kingdom. No deferred tax is recognised in respect of the fair value change in such investment properties located in the United Kingdom as the amount is insignificant.

# 4. 重大會計判斷及估計不 明朗因素之主要來源(續)

估計及相關假設會持續審閱。如會計估計的修改僅影響修改的期間,則在該期間確認。如修改影響現時及未來期間,則在修改期間及未來期間均會確認。

#### 應用會計政策之重大判斷

除涉及估計(見下文)外,以下為董事應 用本集團會計政策過程中作出,並對綜 合財務報表內確認之款額造成最重大影 響的重大判斷。

#### 投資物業之遞延税項(附註14及19)

就計量利用公平值模式的投資物業所產生的遞延税項負債或遞延税項資產而言,董事已檢討本集團於二零二四年十二月三十一日的投資物業組合,並認為本集團賬面值為228,017,000港元(二零二三年:228,601,000港元)位於中國的投資物業乃按業務模式持有數式持有數式,其目的是隨時間耗用投資物業所包含的絕大部分經濟利益(而非透過出售)。故董事決定駁回有關投資物業的賬面值可全數透過出售而收回的假定。因此,本集團並無就有關投資物業項平值變動確認土地增值稅的遞延稅項。

於二零二四年十二月三十一日,賬面值分別為355,750,000港元(二零二三年:378,690,000港元)及645,368,000港元(二零二三年:659,022,000港元)之位於香港及英國之投資物業,並非根據旨在透過使用收回全部投資物業經濟利益之業務模式持有。由於本集團無須就出售香港的投資物業而繳付所得稅,概無就有關投資物業的公平值變動確認遞延稅項。本集團於英國出售投資物業時,須繳納資本增值稅。由於英國投資物業的公平值變動微不足道,因此並無就此確認遞延稅項。



# 4. CRITICAL ACCOUNTING JUDGEMENTS AND KEY SOURCES OF ESTIMATION UNCERTAINTY (continued)

#### Key sources of estimation uncertainty

The following are the key assumptions concerning the future, and other key sources of estimation uncertainty at the end of the reporting period, that may have a significant risk of causing a material adjustment to the carrying amounts of assets and liabilities within the next financial year.

#### Allowance for inventories (Note 21)

In determining the net realisable value of the Group's inventories, the management considers the fluctuations in price, the balance on hand relative to sales prospect and the condition of the inventories and estimate the net realisable value of inventories based on estimated selling prices and market condition to the extent that such condition exists at the end of reporting period, less the estimated cost of completion and costs necessary to make the sale. Where the net realisable value is less than the carrying amount, impairment loss will arise. Reversal of write-down of HK\$147,831,000 on inventories has been recognised in the profit or loss during the year ended 31 December 2024 (2023: Reversal of write-down of HK\$121,267,000). As at 31 December 2024, the carrying amount of inventories was HK\$2,655,260,000 (2023: HK\$2,734,446,000).

#### ECL for trade receivables (Notes 22 and 32)

Trade receivables that are credit-impaired are assessed for ECL individually, the remaining trade receivables are assessed collectively based on shared credit risk characteristics by reference to the Group's internal credit ratings. The estimated loss rates are estimated based on historical observed default rates over the expected life of the debtors and are adjusted for forward-looking information that is available without undue cost or effort. At every reporting date, the historical observed default rates are reassessed and changes in the forward-looking information are considered.

The ECL is sensitive to changes in estimates. The information about the ECL and the Group's trade receivables are disclosed in Notes 32 and 22 respectively.

As at 31 December 2024, the carrying amount of trade receivables was HK\$3,617,182,000 (2023: HK\$3,101,157,000), net of allowance for credit losses of HK\$444,041,000 (2023: HK\$464,189,000).

# 4. 重大會計判斷及估計不明朗因素之主要來源(續)

#### 估計不明朗因素之主要來源

下文詳述有關日後主要假設及於報告期間結束當日估計不明朗因素之其他主要來源,而該等假設及估計不明朗因素造成須對資產及負債於下個財務年度之賬面值作出重大調整之重大風險。

#### 存貨撥備(附註21)

於釐定本集團存貨的可變現淨值時,管理層考慮了價格波動、相對於銷售前景的庫存餘額以及存貨的狀況,並基於估計售價和市場情況估計了若該等情況於報告期末繼續存在時的存貨的可變現淨值,減去估計的完成成本和促成銷售所需的成本。倘可變現淨值低於賬面值,則將產生減值虧損。截至二零二四年十二月三十一日止年度,存貨撇減撥回147,831,000港元已於損益確認(二零二三年:撇減撥回121,267,000港元)。於二零二四年十二月三十一日,存貨之賬面值為2,655,260,000港元(二零二三年:2,734,446,000港元)。

#### 貿易應收賬款之預期信貸虧損(附註22 及32)

我們個別評估貿易應收賬款信貸減值的預期信貸虧損。其餘貿易應收賬款參照本集團內部信貸評級,基於共同信貸風險特徵進行綜合評估。估計虧損率乃基於應收賬款預期年期的歷史觀察所得違約率估計,並就無需付出過多成本或努力即可得的前瞻性資料作出調整。於每個報告日期,均會重新評估歷史觀察所得違約率,並考慮前瞻性資料的變化。

預期信貸虧損對估計變動呈敏感反應。 有關預期信貸虧損及本集團貿易應收賬 款的資料分別於附註32及22披露。

於二零二四年十二月三十一日,貿易應收款項之賬面值為3,617,182,000港元(二零二三年:3,101,157,000港元),已扣除信貸虧損撥備444,041,000港元(二零二三年:464,189,000港元)。



# 4. CRITICAL ACCOUNTING JUDGEMENTS AND KEY SOURCES OF ESTIMATION UNCERTAINTY (continued)

# Key sources of estimation uncertainty (continued) Fair value measurements and valuation processes

Some of the Group's assets are measured at fair value for financial reporting purposes. The Directors have a designated team to determine the appropriate valuation techniques and inputs for fair value measurements.

In estimating the fair value of the Group's investment properties, the Group uses market-observable data to the extent it is available. Where Level 1 inputs are not available, the Group engages independent qualified valuer to perform the valuation of the Group's investment properties. At the end of each reporting period, the valuation committee of the Group work closely with the independent qualified valuer to establish and determine the appropriate valuation techniques and inputs for Level 2 and Level 3 fair value measurements. The Group will first consider and adopt Level 2 inputs where inputs can be observable, other than quoted prices in the active market. When Level 2 inputs are not available, the Group will adopt valuation techniques that include Level 3 inputs. Where there is a material change in the fair value of the assets, the causes of the fluctuations will be reported to the Directors. Any changes in the price per square meter in reference with recent transactions will affect the fair value of the investment properties of the Group. Information about the valuation techniques and inputs used in determining the fair value of the Group's investment properties are disclosed in Note 14. As at 31 December 2024, the carrying amount of investment properties was HK\$1,229,135,000 (2023: HK\$1,266,313,000).

In relying on the valuation report, the Directors have exercised their judgement and are satisfied that the method of valuation is reflective of the current market conditions. Changes to these assumptions, including the potential risk of any market violation, policy, geopolitical and social changes or other unexpected incidents as a result of change in macroeconomic environment, travel restrictions implemented by many countries, increased complexity in international trade tensions geopolitics, changes in policy direction and/or mortgage requirements, or other unexpected incidents would result in changes in the fair values of the Group's investment properties and the corresponding adjustments to the amount of gain or loss reported in the consolidated statement of profit or loss.

# 4. 重大會計判斷及估計不 明朗因素之主要來源(續)

#### 估計不明朗因素之主要來源(續) 公平值計量及估值程序

就財務報告而言,本集團若干資產以公 平值計量。董事擁有一個專責團隊,負 責為公平值計量確定合適的估值技術及 輸入方法。

估計本集團投資物業的公平值時,本集 團使用可獲得的市場可觀察數據。倘並 無第一級輸入數據,本集團委聘獨立合 資格估值師對本集團投資物業進行估 值。於各報告期末,本集團估值委員 會與獨立合資格估值師密切合作,確 定第二類及第三類公平值計量的適當 估值技術及輸入數據。除可從活躍市 場得到報價外,本集團會先考慮及採用 第二級可觀察輸入數據。如無第二級輸 入數據,則本集團會採用含第三級輸入 數據的估值技術。倘資產公平值發生重 大變動,會向董事報告波動原因。本集 團投資物業的公平值乃受最近交易每平 方米售價之變動影響。有關釐定本集團 投資物業公平值所用估值技術及輸入數 據的資料於附註14披露。於二零二四 年十二月三十一日,投資物業的賬面 值為1,229,135,000港元(二零二三年: 1,266,313,000港元)。

於依賴估值報告時,董事已行使其判斷力,並信納估值方法能夠反映現時市況。該等假設的變化(包括因宏觀經濟環境的變化、許多國家實施的旅行限制、國際貿易緊張局勢及地緣政治的複雜性增加、政策方向和/或抵押貸款申據建規、政策、地緣政治及社會變化或其他突發事件等潛在風險)將導致本集團投資物業的公平值發生變化,並對綜合損益表中報告的收益或虧損金額進行相應調整。



### 5. REVENUE

# 5. 營業額

Analysis of revenue for the year is as follows:

年內營業額的分析如下:

		<b>2024</b> 二零二四年	2023 二零二三年
		—₹—⊟干 HK\$'000	————— HK\$'000
		千港元	千港元
		,,_,	, _
Revenue recognised at a point in time	於某一時點確認的營業額		
Sales of laminates and its upstream materials			
(Note a)	(附註a)	16,820,701	15,227,815
Sales of properties	銷售物業	16,153	113,592
Sales of specialty resin (Note a)	銷售特種樹脂(附註a)	1,261,196	1,030,273
Others	其他	222,654	189,719
Revenue recognised over time (Note b)	隨時間確認的營業額(附註b)	50,095	55,143
Revenue from contracts with customers	客戶合約收益	18,370,799	16,616,542
Rental income (Note 34)	租金收入(附註34)	60,417	58,081
Interest income from debt instruments	債務工具利息收入	7,871	4,342
Dividend income	股息收入	101,938	71,283
		18,541,025	16,750,248

Notes:

附註:

- (a) Sales of laminates, its upstream materials include sales of copper foil, epoxy resin, fibreglass fabric and bleached kraft paper, and sales of specialty resin. The payment terms are ranged from 0 day to 120 days.
- (b) Revenue recognised over time represents income from hotel accommodation of HK\$50,095,000 (2023: HK\$55,143,000).
- (a) 銷售覆銅面板,其上游物料(包括銷售銅箔、環氧樹脂、玻纖布和漂白木漿紙),以及銷售特種樹脂。付款期限為0至120天。
- (b) 隨時間確認的營業額指酒店住宿收 入50,095,000港元(二零二三年: 55,143,000港元)。



# 5. REVENUE (continued)

The revenue of the Group arising from sales of laminates, its upstream materials and specialty resin is recognised at a point in time. Under the transfer-of-control approach in HKFRS 15, revenue from these sales is recognised when the goods have been delivered, which is the point of time when the customer has the ability to direct the use of these products and obtain substantially all of the remaining benefits of these products.

The revenue of the Group arising from sales of properties in the ordinary course of business is recognised at a point in time when the customer obtains control of the respective properties.

Revenue from hotel accommodation is recognised over time, as the customer simultaneously receives and consumes the benefits provided by the Group's performance as the Group performs.

Revenue from rental income from operating leases is recognised on a straight-line basis over the term of the relevant lease agreement, which is derived from the Group's ordinary course of business.

# Transaction price allocated to the remaining performance obligation for contracts with customers

As at 31 December 2024 and 2023, all contracts have an original expected duration of one year or less. As permitted under HKFRS 15, the transaction price allocated to these unsatisfied contracts is not disclosed.

# 5. 營業額(續)

本集團自銷售覆銅面板、其上游物料及 特種樹脂所產生的營業額乃於某一時間 點確認。根據香港財務申報準則第15號 的控制權轉移法,該等銷售收益乃於獲 得交付貨物時確認,即當客戶有能力主 導該等產品的使用及獲得該等產品絕大 部分餘下利益的時間點。

本集團於日常業務過程中銷售物業產生 的營業額於客戶獲得有關物業的控制權 之時間點予以確認。

酒店住宿營業額隨時間確認,因為客戶 隨本集團履約同時收取及耗用由本集團 履約所帶來的利益。

來自經營租賃的租金收入按直線法於相關租賃協議年期內確認,其源自本集團 的日常業務過程。

#### 分配至餘下客戶合約履約責任的 交易價格

於二零二四年及二零二三年十二月 三十一日,所有合約原預期年期均為一 年或以下。誠如香港財務申報準則第15 號所允許,分配至該等未完成合約的交 易價格不予披露。



#### 6. SEGMENT INFORMATION

HKFRS 8 "Operating Segments" ("HKFRS 8") requires operating segments to be identified on the basis of internal reports about components of the Group that are regularly reviewed by Chief Operating Decision Maker ("CODM") in order to allocate resources to segments and to assess their performance. Specifically, the Group's reportable segments under HKFRS 8 are organised into three main operating divisions – (i) manufacturing and sale of laminates; (ii) properties; and (iii) investments.

The accounting policies the Group used for segment reporting under HKFRS 8 are the same as those used in its HKFRS consolidated financial statements. Segment results represents the profit earned or loss incurred by each segment with certain items not included (unallocated corporate income and expenses, share-based payments and finance costs). This is the measure reported to the CODM for the purpose of resource allocation and performance assessment.

#### (a) Segment revenue and results

The following is an analysis of the Group's revenue and results by operating and reportable segments:

#### For the year ended 31 December 2024

# 6. 分部資料

香港財務申報準則第8號「經營分部」 (「香港財務申報準則第8號」)要求主要 營運決策者在對分部作資源分配及評估 其表現上所定期審閱的有關本集團不同 部門之內部報告作為確定經營分部之基 準。具體而言,根據香港財務申報準 則第8號,本集團之須予呈報分部分為 三個主要經營分部(i)製造及銷售覆銅面 板:(ii)物業:及(iii)投資。

本集團根據香港財務申報準則第8號用作分部呈報之會計政策,與其用於香港財務申報準則之綜合財務報表一致。分部業績指除若干項目(未分配企業收入及開支、股份形式付款及融資成本)外,各分部所賺取的溢利或引致的虧損。這是報告給主要營運決策者用於資源分配和績效評估的措施。

#### (a) 分部營業額及業績

根據經營及申報分部劃分之本集 團營業額及業績分析如下:

#### 截至二零二四年十二月三十一日 止年度

		Laminates 覆銅面板 HK\$'000 千港元 (Note a) (附註a)	Properties 物業 HK\$'000 千港元 (Note b) (附註b)	Investments 投資 HK\$'000 千港元 (Note c) (附註c)	Consolidated 綜合 HK\$'000 千港元
Segment revenue	分部營業額	18,304,551	126,665	109,809	18,541,025
Segment results	分部業績	2,088,474	23,368	(53,452)	2,058,390
Unallocated corporate income Unallocated corporate expenses Finance costs	未分配之公司收入 未分配之公司支出 融資成本				38,541 (106,392) (255,172)
Profit before taxation	除税前溢利				1,735,367



# 6. SEGMENT INFORMATION (continued)

# 6. 分部資料(續)

(a) Segment revenue and results (continued)
For the year ended 31 December 2023

(a) 分部營業額及業績(續) 截至二零二三年十二月三十一日 止年度

			五十尺			
			Laminates 覆銅面板 HK\$'000 千港元 (Note a) (附註a)	Properties 物業 HK\$'000 千港元 (Note b) (附註b)	Investments 投資 HK\$'000 千港元 (Note c) (附註c)	Consolidated 綜合 HK\$'000 千港元
Segment	revenue	分部營業額	16,447,807	226,816	75,625	16,750,248
Segment	results	分部業績	1,516,358	42,336	4,182	1,562,876
Unallocate	ed corporate income ed corporate expenses sed payments costs	未分配之公司收入 未分配之公司支出 股份形式付款 融資成本				47,157 (94,663) (48,750) (273,694)
Profit befo	ore taxation	除税前溢利				1,192,926
Notes:				附註	:	
of		If the revenue derived from the materials, the sales of sales of sales are segment.		(a)	上游物料、	售覆銅面板及其 銷售特種樹脂及 業額合併入「覆銅
sal acc per	les of properties, rental commodation into "Proper	ted the revenue derived from income and revenue from ties" segment because the assess are affected by change	n hotel financial	(b)	入及酒店住 業額合併至 因為該等業	業銷售、出租收宿收入產生的營 「物業」分部中, 孫的財務表現受 變化的影響。
inte		ted the revenue derived fr struments and dividend incor tments" segment.		(c)		務工具利息收入 股息收入營業額 引分部。



# 6. SEGMENT INFORMATION (continued)

# 6. 分部資料(續)

#### (b) Segment assets and liabilities

The following is an analysis of the Group's assets and liabilities by operating and reportable segments:

#### At 31 December 2024

#### (b) 分部資產及負債

以下為按經營及申報分部劃分之 本集團資產及負債之分析:

於二零二四年十二月三十一日

		Laminates 覆銅面板 HK\$'000 千港元	Properties 物業 HK\$'000 千港元	Investments 投資 HK\$'000 千港元	Consolidated 綜合 HK\$'000 千港元
Assets	資產				
Segment assets Unallocated assets	分部資產 未分配之資產	17,339,399	1,944,571	1,898,422	21,182,392
<ul><li>Deferred tax assets</li><li>Cash and cash equivalents</li></ul>	- 遞延税項資產 - 現金及現金等價物				3,467 1,924,271
Consolidated total assets	綜合資產總值				23,110,130
Liabilities	負債				
Segment liabilities Unallocated liabilities	分部負債 未分配之負債	(2,973,439)	(198,461)	-	(3,171,900)
<ul> <li>Bank borrowings</li> </ul>	一銀行借貸				(3,278,282)
<ul> <li>Deferred tax liabilities</li> </ul>	一遞延税項負債				(360,595)
- Taxation payable	一應繳税項				(555,064)
– Dividends payable	一應付股息				(374,400)
Consolidated total liabilities	綜合負債總值				(7,740,241)



# 6. SEGMENT INFORMATION (continued)

# 6. 分部資料(續)

# (b) Segment assets and liabilities (continued) At 31 December 2023

(b)	分部資產及負債(續)
	於二零二三年十二月三十一日

		Laminates	Properties	Investments	Consolidated
		覆銅面板	物業	投資	綜合
		HK\$'000	HK\$'000	HK\$'000	HK\$'000
		千港元	千港元	千港元	千港元
Assets	資產				
Segment assets	分部資產	17,359,231	2,038,611	2,134,256	21,532,098
Unallocated assets	未分配之資產				
<ul> <li>Deferred tax assets</li> </ul>	- 遞延税項資產				3,607
- Cash and cash equivalents	-現金及現金等價物				2,027,179
·					
Consolidated total assets	綜合資產總值				23,562,884
Consolidated total decote	M I				20,002,001
Liabilities	負債				
Segment liabilities	分部負債	(2,926,340)	(203,947)	_	(3,130,287)
Unallocated liabilities	未分配之負債	(2,320,040)	(200,947)	_	(0,100,201)
- Bank borrowings	- 銀行借貸				(4,451,394)
· ·					,
- Deferred tax liabilities	一遞延税項負債				(298,953)
<ul> <li>Taxation payable</li> </ul>	一應繳税項				(519,813)
<ul> <li>Dividends payable</li> </ul>	一應付股息				(187,200)
Consolidated total liabilities	綜合負債總值				(8,587,647)

For the purposes of monitoring segment performances and allocating resources between segments:

- all assets are allocated to operating segments other than deferred tax assets and cash and cash equivalents; and
- all liabilities are allocated to operating segments other than bank borrowings, deferred tax liabilities, taxation payable and dividends payable.

為監察分部表現及於分部間分配資源:

- 除遞延税項資產以及現金及現金 等價物外,所有資產均分配至經 營分部;及
- 除銀行借貸、遞延税項負債、應 繳稅項及應付股息外,所有負債 均分配至經營分部。



# 6. SEGMENT INFORMATION (continued)

# (c) Other information For the year ended 31 December 2024

Amounts included in the measure of segment results or segment assets.

# 6. 分部資料(續)

(c) 其他資料 截至二零二四年十二月三十一日 止年度 計入分部業績或分部資產計量的 金額。

		Laminates 覆銅面板 HK\$'000 千港元	Properties 物業 HK\$'000 千港元	Investments 投資 HK\$'000 千港元	Consolidated 綜合 HK\$'000 千港元
Capital additions	資本增添	644,659	723	_	645,382
Depreciation of property,	物業、廠房及設備折舊				
plant and equipment		(921,603)	(11,556)	-	(933,159)
Impairment of property,	物業、廠房及設備減值				
plant and equipment		(1,369)	-	(748)	(2,117)
Depreciation of right-of-use assets	使用權資產折舊	(12,894)	(3,114)	-	(16,008)
Loss on fair value changes of	按公平值計入損益之				
equity instruments at FVTPL	權益工具公平值變動				
	之虧損	-	-	(79,282)	(79,282)
Loss on fair value changes of	投資物業公平值變動				
investment properties	之虧損	-	(22,940)	-	(22,940)
Gain on disposal and written off of	出售及撇銷物業、				
property, plant and equipment	廠房及設備之收益	575	-	-	575
Reversal of write-down of inventories	存貨撇減撥回	147,831	-	-	147,831
Net impairment reversed recognised	就貿易應收賬款確認之已				
on trade receivables	撥回減值淨額	10,344	24	-	10,368
Impairment losses under expected	預期信貸虧損模式項下				
credit loss model on debt	按公平值計入其他				
instruments at FVTOCI	全面收益之債務工具			(00.004)	(00.004)
	之減值虧損	-	-	(82,934)	(82,934)



# 6. SEGMENT INFORMATION (continued)

# 6. 分部資料(續)

# (c) Other information (continued) For the year ended 31 December 2023

Amounts included in the measure of segment profit or loss or segment assets.

(c) 其他資料(續) 截至二零二三年十二月三十一日 止年度

計入分部損益或分部資產計量的 金額。

		Laminates	Properties	Investments	Consolidated
		覆銅面板	物業	投資	綜合
		HK\$'000	HK\$'000	HK\$'000	HK\$'000
		千港元	千港元	千港元	千港元
Capital additions	資本增添	1,184,371	932	_	1,185,303
Depreciation of property,	物業、廠房及設備折舊				
plant and equipment		(874,426)	(11,646)	_	(886,072)
Depreciation of right-of-use assets	使用權資產折舊	(10,914)	(3,120)	_	(14,034)
Loss on fair value changes of	按公平值計入損益之權益				
equity instruments at FVTPL	工具公平值變動之虧損	-	-	(69,854)	(69,854)
Gain on disposal of debt instruments	出售按公平值計入其他全				
at FVTOCI	面收益之債務工具之				
	收益	_	-	12,071	12,071
Loss on fair value changes of	投資物業公平值變動之				
investment properties	虧損	-	(34,867)	_	(34,867)
Loss on disposal and written off of	出售及撇銷物業、廠房及				
property, plant and equipment	設備之虧損	(642)	_	_	(642)
Reversal of write-down of inventories	存貨撇減撥回	121,267	-	-	121,267
Net impairment reversed recognised	就貿易應收賬款確認之已				
on trade receivables	撥回減值淨額	98,468	39	-	98,507
Impairment losses under expected	預期信貸虧損模式項下按				
credit loss model on debt	公平值計入其他全面				
instruments at FVTOCI	收益之債務工具之減值				
	虧損	-	-	(270)	(270)

The Group operates principally in the PRC (country of domicile).

本集團主要業務位於中國(本集團之所 在地)。



# 6. SEGMENT INFORMATION (continued)

#### (c) Other information (continued)

The following is an analysis of the Group's revenue from external customers by geographical location of the customers or tenants or in the case of dividend income and interest income, the principal place of business of the investee or debtor.

# 6. 分部資料(續)

#### (c) 其他資料(續)

以下是本集團根據客戶或租戶的 地點,或倘屬股息收入及利息收 入則根據債務人或被投資方的主 要營業地點的外部客戶營業額分 析。

		2024	2023
		二零二四年	二零二三年
		HK\$'000	HK\$'000
		千港元	千港元
The PRC (country of domicile)	中國(本集團之所在地)	17,149,637	15,410,846
Other foreign countries:	其他國家:		
Other Asian countries	其他亞洲國家	1,151,361	1,073,565
Europe	歐洲	119,636	138,363
America	美洲	120,391	127,474
		18,541,025	16,750,248

Revenue from one of the Group's customers, being KHL's subsidiaries in fellow subsidiaries of the Group, in laminates segment amounted to HK\$3,764,636,000 (2023: HK\$3,488,683,000), which individually accounted for over 10% of the Group's revenue for the year. Detail is disclosed in Note 39.

The geographical analysis of the Group's non-current assets, other than deferred tax assets, equity instruments at FVTPL and debt instruments at FVTOCI by location of assets is presented as follows:

來自本集團其中一名客戶(即建滔集團 於本集團同系附屬公司之附屬公司)覆 銅面板分部的營業額為3,764,636,000 港元(二零二三年:3,488,683,000港元),佔本集團本年度的營業額超過 10%。詳情於附註39披露。

除遞延税項資產、按公平值計入損益之權益工具及按公平值計入其他全面收益之債務工具外,本集團非流動資產按資產地點分析呈列如下:

		2024	2023
		二零二四年	二零二三年
		HK\$'000	HK\$'000
		千港元	千港元
The PRC (country of domicile)	中國(本集團之所在地)	7,467,591	7,764,750
Hong Kong	香港	374,078	403,752
United Kingdom	英國	645,368	659,022
Thailand	泰國	461,509	462,032
		8,948,546	9,289,556



# 7. OTHER INCOME, GAINS AND LOSSES 7. 其他收入、收益及虧損

		2024 二零二四年 HK\$'000 千港元	2023 二零二三年 HK\$'000 千港元
Other income, gains and losses includes:	其他收入、收益及虧損包括:		
Government grants (Note) Interest income on bank balances and deposits Gain (loss) on disposal and written off of	政府補貼(附註) 銀行結餘及存款之利息收入 出售及撇銷物業、廠房及設備之	44,487 22,776	47,309 35,644
property, plant and equipment	收益(虧損)	575	(642)
Others	其他	21,685	18,109
Total	總計	89,523	100,420

Note: Government grants are related to unemployment insurance premium refunds, import of high technology products, development support and support for stabilising employment received by the Group from PRC government departments. There are no unfulfilled conditions attached to these grants.

附註: 政府補貼為本集團從中國政府部門獲得 的失業保險費返還、高新技術產品進口 支援、發展支援及穩定就業支援。未有 任何該等補貼附加的條件未獲滿足。

#### 8. FINANCE COSTS

# 8. 融資成本

		2024	2023
		二零二四年	二零二三年
		HK\$'000	HK\$'000
		千港元	千港元
Interest on bank borrowings	銀行借貸利息	268,147	285,159
Interest on lease liabilities	租賃負債利息	65	70
Less: Amounts capitalised in the construction	減:在建工程的資本化金額		
in progress		(13,040)	(11,535)
		255,172	273,694



#### 9. INCOME TAX EXPENSE

# 9. 所得税開支

		2024 二零二四年 HK\$'000 千港元	2023 二零二三年 HK\$'000 千港元
The amount comprises:	税項包括:		
The PRC EIT	中國企業所得税	274,923	162,437
The PRC LAT	中國土地增值稅	478	14,646
Hong Kong Profits Tax	香港利得税	8,480	3,423
Taxation arising in other jurisdictions	其他司法權區之税項	3,375	9,918
Withholding tax in the PRC	中國預提税	56,200	114,361
		343,456	304,785
Deferred taxation	遞延税項		
Charge (credit) for the year (Note 19)	本年度支出(撥回)(附註19)	61,782	(20,503)
		405,238	284,282

Under the Law of the PRC on EIT (the "EIT Law") and Implementation Regulation of the EIT Law, the tax rate of the PRC subsidiaries is 25% for both years.

Under the EIT Law of the PRC, withholding tax of 5% to 10% is imposed on dividends declared in respect of profits earned by subsidiaries in Mainland China from 1 January 2008 onwards.

Pursuant to the EIT Law of the PRC, a High-New Technology Enterprise shall be entitled to a preferential tax rate of 15% for three years since it was officially endorsed. Certain subsidiaries in the PRC obtained official endorsement as a High-New Technology Enterprise ("Tax Concession") and with the expiry dates on or before 2026 (2023: 2025).

The provision of LAT is estimated according to the requirements set forth in the relevant PRC tax laws and regulations. LAT has been levied at progressive rates ranging from 30% to 60% on the appreciation of land value, represented by the excess of sales proceeds of properties over prescribed direct costs. Prescribed direct costs are defined to include costs of land, development and construction costs, as well as certain costs relating to the property development. According to the State Administration of Taxation's official circulars, LAT shall be payable provisionally upon sales of the properties, followed by final ascertainment of the gain at the completion of the properties development.

按照「中國企業所得税法」(「企業所得税法」)及實施條例,兩個年度於中國附屬公司之企業所得税税率為25%。

根據企業所得税法,自二零零八年一月 一日起,就在中國國內附屬公司所賺取 的利潤所宣派的股息徵收5%至10%的 預提税。

根據中國企業所得稅法,高新技術企業可自其獲官方認可起享有為期三年的15%稅率優惠。若干中國附屬公司獲官方認定為高新技術企業(「稅務優惠」),到期日為二零二六年或之前(二零二三年:二零二五年)。

計提土地增值税撥備是按有關中國税法 及規則要求估算。按土地增值金額(根 據物業銷售收入扣去指定直接成本)以 累進税率30%至60%基準繳交土地增值 税。指定直接成本界定為土地成本,發 展及建築成本,及其他關於房產發展的 成本。按照國家税務總局之官方公告, 銷售物業時應暫繳土地增值税,到房產 發展完成後才確認所得收益。



# 9. INCOME TAX EXPENSE (continued)

Under the two-tiered profits tax rates regime of Hong Kong Profits Tax, the first HK\$2 million of profits of the qualifying group entity will be taxed at 8.25%, and profits above HK\$2 million will be taxed at 16.5%. The profits of group entities not qualifying for the two-tiered profits tax rates regime will continue to be taxed at a flat rate of 16.5%. Accordingly, the Hong Kong Profits Tax of the qualifying group entity is calculated at 8.25% on the first HK\$2 million of the estimated assessable profits and at 16.5% on the estimated assessable profits above HK\$2 million.

The Group is operating in the UK where the Pillar Two Rules are effective. The Group's annual effective tax rates of the Group's operation in the UK is higher than 15%. After taking into account the adjustments under the Pillar Two Rules based on management's best estimate, the management of the Group considered the Group is not liable to top-up tax under the Pillar Two Rules.

The Group is also operating in Thailand where the Pillar Two Rules are enacted but not effective and will come into effect from 1 January 2025. Since the Pillar Two Rules were not yet effective at the reporting date, the Group has no related current tax exposure. The Group has applied the temporary mandatory exception from recognising and disclosing deferred tax assets and liabilities for the impacts of the topup tax and accounts for it as a current tax when it is incurred.

The effective tax rates are lower than 15% and might be subject to Pillar Two income taxes. However, this information is based on the Group's best estimate of the calculation of globe income under the Pillar Two Rules. Because not all of the adjustments that would have been required by the legislation were made, the actual impact that the Pillar Two Rules would have had on the Group's results if it had been in effect may have been significantly different. The Group is continuing to assess the impact of the Pillar Two income taxes legislation on its future financial performance.

Taxation arising in other jurisdictions is calculated at the rates prevailing in the relevant jurisdictions.

# 9. 所得税開支(續)

根據利得稅兩級制或香港利得稅制度, 合資格集團實體的首二百萬港元利潤將 按8.25%徵稅,而超過二百萬港元的利 潤則須按16.5%徵稅。不符合利得稅兩 級制的集團實體的利潤將繼續按16.5% 的固定稅率徵稅。因此,合資格集團 實體首二百萬港元估計應課稅溢利則按 按8.25%的稅率繳納香港利得稅,而 二百萬港元以上之估計應課稅溢利則按 16.5%的稅率繳稅。

本集團於英國經營業務,而支柱二規則 於英國生效。本集團在英國經營業務的 實際年稅率高於15%。在考慮根據管理 層的最佳估計而作出的支柱二規則下的 調整後,本集團管理層認為本集團毋須 根據支柱二規則繳納補足稅款。

本集團亦於泰國經營業務,而支柱二規則已於泰國頒佈但尚未生效,並將自二零二五年一月一日起生效。由於支柱二規則於報告日期尚未生效,故本集團並無相關即期稅項風險。本集團已針對補足稅的影響應用有關確認及披露的遞延稅項資產及負債的臨時強制豁免,並在產生時將其入賬列作即期稅項。

實際税率低於15%,可能須繳納支柱二 所得税。然而,此資料乃基於本集團對 根據支柱二規則所計算全球收入的最佳 估計得出。由於並非所有法例要求的調 整均已作出,因此倘支柱二規則生效, 其對本集團業績的實際影響可能會有重 大差異。本集團將繼續評估支柱二所得 税法例對其未來財務表現的影響。

其他司法權區之稅項乃按有關司法權區 之適用稅率計算。



# 9. INCOME TAX EXPENSE (continued)

# 9. 所得税開支(續)

Income tax expense for the year can be reconciled to the profit before taxation per the consolidated statement of profit or loss as follows:

本年度之所得税開支與綜合損益表除税 前溢利之對賬如下:

		2024 二零二四年 HK\$'000 千港元	2023 二零二三年 HK\$'000 千港元
Profit before taxation	除税前溢利	1,735,367	1,192,926
Tax charge at the domestic income tax rate of 25% (2023: 25%) (Note)	以國內企業所得税率25% (二零二三年:25%)計算之	400.040	000 000
Tax effect of expenses not deductible for	税項開支(附註) 不可扣税費用之税務影響	433,842	298,232
tax purpose  Tax effect of income not taxable for tax purpose	毋須課税收益之税務影響	41,167	13,364 (30,257)
The PRC LAT	中國土地增值税	478	14,646
Tax effect of the PRC LAT Tax effect of Tax Concession	中國土地增值税之税務影響税務優惠之税務影響	(120) (135,434)	(3,662) (114,217)
Tax effect of tax losses not recognised	未予確認税項虧損之稅務影響	7,463	53,715
Utilisation of tax losses previously not recognised		(1,443)	(2,024)
Effect of withholding tax on dividend income from the PRC subsidiaries  Effect of withholding tax on undistributed profits	中國附屬公司派發股息收入 適用的預提税之影響 預扣税對中國附屬公司應佔	56,200	114,361
attributable to the PRC subsidiaries Effect of different tax rates of subsidiaries	未分派溢利的影響 除國內企業所得税率外,於	19,965	(46,629)
operating in other jurisdictions/areas other than the domestic income tax rate	其他司法權區/地區經營 附屬公司之不同税率之影響	(9,879)	(13,205)
Effect of tax reduction	減税之影響	(15)	(42)
Income tax expense for the year	本年度之所得税開支	405,238	284,282

Note: The domestic income tax rate of 25% (2023: 25%) represents the PRC EIT rate of which the Group's operations are substantially based.

附註: 國內企業所得税税率25%(二零二三年:25%)為本集團大部分業務所在的中國企業所得税率。



# 10. PROFIT FOR THE YEAR

# 10. 本年度溢利

		2024 二零二四年 HK\$'000 千港元	2023 二零二三年 HK\$'000 千港元
Profit for the year has been arrived at after charging (crediting):	本年度溢利已經扣除(計入) 以下項目:		
Auditor's remuneration Cost of inventories sold Cost of properties sold	核數師酬金 已售存貨之成本 已售物業之成本	2,945 15,383,436 4,823	2,945 14,107,680 64,376
Depreciation of property, plant and equipment Depreciation of right-of-use assets Less: capitalised in inventories	物業、廠房及設備之折舊 使用權資產折舊 減:資本化存貨	933,159 16,008 (834,536)	886,072 14,034 (823,412)
		114,631	76,694
Direct operating expenses in relation to investment properties (included in cost of sales Impairment of property, plant and equipment Net exchange (gain) loss  Net impairment reversed recognised on trade	與投資物業相關的直接營運開支 (計入銷售成本) 物業、廠房及設備之減值 匯兑(收益)虧損淨額 就貿易應收賬款確認之已撥回	22,156 2,117 (24,554)	22,336 - 8,907
receivables Total staff costs, including Directors' emoluments	減值淨額 員工成本總額,包括董事酬金	(10,368) 1,109,540	(98,507) 1,169,429
Reversal of write-down of inventories, included in cost of sales	存貨撇減撥回(計入銷售成本)	(147,831)	(121,267)

# 11. DIRECTORS', CHIEF EXECUTIVE'S AND EMPLOYEES' EMOLUMENTS

# 11. 董事、行政總裁及僱員

(a) Directors' and Chief Executive's emoluments
The emoluments paid or payable were as follows:

#### (a) **董事及行政總裁酬金** 已付或應付之酬金如下:

		2024	2023
		二零二四年	二零二三年
		HK\$'000	HK\$'000
		千港元	千港元
Fees	袍金	1,236	1,236
Other emoluments:	其他酬金:		
Salaries and other benefits	薪金及其他福利	17,860	15,961
Contributions to retirement benefits scheme	退休福利計劃供款	891	796
Performance related incentive payment	工作表現相關獎勵款項		
(Note i)	(附註i)	64,489	65,629
Share-based payments	股份形式付款	-	39,378
		84,476	123,000



# 董事、行政總裁及僱員酬金(續)

# Directors' and Chief Executive's emoluments (continued) (a)

DIRECTORS', CHIEF EXECUTIVE'S AND EMPLOYEES' EMOLUMENTS (continued)

The emoluments paid or payable to each of the twelve (2023: eleven) Directors and the Chief Executive were as follows:

董事及行政總裁酬金(續) <u>a</u>

已付或應付十二名(二零二三年:十一名)董事 及行政總裁之酬金如下:

							Year ended 31 December 2024	December 202	_					
						截3	截至二零二四年十二月三十一日止年度	:月三十一日止	極					
									Non-					
									executive					
				Ĕĸ	Executive directors	ß			director	lude	sendent non-ex	Independent non-executive directors	ors	
					執行董事				非執行董事		獨立非執行董事	行董事		
			Cheung				Cheung,				၀		오	
		Cheung	Kwok	Cheung	Lam	Cheung	Emily	Zhou	2	Kung,	Shu Kwan,	Zhang	Kwok	
		Kwok Wa	Keung	Kwok Ping	Ka Po	Ка Но	Chun Ming	Pei Feng	Ka Leong	Peter	Stephen	LuFu	Ming	Total
		張國華	張國強	張國平	林ッ	張ッ豪	張頌鳴	周培峰	翻‰	龔永德	葉澍堃	張魯夫	何國鳴	總
		HK\$,000	HK\$'000	HK\$'000	HK\$'000	HK\$'000	HK\$,000	HK\$'000	HK\$'000	HK\$,000	HK\$,000	HK\$'000	HK\$,000	HK\$'000
		千港元	千港元	千滞元	千港元	千港元	千港元	千港元	千港元	千港元	千港元	千滞元	千港元	千港元
							(Note ii)							
							(三批型)							
Fees	袍金	•	•	1	•	•	•	1	1	240	480	276	240	1,236
Other emoluments:	其他酬金:													
Salaries and other benefits	薪金及其他福利	3,294	2,929	3,079	3,235	1,860	731	1,387	1,345	•	•	•	٠	17,860
Contributions to retirement	退休福利計劃供款													
benefits scheme		164	146	154	162	83	37	89	29	•	•	•	٠	891
Performance related incentive 工作表現相關獎勵款項	工作表現相關獎勵款項													
payment (Note i)	(解註)	20,266	13,239	13,249	10,226	2,650	360	2,390	1,306	170	290	173	170	64,489
Total emoluments	酬金總額	23,724	16,314	16,482	13,623	4,603	1,128	3,845	2,718	410	770	449	410	84,476



董事、行政總裁及僱員酬金續

# NOTES TO THE CONSOLIDATED FINANCIAL STATEMENTS 綜合財務報表附註

# DIRECTORS', CHIEF EXECUTIVE'S AND EMPLOYEES' EMOLUMENTS (continued)

Directors' and Chief Executive's emoluments (continued)

董事及行政總裁酬金(續) <u>a</u>

DIECTOIS AILA CITET EXECUTIVE S CITIONITICATES (COLUMNACE)	IIGI EVECULIVE S E			linea)			2	∯ (3)					
						横、平	Year ended 31 D 截至二零二三年十二	Year ended 31 December 2023 E二零二三年十二月三十一日止年度 Non-	御风				
				Executive directors	directors			executive	<u>ju</u>	Independent non-executive directors	ecutive directors	ω.	
				執行董事	10/fi-			非執行董事		獨立非執行董事	一重事		
			Cheung							٥		운	
		Cheung	Kwok	Cheung	Lam	Cheung	Zhou	9	Kung,	Shu Kwan,	Zhang	Kwok	
		Kwok Wa	Keung	Kwok Ping	Ka Po	ka 위	Pei Feng	Ka Leong	Peter	Stephen	민민	Ming	Total
		張國華	光國湖	張國本	林ッ雪	影響	国站廊	糊粉	難水御	禁澍堃	張魯夫	何國鳴	總計
		HK\$,000	HK\$,000	HK\$'000	HK\$'000	HK\$'000	HK\$,000	HK\$'000	HK\$,000	HK\$'000	HK\$,000	HK\$,000	HK\$,000
		十港元	千港元	千滿元	出海出	出海上	千港元	<b>北瀬</b> 十	<b>比拠</b> 士	千港元	千港元	千港元	<b>北端</b>
Fees	和金	1	1	1	ı	1	1	1	240	480	276	240	1,236
Other emoluments:	其他副												
Salaries and other benefits	薪金及	3,192	2,866	2,986	2,711	1,800	1,132	1,274	I	ı	1	1	15,961
Contributions to retirement		Ş	Ç	Ç	Š	8	č	3					9
Deformance related incentive	工化丰田中間將配封正	8	3	5	8	8	ŧ.	ŧ	ı	ı	ı	ı	08/
payment (Note i)		20,266	13,239	13,249	12,226	2,650	2,340	826	170	290	173	170	62,629
Share-based payments	股份形式付款	8,147	8,147	8,147	8,147	2,716	1,358	1	629	629	629	629	39,378
Total emoluments	酬金總額	31,765	24,395	24,531	23,220	7,256	4,884	2,194	1,089	1,449	1,128	1,089	123,000

Notes:		附註:
<b>(</b>	The performance related incentive payment is determined with reference to the operating results, individual performance and comparable market statistics during both years. No other benefits in kind is paid to the Directors.	<b>(</b> )

The performance related incentive payment is determined with reference to the operating results, individual performance and comparable market statistics during both years. No other benefits in kind is paid to the Directors.	()	工作表現獎勵款項乃參考兩個年度之經營業績、個人表 現及可供比較市場數據釐定。概無向董事支付其他實物 福利。
Ms. Cheung, Emily Chun Ming appointed as an executive Director on 27 May 2024.	(ii)	張頌鳴女士於二零二四年五月二十七日獲委任為執行董 事。
The executive Directors' emoluments shown above were mainly for their services in connection with the management of the affairs of the Company and the Group. Non-executive director and independent non-executive Directors' emoluments shown above were mainly for their services as Directors.	(iii)	上述之執行董事酬金主要就彼等管理本公司及本集團的 事務提供服務而支付。上述之非執行董事及獨立非執行 董事酬金主要就彼等擔任本公司董事而支付。

 $\equiv$  $\equiv$ 

(a)



# 11. DIRECTORS', CHIEF EXECUTIVE'S AND EMPLOYEES' EMOLUMENTS

(continued)

#### (b) Chief Executive's emoluments

Mr. Cheung Kwok Keung is also the Chief Executive of the Company and his emoluments disclosed above include those for services rendered by him as the Chief Executive.

Neither the Chief Executive nor any of the Directors has waived or agreed to waive any emoluments during the years ended 31 December 2024 and 2023.

#### (c) Employees' emoluments

For the years ended 31 December 2024 and 2023, all of the five highest paid employees are Directors.

During both years, no emoluments were received or receivable by the Directors as an inducement to join or upon joining the Group or as compensation for loss of office.

# (d) Directors' material interests in transactions, arrangements or contracts

As disclosed in Note 39, the Group entered into purchase and sale transactions with its ultimate holding company and its fellow subsidiaries. The price is to be determined and agreed between the parties from time to time with reference to the prevailing market price. Mr. Cheung Kwok Wa, Mr. Cheung Kwok Keung, Mr. Cheung Kwok Ping, Mr. Lam Ka Po, Mr. Cheung Ka Ho and Ms. Cheung, Emily Chun Ming, the executive Directors, are interested in these transactions to the extent that they have indirect beneficial interests in the fellow subsidiaries. In addition, Mr. Cheung Kwok Wa, Mr. Cheung Kwok Keung, Mr. Cheung Kwok Ping and Mr. Lam Ka Po have interests in the ultimate holding company.

Save for the aforementioned transactions, no other significant transactions, arrangements and contracts to which the Company or the Group was a party and in which a Director had a material interest, whether directly or indirectly, subsisted at the end of the year or at any time during the year.

# 11. 董事、行政總裁及僱員 酬金(續)

#### (b) 行政總裁酬金

張國強先生亦為本公司行政總裁,其酬金於上文披露,當中計 及其身為行政總裁所提供之服務 之報酬。

截至二零二四年及二零二三年 十二月三十一日止年度,概無行 政總裁或董事放棄或同意放棄任 何酬金。

#### (c) 僱員酬金

截至二零二四年及二零二三年 十二月三十一日止年度,全部五 名最高薪金僱員均為董事。

於兩個年度內,董事概無已收或 應收任何酬金,作為吸引彼等加 盟本集團或加盟本集團時支付之 獎勵或作為離職之補償。

#### (d) 董事於交易、安排或合約 之重大權益

如附註39所述,本集團與其最終控股公司及其同系附屬公司進高系附屬公司及其同系附屬公司连續等於國當時之市場格價而釐定。執行董事張國華先生、張國平先生、張國平先生、張國平先生及張頌鳴安查權益,因而於此等交易中擁有間接實有權益。此外,張國華先生、張國平先生及林家寶先生於最終控股公司中擁有權益。

除上述交易外,於年末或年內任 何時間董事概無於本公司或本集 團為其中一方之其他重要交易、 安排及合約中擁有任何重大直接 或間接權益。



#### 12. DIVIDENDS

# 12. 股息

		2024 二零二四年 HK\$'000 千港元	2023 二零二三年 HK\$'000 千港元
Dividends declared and/or paid 2024 Interim dividend of HK12.0 cents (2023: HK6.0 cents) per ordinary share 2023 Final dividend of HK10.0 cents (2022: HK20.0 cents) per ordinary share	已宣派及/或已派付股息 二零二四年中期股息每股 普通股12.0港仙 (二零二三年:6.0港仙) 二零二三年末期股息每股 普通股10.0港仙 (二零二二年:20.0港仙)	374,400 312,000	187,200 624,000
		686,400	811,200
Dividends proposed Proposed 2024 Final dividend of HK20.0 cents (2023: HK10.0 cents) per ordinary share Proposed 2024 Special final dividend of HK30.0 cents (2023: Nil) per ordinary share	建議股息 建議二零二四年末期股息每股 普通股20.0港仙 (二零二三年:10.0港仙) 建議二零二四年特別末期股息 每股普通股30.0港仙 (二零二三年:零)	624,000 936,000	312,000
		1,560,000	312,000

The final dividend of HK20.0 cents per ordinary share amounted to HK\$624,000,000 and the special final dividend of HK30.0 cents per ordinary share amounted to HK\$936,000,000 in respect of the year ended 31 December 2024 (2023: final dividend of HK10.0 cents per ordinary share amounted to HK\$312,000,000 in respect of the year ended 31 December 2023) have been proposed by the Directors and are subject to the approval by the shareholders of the Company (the "Shareholders") in the forthcoming annual general meeting.

董事建議就截至二零二四年十二月三十一日止年度派發末期股息每股普通股20.0港仙,金額為624,000,000港元;及特別末期股息每股普通股30.0港仙,金額為936,000,000港元(二零二三年:截至二零二三年十二月三十一日止年度,末期股息每股普通股10.0港仙,金額為312,000,000港元),惟須待本公司股東(「股東」)於應屆股東週年大會批准,方可作實。



#### 13. EARNINGS PER SHARE

# 13. 每股盈利

The calculation of the basic and diluted earnings per share attributable to owners of the Company is based on the following data:

本公司持有人應佔每股基本及攤薄盈利 按下列數據計算:

		2024	2023
		二零二四年	二零二三年
		HK\$'000	HK\$'000
		千港元	千港元
Earnings for the purpose of calculating	計算每股基本及攤薄盈利之		
basic and diluted earnings per share	盈利(二零二三年:每股基本及		
(2023: basic and diluted earnings per share)	攤薄盈利)	1,326,096	907,402

#### Number of shares 股份數目

	IJ ZIJ	数 H
	2024	2023
	二零二四年	二零二三年
	'000	'000
	千股	千股
Weighted average number of ordinary shares for the purpose of basic earnings per share Effect of dilutive potential ordinary shares arising from share options (Note) 每股基本盈利之普通股加權平均數 因購股權導致的具潛在攤薄效應之 普通股之影響(附註)	3,120,000	3,120,000
Weighted average number of ordinary shares 每股攤薄盈利之普通股加權 for the purpose of diluted earnings per share 平均數	3,120,000	3,120,000

Note: The Company's share options can potentially dilute basic earnings per share in the future, but are not included in the calculation of diluted earnings per share because they are antidilutive for the years presented.

附註: 本公司的購股權可能會在未來攤薄每股 基本盈利,但由於其在所呈列年度具有 反攤薄作用,因此不包括在每股攤薄盈 利的計算中。



#### 14. INVESTMENT PROPERTIES

#### 14. 投資物業

		HK\$'000 千港元
FAIR VALUE	公平值	
At 1 January 2023	於二零二三年一月一日	1,268,425
Loss on fair value changes	公平值變動虧損	(34,867)
Exchange adjustments	匯兑調整	32,755
At 31 December 2023	於二零二三年十二月三十一日	1,266,313
Loss on fair value changes	公平值變動虧損	(22,940)
Exchange adjustments	匯兑調整	(14,238)
At 31 December 2024	於二零二四年十二月三十一日	1,229,135

The Group leases out various offices under operating leases with rentals payable monthly. The leases typically run for a fixed period of 1 to 7 years (2023: 1 to 7 years).

The Group is not exposed to foreign currency risk as a result of the lease arrangement, as all leases are denominated in the respective functional currencies of group entities. The lease contracts do not contain residual value guarantee and/or lessee's option to purchase the property at the end of lease term.

In determining the fair value of the relevant properties, the management determines the appropriate valuation techniques and inputs for fair value measurements.

The Group engages an independent qualified valuer to perform its valuations. The management works closely with the independent qualified valuer to establish the appropriate valuation techniques and inputs to the model. The persons in charge of financial matters report the management findings to the Directors every quarter to explain the cause of fluctuations in the fair value of the assets and liabilities.

The Group's investment properties were classified as Level 3 of the fair value hierarchy as at 31 December 2024 and 2023.

The fair value of the Group's investment properties at 31 December 2024 and 2023 had been arrived at on the basis of a valuation carried out by Ravia Global Appraisal Advisory Limited, an independent qualified valuer not connected to the Group. Ravia Global Appraisal Advisory Limited is a member of the Hong Kong Institute of Surveyors. The valuation was determined based on direct comparison method by reference to the market transactions of similar properties taking in consideration of timing of reference transaction and property-specific adjustment factors. There has been no change from the valuation technique used in prior years.

本集團根據經營租賃出租多個辦公室, 每月收取租金。租賃一般附有介乎1至7 年的固定租期(二零二三年:1至7年)。

本集團不會因租賃安排而承擔外匯風險,因為所有租賃均以集團實體各自的功能貨幣列值。租約並不包括餘值擔保及/或承租人於租期末購買物業的選擇權。

為釐定相關物業的公平值,管理層就公 平值計量釐定適當的估值技術及輸入數 據。

本集團委聘獨立合資格估值師估值。管理層與獨立合資格估值師緊密合作, 共同制定模型之適當估值技術及輸入數據。財務事宜負責人每季向董事匯報管理層之發現,闡明資產及負債公平值波動之因由。

本集團投資物業於二零二四年及二零 二三年十二月三十一日分類為第三級公 平值架構級別。

本集團投資物業於二零二四年及二零 二三年十二月三十一日之公平值乃按與 本集團並無關連之獨立合資格估值師瑞 豐環球評估諮詢有限公司進行估值之基 準達致。瑞豐環球評估諮詢有限公司為 香港測量師學會會員。估值乃按直接比 較法參考類似物業之市場交易並考慮參 考交易的時間及物業特定的調整因素後 釐定。於過往年度所用之估值技術並無 變動。



# 14. INVESTMENT PROPERTIES (continued)

The following table gives information about how the fair values of these investment properties are determined (in particular, the valuation technique and inputs used), as well as the fair value hierarchy into which the fair value measurements are categorised (Level 1 to 3) based on the degree to which the inputs to the fair value measurements is observable.

# 14. 投資物業(續)

下表載列該等投資物業公平值的釐定方法(尤其是所使用估值技術及輸入數據)以及按公平值計量輸入數據的可觀察程度將公平值計量分類之公平值架構級別(第一至三級)。

Investment properties held by the Group in the consolidated statement	Fair value	Valuation techniques	Significant	
of financial position 本集團於綜合財務狀況表	hierarchy 公平值	and key inputs 估值技術及	unobservable inputs	Sensitivity
持有之投資物業	架構級別	主要輸入數據	重大不可觀察輸入數據	敏感度
Hong Kong 香港				
Industrial properties in Hong Kong	Level 3	Direct comparison method based on market transactions of similar properties taking into consideration of timing of reference transactions and property-specific adjustments factors, such as location, road frontage, size of property and facilities.	Price per square metre, using market direct comparable properties, which is ranged from HK\$38,395 to HK\$43,465 (2023: HK\$39,676 to HK\$47,307) per square metre.	A significant increase in the price per square metre used would result in a significant increase in the fair value measurement of the investment properties, and vice versa.
於香港的工廠物業	第三級	類同物業的交易,並考慮 參考交易的時間以及物業	採用市場直接可比較物業的每平方米價格,介乎每平方米38,395港元至43,465港元(二零二三年:39,676港元至47,307港元)。	資物業的公平值計量大幅上升,



# 14. INVESTMENT PROPERTIES (continued) 14. 投資物業(續)

Investment properties held by the Group in the				
consolidated statement of financial position 本集團於綜合財務狀況表	Fair value hierarchy 公平值	Valuation techniques and key inputs 估值技術及	Significant unobservable inputs	Sensitivity
平朱國於綜古別榜 <b>於</b> 成花 持有之投資物業	架構級別	16 12 12 14 14 15 16 16 16 16 16 16 16 16 16 16 16 16 16	重大不可觀察輸入數據	敏感度
Commercial properties in Hong Kong	Level 3	Direct comparison method based on market transactions of similar properties taking into consideration of timing of reference transactions and property-specific adjustments factors, such as location, road frontage, size of property and facilities.	Price per square metre, using market direct comparable properties, which is ranged from HK\$150,758 to HK\$160,016 (2023: HK\$175,269 to HK\$220,681) per square metre.	A significant increase in the price per square metre used would result in a significant increase in the fair value measurement of the investment properties, and vice versa.
於香港的商業物業	第三級	直接比對方法,根據市場 類同物業的交易,並考慮 參考交易的時間以及物業	採用市場直接可比較物業的每平方米價格,介乎每平方米 150,758港元至160,016港元 (二零二三年:175,269港元至220,681港元)。	資物業的公平值計量大幅上升,
PRC 中國				
Commercial properties in Shanghai	Level 3	Direct comparison method based on market transactions of similar properties taking into consideration of timing of reference transactions and property-specific adjustments factors, such as location, road frontage, size of property and facilities.	Price per square metre, using market direct comparable properties, which is ranged from RMB27,000 to RMB28,000 (2023: RMB27,264 to RMB29,400) per square metre.	A significant increase in the price per square metre used would result in a significant increase in the fair value measurement of the investment properties, and vice versa.
於上海的商用物業	第三級	直接比對方法,根據市場 類同物業的交易,並考慮 參考交易的時間以及物業	採用市場直接可比較物業的每平方米價格,介乎每平方米人民幣27,000元至人民幣28,000元(二零二三年:人民幣27,264元至人民幣29,400元)。	資物業的公平值計量大幅上升, 反之亦然。



# 14. INVESTMENT PROPERTIES (continued) 14. 投資物業(續)

Investment properties held by the Group in the consolidated statement of financial position 本集團於綜合財務狀況表持有之投資物業	Fair value hierarchy 公平值 架構級別	Valuation techniques and key inputs 估值技術及 主要輸入數據	Significant unobservable inputs 重大不可觀察輸入數據	Sensitivity 敏感度
Commercial properties in Shenzhen	Level 3	Direct comparison method based on market transactions of similar properties taking into consideration of timing of reference transactions and property-specific adjustments factors, such as location, road frontage, size of property and facilities.	Price per square metre, using market direct comparable properties, which is ranged from RMB12,000 to RMB15,000 (2023: RMB12,000 to RMB15,911) per square metre.	A significant increase in the price per square metre used would result in a significant increase in the fair value measurement of the investment properties, and vice versa.
於深圳的商用物業	第三級	直接比對方法,根據市場 類同物業的交易,並考慮 參考交易的時間以及物業	採用市場直接可比較物業的每平方米價格,介乎每平方米人民幣12,000元至人民幣15,000元(二零二三年:人民幣12,000元至人民幣15,911元)。	資物業的公平值計量大幅上升,
Commercial properties in Kunshan	Level 3	Direct comparison method based on market transactions of similar properties taking into consideration of timing of reference transactions and property-specific adjustments factors, such as location, road frontage, size of property and facilities.	Price per square metre, using market direct comparable properties, which is ranged from RMB6,964 to RMB7,800 (2023: RMB7,184 to RMB7,734) per square metre.	A significant increase in the price per square metre used would result in a significant increase in the fair value measurement of the investment properties, and vice versa.
於昆山的商用物業	第三級	直接比對方法,根據市場 類同物業的交易,並考慮 參考交易的時間以及物業	採用市場直接可比較物業的每平方米價格,介乎每平方米人民幣6,964元至人民幣7,800元(二零二三年:人民幣7,184元至人民幣7,734元)。	資物業的公平值計量大幅上升,



# 14. INVESTMENT PROPERTIES (continued) 14. 投資物業(續)

Investment properties held by the Group in the consolidated statement	Fair value	Valuation techniques	Significant	
of financial position 本集團於綜合財務狀況表	hierarchy 公平值	and key inputs 估值技術及	unobservable inputs	Sensitivity
持有之投資物業	架構級別	主要輸入數據	重大不可觀察輸入數據	敏感度
United Kingdom 英國				
Commercial properties in London	Level 3	Direct comparison method based on market transactions of similar properties taking into consideration of timing of reference transactions and property-specific adjustments factors, such as location, road frontage, size of property and facilities.	Price per square metre, using market direct comparable properties, which is ranged from Great British Pound ("GBP") 8,116 to GBP9,472 (2023: GBP7,944 to GBP9,322) per square metre.	A significant increase in the price per square metre used would result in a significant increase in the fair value measurement of the investment properties, and vice versa.
於倫敦的商用物業	第三級	類同物業的交易,並考慮	採用市場直接可比較物業的每平方米價格,為每平方米8,116英鎊至9,472英鎊(二零二三年:7,944英鎊至9,322英鎊)。	資物業的公平值計量大幅上升,

There was no transfer into or out of Level 3 during the year.

All of the Group's property interests held under operating leases to earn rentals or for capital appreciation purposes are measured using the fair value model and are classified and accounted for as investment properties. In estimating the fair value of the properties, the highest and best use of the properties is their current use.

年內,並無於第三級別轉入或轉出。

本集團為賺取租金或資本增值並根據經 營租約持有之所有物業權益,均利用 公平值模式計量,並分類及列作投資物 業。於估計物業之公平值時,物業之最 高及最佳用途為目前用途。



# 15. PROPERTY, PLANT AND EQUIPMENT 15. 物業、廠房及設備

		Buildings 樓宇 HK\$*000 千港元	Leasehold improvements 租賃 物業裝修 HK\$'000 千港元	Plant and machinery 廠房及 機器 HK\$'000 千港元	Furniture, fixtures and equipment 條盤、裝置 及設備 HK\$'000	Motor vehicles 汽車 HK\$'000 千港元	Artwork 藝術品 HK\$'000 千港元	Property, plant and equipment under construction 在建物業、 廠房及設備 HK\$'000 千港元	Total 總計 HK\$'000 千港元
COST	成本								
At 1 January 2023	於二零二三年一月一日	1,955,937	36,927	13,115,663	1,056,642	72,014	23,033	1,025,985	17,286,201
Exchange adjustments	匯兑調整	(11,566)	624	(199,481)	(22,618)	(656)	986	(4,505)	(237,216)
Additions	添置	-	204	254,365	33,361	12,137	7,659	851,391	1,159,117
Disposals and write off	出售及撤銷	_	_	(174,074)	(32,835)	(2,565)	_	(4,310)	(213,784)
Reclassifications	重新分類	-	-	863,476	552,117		-	(1,415,593)	
At 31 December 2023 Exchange adjustments Additions Disposals and write off Reclassifications	於二零二三年十二月三十一日 匯兑調整 添置 出售及機銷 重新分類	1,944,371 (18,551) - (427)	37,755 503 - - 129	13,859,949 (309,605) 124,491 (119,136) 336,272	1,586,667 (39,703) 39,216 (14,220) 68,052	80,930 (975) 1,646 (2,069)	31,678 433 - - -	452,968 (2,414) 479,684 (5,849) (404,453)	17,994,318 (370,312) 645,037 (141,701)
At 31 December 2024	於二零二四年十二月三十一日	1,925,393	38,387	13,891,971	1,640,012	79,532	32,111	519,936	18,127,342
DEPRECIATION AND IMPAIRMENT At 1 January 2023 Exchange adjustments Provided for the year	折舊及減值 於二零二三年一月一日 匯兑調整 本年度發備	579,556 (3,444) 37,414	29,993 250 3,224	8,699,718 (126,478) 673,357	696,191 (11,183) 168,993	62,966 (547) 3,084	- - -	- - -	10,068,424 (141,402) 886,072
At 1 January 2023 Exchange adjustments	於二零二三年一月一日 隆兑調整	(3,444)	250	(126,478)	(11,183)	(547)	- - - -		(141,402)
At 1 January 2023 Exchange adjustments Provided for the year	於二零二三年一月一日 匯兑調整 本年度撥備	(3,444) 37,414	250 3,224	(126,478) 673,357	(11,183) 168,993	(547) 3,084	- - 267 - 2,117	-	(141,402) 886,072
At 1 January 2023 Exchange adjustments Provided for the year Eliminated on disposals and write off  At 31 December 2023 Exchange adjustments Provided for the year Impairment loss recognised in profit or loss	於二零二三年一月一日 匯兑調整 本年度發備 出售時註銷及撤銷 於二零二三年十二月三十一日 匯兑調整 本年度發備 於損益中確認之減值虧損	(3,444) 37,414 - 613,526 (6,041) 38,881	250 3,224 - 33,467 293 3,179	(126,478) 673,357 (120,833) 9,125,764 (245,047) 700,771	(11,183) 168,993 (28,149) <b>825,852</b> ( <b>22,003</b> ) <b>187,379</b>	(547) 3,084 (2,400) <b>63,103</b> (846) <b>2,949</b>	- 267 -	-	(141,402) 886,072 (151,382) 10,661,712 (273,377) 933,159 2,117
At 1 January 2023 Exchange adjustments Provided for the year Eliminated on disposals and write off  At 31 December 2023 Exchange adjustments Provided for the year Impairment loss recognised in profit or loss Eliminated on disposals and write off	於二零三三年一月一日 匯先調整 本年度發備 出售時註銷及撤銷 於二零二三年十二月三十一日 匯先調整 本年度發備 於預益中確認之減值虧損 出售時註銷及撤銷	(3,444) 37,414 - 613,526 (6,041) 38,881 - (414)	250 3,224 - 33,467 293 3,179 - -	(126,478) 673,357 (120,833) 9,125,764 (245,047) 700,771 - (103,289)	(11,183) 168,993 (28,149) 825,852 (22,003) 187,379 - (11,664)	(547) 3,084 (2,400) 63,103 (846) 2,949 - (1,902)	267 - 2,117 -	-	(141,402) 886,072 (151,382) 10,661,712 (273,377) 933,159 2,117 (117,269)
At 1 January 2023 Exchange adjustments Provided for the year Eliminated on disposals and write off  At 31 December 2023 Exchange adjustments Provided for the year Impairment loss recognised in profit or loss Eliminated on disposals and write off  At 31 December 2024  CARRYING VALUE	於二零三年一月一日 匯先調整 本年度發情 出售時註銷及撤銷 於二零三三年十二月三十一日 匯先調整 本年度發情 於預益中確認之減值虧損 出售時註銷及撒銷 <b>於二零二四年十二月三十一日</b> 賬面值	(3,444) 37,414 - 613,526 (6,041) 38,881 - (414) 645,952	250 3,224 - 33,467 293 3,179 - - - 36,939	(126,478) 673,357 (120,833) 9,125,764 (245,047) 700,771 - (103,289) 9,478,199	(11,183) 168,993 (28,149) 825,852 (22,003) 187,379 - (11,664)	(547) 3,084 (2,400) 63,103 (846) 2,949 - (1,902)	267 - 2,117 - 2,384	- - - - - - - -	(141,402) 886,072 (151,382) 10,661,712 (273,377) 933,159 2,117 (117,269)

The above items of property, plant and equipment (other than artwork and those under construction) are depreciated on a straight-line basis after taking into account of their residual values at the following rates per annum:

上述物業、廠房及設備項目(除藝術品及在建項目外)經考慮剩餘價值後按以下年度比率以直線基準計提折舊:

Buildings

Over the remaining unexpired terms of the leases ranging from twenty to fifty years

Leasehold improvements

10% – 20%

Leasehold improvements 10% - 20%Plant and machinery 10% - 20%Furniture, fixtures and equipment  $10\% - 33^{1/3}\%$ 

Motor vehicles 20%

樓宇 按照租約內剩餘未完的

年期由二十年至

五十年不等

租賃物業裝修 10%-20% 廠房及機器 10%-20% 傢俬、裝置 10%-33<sup>1/3</sup>%

及設備

汽車 20%



#### 16. RIGHT-OF-USE ASSETS

# 16. 使用權資產

		Leaseho lar 租賃土: HK\$'00 千港	nd propertie 地 辦公室物業 00 HK\$'00	s Total <b>後 總計</b> 0 HK\$'000
At 31 December 2024 Carrying amount	<b>於二零二四年十二月三十一日</b> 賬面值	560,68	37 1,23	2 561,919
At 31 December 2023 Carrying amount	於二零二三年十二月三十一日 賬面值	587,57	78 1,48	3 589,061
For the year ended 31 December 2024 Depreciation for the year	<b>截至二零二四年十二月三十一日</b> <b>止年度</b> 本年度折舊	15,43	32 57	6 16,008
For the year ended 31 December 2023	截至二零二三年十二月三十一日 止年度	,		
Depreciation for the year	本年度折舊	13,45	50 58	4 14,034
			2024 二零二四年 HK\$'000 千港元	2023 二零二三年 HK\$'000 千港元
Expense relating to short-term leases	與短期租賃相關的開	支	1,529	1,530
Total cash outflow for leases	租賃現金流出總額		2,155	31,444
Additions to right-of-use assets	使用權資產添置		345	26,186

For both years, the Group leases various leasehold land and office properties for its operations. Lease contracts are entered into for fixed term of 1 year to 50 years (2023: 1 year to 50 years). Lease terms are negotiated on an individual basis and contain a wide range of different terms and conditions. In determining the lease term and assessing the length of the non-cancellable period, the Group applies the definition of a contract and determines the period for which the contract is enforceable.

The Group regularly entered into short-term leases for office properties. As at 31 December 2024 and 2023, the portfolio of short-term leases is similar to the portfolio of short-term leases to which the short-term lease expense disclosed above.

兩個年度中,本集團就其業務經營租賃 多項租約土地及辦公室物業。租約以固 定租期介乎1年至50年(二零二三年:1 年至50年)訂立。租賃條款乃在個別基 礎上磋商,包括各種不同條款及條件。 於釐定租期及評估不可撤回期間的長度 時,本集團應用合約的定義並釐定合約 可強制執行的期間。

本集團定期就辦公室物業訂立短期租賃。於二零二四年及二零二三年十二月三十一日,短期租賃組合與上文所載短期租賃開支之短期租賃組合相似。



#### 16. RIGHT-OF-USE ASSETS (continued)

#### Restrictions or covenants on leases

In addition, lease liabilities of HK\$1,397,000 (2023: HK\$1,638,000) are recognised with related right-of-use assets of HK\$1,232,000 (2023: HK\$1,483,000) as at 31 December 2024. The lease agreements do not impose any covenants other than the security interests in the leased assets that are held by the lessor. Leased assets may not be used as security for borrowing purposes.

# 16. 使用權資產(續)

#### 租賃限制或契諾

此外,於二零二四年十二月三十一日,已就相關使用權資產1,232,000港元(二零二三年:1,483,000港元)確認租賃負債1,397,000港元(二零二三年:1,638,000港元)。租賃協議並無施加任何契據,惟出租人持有租賃資產的抵押權益除外。租賃資產不得作借款抵押用途。

# 17. EQUITY INSTRUMENTS AT FAIR VALUE THROUGH PROFIT OR LOSS

# **17.** 按公平值計入損益之權 益工具

		2024	2023
		二零二四年	二零二三年
		HK\$'000	HK\$'000
		千港元	千港元
		1,7275	1,2,5
Financial assets mandatorily measured	強制按公平值計入損益計量		
at FVTPL:	之金融資產:		
- Equity securities listed in Hong Kong	一於香港上市之權益證券	1,803,446	2,037,804
Analysed for reporting purposes as:	為報告用途而分析為:		
- Current assets	一流動資產	1,539,515	1,681,470
<ul> <li>Non-current assets</li> </ul>	一非流動資產	263,931	356,334
		1,803,446	2,037,804

For those financial assets measured at FVTPL of which the management's intention is to hold at short-term trading purpose are classified as current assets. The remaining financial assets measured at FVTPL which are held for long-term investment purpose are classified as non-current assets.

At 31 December 2024, the fair values of the listed securities held by the Group, determined by reference to the quoted market bid prices available, amounted to HK\$1,803,446,000 (2023: HK\$2,037,804,000).

對於按公平值計入損益之金融資產,管理層擬以短期交易為目的之金融資產分類為流動資產。其餘按公平值計入損益之金融資產,以長期投資目的而持有者則分類為非流動資產。

於二零二四年十二月三十一日,本 集團所持之上市證券的公平值約為 1,803,446,000港元(二零二三年: 2,037,804,000港元),該金額乃參照可 得之市場買入報價後釐定。



# 18. DEBT INSTRUMENTS AT FAIR VALUE THROUGH OTHER COMPREHENSIVE INCOME

## 18. 按公平值計入其他全面 收益之債務工具

		2024 二零二四年 HK\$*000 千港元	2023 二零二三年 HK\$'000 千港元
Listed bond securities, at fair value:  - listed on the SGX and issued by listed issuers in Hong Kong with fixed coupon interests of 6.5% cash/7.5% payment-in-kind ("PIK") per annum and maturity date from 11 July 2025 to 11 July 2027 (Note)	上市債券證券,按公平值: 一香港上市發行人發行並於新交所上市,固定票面年利率為現金6.5厘/實物支付(「實物支付」)7.5厘,並於二零二五年七月十一日至二零二七年七月十一日		
- listed on the Irish Stock Exchange and issued by listed issuers in Hong Kong with fixed coupon interests of 8% per annum and perpetual subordinated contingent convertible securities.	到期(附註) 一香港上市發行人發行並 於愛爾蘭證券交易所 上市,固定票面年利率 為8%,為永久後償或 有可轉換證券	11,148 83,828	13,645 82,807
convertible securities	<b>有可特決</b> 礎 <b>介</b>	94,976	96,452
Analysed for reporting purposes as:  - Current assets  - Non-current assets	為報告用途而分析為: 一流動資產 一非流動資產	324 94,652	- 96,452
		94,976	96,452

Note: The Group engaged an independent qualified valuer to assist in the estimation of the ECL provision on the debt instruments at FVTOCI issued by this issuer by determining an appropriate probability of default rate, the estimated loss given default rate of each debt instrument and forward-looking adjustments for the years ended 31 December 2024 and 2023.

附註: 截至二零二四年及二零二三年十二月三十一日止年度,本集團委聘獨立合資格估值師,透過釐定合適的違約概率、各債務工具的估計違約損失率及前瞻性調整,協助估計該發行人發行的按公平值計入其他全面收益之債務工具之預期信貸虧損撥備。



# 18. DEBT INSTRUMENTS AT FAIR VALUE THROUGH OTHER COMPREHENSIVE INCOME (continued)

At 31 December 2024 and 2023, the fair values of the listed bond securities are determined by reference to the valuation based on quoted prices in the over-the-counter markets at the end of each reporting period.

The investment in listed bonds are held by the Group within a business model whose objective is both to collect their contractual cash flows which are solely payments of principal and interest on the principal amount outstanding and to sell these financial assets. Hence, the investments in listed bonds are classified as at FVTOCI.

An impairment loss of HK\$82,934,000 was recognised for the year ended 31 December 2024 (2023: HK\$270,000).

Details of impairment assessment are set out in Note 32(b).

United States Dollar (US\$)

Included in debt instruments at FVTOCI are the following amounts denominated in a currency other than the functional currency of the group entities in which they are held:

美元

# 18. 按公平值計入其他全面 收益之債務工具(續)

於二零二四年及二零二三年十二月 三十一日,上市債券證券的公平值參照 各報告期末基於場外市場報價之估值釐 定。

對上市債券的投資均由本集團於目的為 收取純粹為本金及尚未償還本金的利息 付款之合約現金流量以及出售該等金融 資產的業務模式內所持有。因此,對上 市債券的投資分類為按公平值計入其他 全面收益。

截至二零二四年十二月三十一日止年度,已確認減值虧損82,934,000港元(二零二三年:270,000港元)。

減值評估詳情載於附註32(b)。

按公平值計入其他全面收益之債務工具 包括下列以集團實體相關之功能貨幣以 外貨幣計值之款額:

> 2024 二零二四年 HK\$'000 千港元

2023 二零二三年 HK\$'000 千港元

94,976

96,452



#### 19. DEFERRED TAXATION

### 19. 遞延税項

The following are the major deferred tax liabilities and assets recognised and movements thereon during the current and prior reporting period:

下表為當前及過往報告期內已確認之主 要遞延税項負債及資產以及當中之變 動:

		Fair value			Undistributed		
		change of		Write-down	profits of		
		investment	Revaluation	of	PRC		
		properties	of properties	inventories	subsidiaries	Others	Total
		投資物業之			中國附屬公司		
		公平值變動	物業重估	撇減存貨	之未分配溢利	其他	總計
		HK\$'000	HK\$'000	HK\$'000	HK\$'000	HK\$'000	HK\$'000
		千港元	千港元	千港元	千港元	千港元	千港元
At 1 January 2023	於二零二三年一月一日	(9,577)	(64,309)	113,628	(363,628)	8,037	(315,849)
Credit (charge) to consolidated	計入(扣除自)綜合損益表	,	, ,		, , ,		, ,
statement of profit or loss		_	3,057	(30,317)	46,629	1,134	20,503
				, ,			
At 31 December 2023	於二零二三年十二月三十一日	(9,577)	(61,252)	83,311	(316,999)	9,171	(295,346)
Credit (charge) to consolidated	計入(扣除自)綜合損益表	(0,011)	(01,202)	00,011	(0.0,000)	٠,	(200,010)
statement of profit or loss	117八月65日765日151年25	_	3,057	(36,958)	(19,965)	(7,916)	(61,782)
- Statement of profit of 1000			0,001	(00,000)	(10,000)	(1,010)	(01,102)
A+ 04 D 0004	<b>₩</b> -=	(0.577)	(50.405)	40.050	(000.004)	4.055	(057.400)
At 31 December 2024	於二零二四年十二月三十一日	(9,577)	(58,195)	46,353	(336,964)	1,255	(357,128)

The following is the analysis of the deferred tax balances for financial reporting purposes:

以下載列為財務申報而編製之遞延税項 結餘分析:

		2024	2023
		二零二四年	二零二三年
		HK\$'000	HK\$'000
		千港元	千港元
Deferred tax assets	遞延税項資產	3,467	3,607
Deferred tax liabilities	遞延税項負債	(360,595)	(298,953)
		(357,128)	(295,346)
		. , ,	, , ,

At the end of the reporting period, the Group has unused tax losses of HK\$466,368,000 (2023: HK\$442,286,000) available for offset against future profits. No deferred tax asset has been recognised due to the unpredictability of future profit streams. All tax losses will be expired gradually in various dates within the next five years to year 2029 (2023: five years to year 2028).

於報告期間結束當日,本集團可供抵扣未來溢利之未動用税項虧損為466,368,000港元(二零二三年:442,286,000港元)。由於未來溢利流不可預測,故並無確認任何遞延税項資產。全部税項虧損將於五年內各日期逐步到期,直至二零二九年(二零二三年:五年直至二零二八年)。



## 19. DEFERRED TAXATION (continued)

Under the EIT Law of the PRC, withholding tax of 5% or 10% is imposed on dividends declared in respect of profits earned by the PRC subsidiaries from 1 January 2008 onwards. Based on the dividend distribution plan of the management, retained profits as at 31 December 2024 amounting to HK\$6,739,280,000 (2023: HK\$6,339,980,000) will be distributed as dividend in the foreseeable future, while the remaining retained profits has been set aside for local operation and business development.

### 19. 遞延税項(續)

根據中國企業所得稅法,自二零零八年一月一日起,有關中國附屬公司所賺取盈利宣派之股息須繳納5%或10%的預扣稅。根據管理層的股息分派計劃,於二零二四年十二月三十一日的保留溢利6,739,280,000港元(二零二三年:6,339,980,000港元)將於可見將來作為股息分派,而餘下保留溢利已撥作本地營運及業務發展。

#### 20. GOODWILL

### 20. 商譽

HK\$'000 千港元

CARRYING VALUE
At 1 January 2023, 31 December 2023 and
31 December 2024

賬面值

於二零二三年一月一日、二零二三年十二月 三十一日及二零二四年十二月三十一日

238

#### 21. INVENTORIES

## 21. 存貨

	2024	2023
	二零二四年	二零二三年
	HK\$'000	HK\$'000
	千港元	千港元
Raw materials 原料	1,664,447	1,614,095
Work in progress 在製品	604,743	647,306
Finished goods 製成品	386,070	473,045
	2,655,260	2,734,446

During the year ended 31 December 2024, the reversal of write-down of inventories amounting to HK\$147,831,000 (2023: reversal of write-down of inventories amounting to HK\$121,267,000) had been recognised and included in cost of sales.

截至二零二四年十二月三十一日止年度,存貨撇減撥回147,831,000港元(二零二三年:存貨撇減撥回121,267,000港元)已獲確認及計入銷售成本。



# 22. TRADE AND OTHER RECEIVABLES AND PREPAYMENTS AND BILLS RECEIVABLES

### 22. 貿易及其他應收賬款及 預付款項及應收票據

		2024 二零二四年 HK\$'000 千港元	2023 二零二三年 HK\$'000 千港元
Trade receivables	貿易應收賬款	4,061,223	3,565,346
Less: allowance for credit losses	減:信貸虧損撥備	(444,041)	(464,189)
Trade receivables, net	貿易應收賬款淨額	3,617,182	3,101,157
Advance to suppliers	預付供應商款項	129,906	126,611
Prepaid expenses and deposits	預付開支及按金	71,010	75,704
Value-added tax ("VAT") recoverable	可退回增值税(「增值税」)	239,463	297,851
Other receivables	其他應收賬款	194,012	163,682
		4,251,573	3,765,005
Bills receivables	應收票據	2,786,704	2,638,096
		7,038,277	6,403,101

As at 1 January 2023, the gross amount of trade receivables from contracts with customers amounted to HK\$3,715,273,000 with allowance for credit losses of HK\$574,985,000.

The Group allows credit periods of up to 120 days (2023: 120 days), depending on the products sold to its trade customers. The following is an aging analysis of trade receivables net of allowance for credit losses presented based on invoice date at the end of the reporting period:

於二零二三年一月一日,來自客戶合約的貿易應收賬款總值為3,715,273,000港元,信貸虧損撥備為574,985,000港元。

本集團給予貿易客戶之信貸期最長為 120日(二零二三年:120日),視乎所銷 售產品而定。於報告期間末,在扣除信 貸虧損撥備後,貿易應收賬款基於發票 日期所呈列之賬齡分析如下:

		2024	2023
		二零二四年	二零二三年
		HK\$'000	HK\$'000
		千港元	千港元
0–90 days	0至90日	3,098,773	2,615,687
91-180 days	91至180日	467,055	452,670
Over 180 days	180日以上	51,354	32,800
		3,617,182	3,101,157



# 22. TRADE AND OTHER RECEIVABLES AND PREPAYMENTS AND BILLS RECEIVABLES (continued)

Bills receivables of the Group are all aged within 0-90 days (2023: 0-90 days) since invoice date at the end of the reporting period. All bills received by the Group are with a maturity period of less than one year.

As at 31 December 2024, included in the Group's trade receivables balance are debtors with aggregate carrying amount of HK\$1,181,562,000 (2023: HK\$1,207,276,000) which are past due as at the reporting date. Out of the past due balances, HK\$78,939,000 (2023: HK\$62,341,000) which has been past due over 90 days or more and is not considered as in default based on good repayment records for those customers. The Group does not hold any collateral over these balances.

Details of impairment assessment of trade and other receivables and bills receivables are set out in Note 32(b).

Included in trade and other receivables and bills receivables are the following amounts denominated in a currency other than the functional currency of the group entities to which they relate:

# 22. 貿易及其他應收賬款及預付款項及應收票據(續)

本集團於報告期間末的應收票據之賬齡 均為發票日期起計0至90日(二零二三 年:0至90日)內。本集團收到的所有票 據的到期期限不超過一年。

於二零二四年十二月三十一日,本集團的貿易應收賬款結餘包括於報告日期已逾期的賬面總值1,181,562,000港元(二零二三年:1,207,276,000港元)的應收賬款。逾期結餘當中,78,939,000港元(二零二三年:62,341,000港元)已逾期90日或以上,惟根據該等客戶良好的還款記錄,逾期結餘並未視為違約。本集團並無就該等結餘持有任何抵押品。

貿易及其他應收賬款以及應收票據的減值評估詳情載於附註32(b)。

貿易及其他應收賬款及應收票據包括下 列以集團實體相關之功能貨幣以外貨幣 計值之款額:

2024	2023
二零二四年	二零二三年
HK\$'000	HK\$'000
千港元	千港元
297,086	150,806
12,398	39,439



### 23. PROPERTIES HELD FOR **DEVELOPMENT**

### 23. 待發展物業

Movements of properties held for development are as follows:

待發展物業之變動如下:

111/61000

		UV\$.000
		千港元
A. 4. 1	W = C = - C	475.000
At 1 January 2023	於二零二三年一月一日	175,068
Exchange adjustments	匯兑調整	(2,216)
Additions	添置	2,340
Transfer to cost of sales	轉至銷售成本	(64,376)
At 31 December 2023	於二零二三年十二月三十一日	110,816
Exchange adjustments	匯兑調整	(2,191)
Transfer to cost of sales	轉至銷售成本	(4,823)
At 31 December 2024	於二零二四年十二月三十一日	103,802

Analysis of leasehold lands included in properties held 計入待發展物業的租約土地的分析如下: for development is set out below:

At 31 December 2024	於二零二四年十二月三十一日	
Carrying amount	賬面值	31,115
At 31 December 2023	於二零二三年十二月三十一日	
Carrying amount	賬面值	32,756

There was no addition of leasehold lands for both years.

Properties held for development are situated in the PRC and are stated at cost at 31 December 2024 and 2023.

The carrying amount of leasehold lands is measured at cost less any accumulated depreciation and any impairment losses. The residual values are determined as the estimated disposal value of the leasehold land component. No depreciation charge is made on the leasehold lands taking into account the estimated residual values as at 31 December 2024 and 2023.

Included in the properties held for development, the construction of properties with carrying amount of HK\$103,802,000 are completed (2023: HK\$110,816,000). During the year ended 31 December 2024, properties held for development with carrying amount of HK\$4,823,000 were completed and sold to third parties (2023: HK\$64,376,000).

兩個年度並無額外租賃土地。

待發展物業位於中國,並於二零二四年 及二零二三年十二月三十一日以成本列 賬。

租約土地的賬面值按成本減任何累計折 舊及任何減值虧損計量。餘值按租賃 土地組成部份之估算出售價值釐定。經 計入二零二四年和二零二三年十二月 三十一日的估計餘值,不會就租約土地 計提折舊。

在待發展物業中,賬面值為 103,802,000 港元(二零二三年: 110,816,000港元)之物業建築工程已竣 工。截至二零二四年十二月三十一日止 年度,賬面值4,823,000港元(二零二三 年:64,376,000港元)之待發展物業落 成並售予第三方。



# 23. PROPERTIES HELD FOR DEVELOPMENT (continued)

In the opinion of the Directors, the properties held for development were classified as current assets as the properties were held for sale upon completion of construction within the Group's normal operating cycle.

### 23. 待發展物業(續)

董事認為待發展物業分類為流動資產, 乃由於在本集團的正常營運週期,持有 該等物業的目的為於工程竣工時出售。

# 24. AMOUNTS DUE FROM (TO) FELLOW SUBSIDIARIES

# 24. 應收(應付)同系附屬公司款項

 2024
 2023

 二零二四年
 二零二三年

 HK\$'000
 HK\$'000

 千港元
 千港元

 538,085
 859,923

Amounts due from fellow subsidiaries

– trade nature

應收同系附屬公司款項 一貿易性質

As at 1 January 2023, the amounts due from fellow subsidiaries amounted to HK\$889.018,000.

The Group allows credit periods normally up to 120 days for sales to its fellow subsidiaries. The amounts due from fellow subsidiaries are non-interest bearing, unsecured, aged within 90 days and are not past due at the end of the reporting period.

於二零二三年一月一日,應收同系附屬公司款項為889,018,000港元。

本集團就銷售給予其同系附屬公司之信貸期一般最長為120日。應收同系附屬公司的款項為免息及無抵押,其賬齡均為報告期間結束當日起的90日之內且於報告期結束時尚未到期。

2024 二零二四年 HK\$'000 千港元

(46,681)

2023 二零二三年 HK\$'000 千港元

(46,767)

Amounts due to fellow subsidiaries

– trade nature

應付同系附屬公司款項 一貿易性質

The amounts due to fellow subsidiaries have repayment terms of less than 30 days. The amounts due are non-interest bearing, unsecured and aged within 90 days at the end of the reporting period.

應付同系附屬公司款項之還款期少於30日。該等應付款項為免息及無抵押,其 賬齡均為報告期間結束當日起的90日之 內。



#### 25. CASH AND CASH EQUIVALENTS

Cash and cash equivalents comprise cash and short-term bank deposits held by the Group. At 31 December 2024, the Group's bank balances carry interest at the prevailing market interest rates which range from 0.0001% to 1.5% (2023: 0.1% to 5.5%) per annum.

At 31 December 2024, the Group had bank balances and cash that were not freely convertible or were subject to exchange controls in the PRC amounted to HK\$1,397,947,000 (2023: HK\$1,273,186,000).

Included in cash and cash equivalents are the following amounts denominated in currencies other than the functional currency of the group entities to which they relate:

### 25. 現金及現金等價物

現金及現金等價物包括本集團持有之現金及短期銀行存款。於二零二四年十二月三十一日,本集團銀行結餘按現行市場年利率介乎0.0001厘至1.5厘(二零二三年:0.1厘至5.5厘)計息。

於二零二四年十二月三十一日,本集團 不可自由兑換或須受中國外匯管制所規 限之銀行結餘及現金為1,397,947,000 港元(二零二三年:1,273,186,000港元)。

現金及現金等價物包括下列以集團實體 相關之功能貨幣以外貨幣計值之款額:

		2024	2023
		二零二四年	二零二三年
		HK\$'000	HK\$'000
		千港元	千港元
US\$	美元	213,284	293,522
HK\$	港元	19,308	67,494
GBP	英鎊	19,868	10,395



# 26. TRADE AND OTHER PAYABLES AND BILLS PAYABLES AND CONTRACT LIABILITIES

# 26. 貿易及其他應付賬款及應付票據及合約負債

Trade and other payables and bills payables

### 貿易及其他應付賬款及應付票據

		2024	2023
		二零二四年	二零二三年
		HK\$'000	HK\$'000
		千港元	千港元
Trade payables	貿易應付賬款	775,711	792,963
Accrued expenses	預提費用	519,989	468,353
Payables for acquisition of property,	購買物業、廠房及設備之		
plant and equipment	應付賬款	119,523	164,893
Other tax payables	其他應付賬款	572,878	578,619
VAT payables	應付增值税	135,931	125,502
Other payables	其他應付款項	190,334	126,836
		2,314,366	2,257,166
Bills payables (Note)	應付票據(附註)	516,196	477,593
		2,830,562	2,734,759

Note: Included in bills payables as at 31 December 2024 was payables for acquisition of property, plant and equipment of HK\$121,274,000 (2023:

HK\$78,944,000).

附註: 於二零二四年十二月三十一日,應付票據中包括的購買物業、廠房及設備的應付款項121,274,000港元(二零二三年:

78,944,000港元)。

The following is an aged analysis of trade payables based on the invoice date at the end of the reporting period:

貿易應付賬款根據發票日期於報告期間 結束當日之賬齡分析如下:

		2024	2023
		二零二四年	二零二三年
		HK\$'000	HK\$'000
		千港元	千港元
0-90 days 0至9	0日	712,021	702,995
91-180 days 91至	180日	24,774	35,121
Over 180 days 180	日以上	38,916	54,847
		775,711	792,963



# 26. TRADE AND OTHER PAYABLES AND BILLS PAYABLES AND CONTRACT LIABILITIES (continued)

#### Trade and other payables and bills payables (continued)

The average credit period on purchase of goods is 90 days (2023: 90 days). The Group has financial risk management policies in place to ensure that all payables are settled within the credit time frame.

Bills payables of the Group related to trade payables in which the Group has issued bills to the relevant suppliers for future settlement of trade payables, which are aged within 90 days (2023: 90 days) at the end of the reporting period.

Included in trade and other payables and bills payables are the following amounts denominated in currencies other than the functional currency of the group entities to which they relate:

# 26. 貿易及其他應付賬款及應付票據及合約負債(續)

#### 貿易及其他應付賬款及應付票據 (續)

購買貨品的平均信貸期為90日(二零二三年:90日)。本集團現行財務風險管理政策確保所有應付賬款於信貸期內結清。

本集團與貿易應付賬款有關的應付票據,其中已向相關供應商出具票據以供未來結算貿易應付款項,賬齡均為報告期間結束後的90日(二零二三年:90日)之內。

貿易及其他應付賬款及應付票據包括下 列以集團實體相關之功能貨幣以外貨幣 計值之款額:

		2024	2023
		二零二四年	二零二三年
		HK\$'000	HK\$'000
		千港元	千港元
US\$	美元	1,348,231	1,084,477
HK\$	港元	61,484	61,484
Japanese Yen ("JPY")	日圓	36,633	2,670

#### Contract liabilities 合約負債

		2024	2023
		二零二四年	二零二三年
		HK\$'000	HK\$'000
		千港元	千港元
Sales of properties	銷售物業	1,610	15,678
Sales of laminates and its upstream materials	銷售覆銅面板及其上游物料	291,650	331,445
		293,260	347,123

As at 1 January 2023, contract liabilities amounted to HK\$374,150,000.

於二零二三年一月一日,合約負債金額 為374.150.000港元。



# 26. TRADE AND OTHER PAYABLES AND BILLS PAYABLES AND CONTRACT LIABILITIES (continued)

#### Contract liabilities (continued)

Contract liabilities arising from sales of properties as at 31 December 2024 and 2023 are expected to be realised within one year (2023: one year) at the end of the reporting period. The entire amount of contract liabilities arising from sales of laminates and its upstream materials as at 31 December 2024 and 2023 are expected to be realised within one year at the end of the reporting period.

The following table sets out the revenue recognised in the current year relating to contract liabilities at 31 December 2023 and 31 December 2022.

# 26. 貿易及其他應付賬款及應付票據及合約負債(續)

#### 合約負債(續)

於二零二四年及二零二三年十二月三十一日,銷售物業的合約負債將於報告期末起計一年(二零二三年:一年)內實現。於二零二四年及二零二三年十二月三十一日,銷售覆銅面板及其上游物料的合約負債總額預期將於報告期末起計一年內實現。

下表載列了本年度就二零二三年十二月 三十一日及二零二二年十二月三十一日 的合約負債確認的營業額。

Sales of laminates and its upstream materials 銷售物業 及其上游物料 HK\$'000 千港元 千港元

For the year ended 31 December 2024	截至二零二四年		
	十二月三十一日止年度		
Revenue recognised that was included in the	計入二零二三年		
contract liabilities balance at 31 December 2023	十二月三十一日合約		
	負債餘額的已確認營業額	15,678	331,445
For the year ended 31 December 2023	截至二零二三年		
	十二月三十一日止年度		
Revenue recognised that was included in the	計入二零二二年		
contract liabilities balance at 31 December 2022	十二月三十一日合約		
	負債餘額的已確認營業額	23,016	351,134



# 26. TRADE AND OTHER PAYABLES AND BILLS PAYABLES AND CONTRACT LIABILITIES (continued)

#### Contract liabilities (continued)

Typical payment terms which impact on the amount of contract liabilities recognised are as follows:

#### Sales of properties

The Group typically receives a 30% to 50% of the contract value as deposits from customers on entering of a sale and purchase agreement of properties and will receive the remaining contracted sum prior to customers obtaining control of the respective properties. The deposits and advance payment schemes result in contract liabilities being recognised throughout the property construction period until the customer obtains control of the completed property.

#### • Sales of laminates and its upstream materials

When the Group receives a deposit before the production activity commences, this will give rise to contract liabilities at the start of a contract, until the revenue recognised when control of the goods has transferred, being when the goods have been delivered. The Group typically receives a 30% to 50% deposit on acceptance of manufacturing orders.

# 26. 貿易及其他應付賬款及應付票據及合約負債(續)

#### 合約負債(續)

典型付款條款對已確認的合約負債金額 的影響如下:

#### 銷售物業

本集團於訂立物業買賣協議時向客戶收取相當於合約價值30%至50%的按金,並於客戶取得相關物業的控制權前收取餘下合約款項。按金及預付款項計劃導致整段物業建築期間確認合約負債,直至客戶取得竣工物業的控制權為止。

#### • 銷售覆銅面板及其上游物料

本集團會於生產活動開始前收取按金,此將於合約開始時導致合約負債,直至轉讓貨物控制權(即交付貨物之時)後確認營業額為止。本集團通常於承接製造訂單時收取30%至50%按金。



### 27. LEASE LIABILITIES

### 27. 租賃負債

		2024 二零二四年 HK\$'000 千港元	2023 二零二三年 HK\$'000 千港元
Lease liabilities payable:	應付租賃負債:		
Within one year	一年內 一年以上但不超過兩年	554	563
Within a period of more than one year but not more than two years		10	213
Within a period of more than two years but not more than five years	兩年以上但不超過五年	35	34
Within a period of more than five years	超過五年	798	828
Less: Amount due for settlement within 12 months	減:流動負債所示12個月內	1,397	1,638
shown under current liabilities	到期結算的金額	(554)	(563)
Amount due for settlement after 12 months shown under non-current liabilities	非流動負債所示12個月後 到期結算的金額	843	1,075

No extension options are included in any of the lease agreements entered by the Group. The weighted average incremental borrowing rates applied by the relevant group entities range from 4.75% to 5.37% (2023: 2.49% to 5.24%). These lease liabilities were measured at the present value of the lease payments that are not yet paid.

本集團訂立的所有租約並無載列任何續期選擇權。有關集團實體適用的平均加權新增借貸利率介乎4.75厘至5.37厘(二零二三年:2.49厘至5.24厘)。該等租賃負債按尚未支付租賃付款的現值計算。



#### 28. BANK BORROWINGS

### 28. 銀行借貸

		2024 二零二四年 HK\$'000 千港元	2023 二零二三年 HK\$'000 千港元
Unsecured	無擔保		
Bank loans	銀行貸款	3,245,934	4,419,137
Trust receipt loans	信託收據貸款	32,348	32,257
		3,278,282	4,451,394
Carrying amount repayable:	須於下列期間償還之賬面值:		
,	一年內	1,662,897	1,759,086
Within a period of more than one year but not more than two years	一年以上但不超過兩年	1,076,923	1,076,923
-	兩年以上但不超過五年	1,070,320	1,070,920
but not more than five years	1771年1262年1	538,462	1,615,385
· · · · · · · · · · · · · · · · · · ·		,	<u> </u>
		3,278,282	4,451,394
on repayment schedules dates set out in the loan agreements shown under current liabilities	根據流動負債項下貸款協議 中規定的還款時間表日期 於一年內償還的賬面值 加:列為非流動負債之款項	1,662,897 1,615,385	1,759,086 2,692,308
		3,278,282	4,451,394

As at 31 December 2024, bank borrowings amounted to HK\$2,692,308,000 (2023: HK\$3,500,000,000) are variable-rate borrowings which carry interest at HIBOR + 0.976% (2023: HIBOR + 0.976%) per annum. As at 31 December 2024, bank borrowings of HK\$585,974,000 (2023: HK\$951,394,000) carry fixed interest rates of 2.25% to 2.6% (2023: 0.89% to 4.14%).

The range of effective interest rates (which are also equal to contracted interest rates) on the Group's bank borrowings is 4.96% (2023: 5.59%) per annum.

於二零二四年十二月三十一日,銀行借貸2,692,308,000港元(二零二三年:3,500,000,000港元)為浮息借貸,年息率為香港銀行同業拆息加0.976厘(二零二三年:香港銀行同業拆息加0.976厘)。於二零二四年十二月三十一日,銀行借貸585,974,000港元(二零二三年:951,394,000港元)按固定利率2.25%至2.6%(二零二三年:0.89%至4.14%)計息。

本集團銀行借貸之實際利率範圍(相當 於已訂約利率)為每年4.96厘(二零二三 年:5.59厘)。



## 28. BANK BORROWINGS (continued)

In respect of bank borrowings with carrying amount of HK\$2,692,308,000 as at 31 December 2024 (2023: HK\$3,689,990,000), the Group is required to comply with the following financial covenants which are tested on a yearly basis.

The Group has complied with the relevant covenants at each test date on or before the end of the reporting period and classified the related bank loans balances as non-current.

Included in bank borrowings are the following amounts denominated in currency other than functional currency of the relevant group entities:

日圓

## 28. 銀行借貸(續)

就於二零二四年十二月三十一日賬面 值為2,692,308,000港元(二零二三年: 3,689,990,000港元)之銀行借貸而言, 本集團須遵守下列每年進行一次測試之 財務契諾。

本集團於報告期末或之前各測試日期均 已遵守相關契諾,並將相關銀行貸款結 餘分類為非流動。

銀行借款包括以下以相關集團實體功能 貨幣以外的貨幣計值的金額:

> 2024 二零二四年 HK\$'000 千港元

2023 二零二三年 HK\$'000 千港元

32,348

135,663

### 29. SHARE CAPITAL

Ordinary shares of HK\$0.10 each:

At 1 January 2023, 31 December

2023 and 31 December 2024

JPY

#### 29. 股本

			Issued a	and
	Authoris	sed	fully pa	aid
	法定		已發行及已線	數足金額
	Number of		Number of	
	shares	Amount	shares	Amount
	股份數目	金額	股份數目	金額
	'000	HK\$'000	'000	HK\$'000
	千股	千港元	千股	千港元
每股面值0.10港元之普通股:				
於二零二三年一月一日、				
二零二三年十二月三十一日				

2.000.000

All shares issued rank pari passu with the then existing shares in issue in all respects.

及二零二四年十二月三十一日

20.000.000

發行的所有股份在各方面均與當時已發 行的股份享有同等權益。

3,120,000

312,000



#### 30. SHARE OPTIONS

The share option scheme of the Company ("KLHL Scheme") was approved by the Shareholders and the shareholders of KHL on 29 May 2017, and the KLHL Scheme took effect upon obtaining approval from the Listing Committee of the Stock Exchange on 2 November 2017. The purpose of the KLHL Scheme is to provide incentive or reward to the eligible participants of the KLHL Scheme (as listed below) for their contribution to, and continuing efforts to promote the interests of the Group.

The KLHL Scheme is valid for a period of ten years. The board of the Company may, at its discretion, grant options to subscribe for shares in the Company to (i) eligible participants who contribute to the long-term growth and profitability of the Company and include any employee or proposed employee (whether full-time or part-time and including any executive director), consultants or advisers of the Company, any of its subsidiaries or any entity ("Invested Entity") in which the Group holds an equity interest; (ii) any non-executive directors (including independent non-executive directors) of the Company, any of its subsidiaries or any Invested Entity; (iii) any supplier of goods or services to any member of the Group or any Invested Entity; (v) any person or entity that provides research, development or other technological support to the Group or any Invested Entity; and (vi) any shareholder of any member of the Group or any Invested Entity.

The exercise price of the Company's share in respect of any option granted under the KLHL Scheme was determined with reference to the highest of (i) the closing price of the shares of the Company as stated in the Stock Exchange's daily quotations sheet on the date of grant of the option, which must be a business day; (ii) the average closing price of the shares of the Company as stated in the Stock Exchange's daily quotations sheets for the five business days immediately preceding the date of grant of the option; and (iii) the nominal value of the shares of the Company. For details, please refer to the announcement of the Company dated 23 April 2017.

### 30. 購股權

本公司的購股權計劃(「建滔積層板計劃」)已於二零一七年五月二十九日獲股東及建滔集團股東批准,而建滔積層板計劃於獲得聯交所上市委員會批准後於二零一七年十一月二日生效。建滔積層板計劃的設立目的在於激勵或獎勵建滔積層板計劃的合資格參與者(如下文所列)對提高本集團的利益的貢獻及持續努力。

建滔積層板計劃有效期為從生效日期起 計十年。本公司董事會可酌情向以下 人士授出可認購本公司股份之優先購股 權:(i)合資格參與人士,其為對本公司 長遠增長及盈利有貢獻之人士,包括本 公司、其任何附屬公司或任何本集團持 有股權之實體(「被投資實體」)之任何僱 員或擬聘用僱員(不論全職或兼職,且 包括任何執行董事)、諮詢顧問或顧問; (ii)任何本公司、本公司任何附屬公司或 任何被投資實體非執行董事(包括獨立 非執行董事);(iii)本集團任何成員公司 或任何受投資實體之任何貨品或服務供 應商; (iv)本集團或任何受投資實體之任 何客戶;(v)任何向本集團或任何被投資 實體提供研究、開發或其他技術支援之 人士或實體;及(vi)本集團任何成員公司 或任何被投資實體之任何股東或本集團 任何成員公司。

根據建滔積層板計劃授出之本公司任何 購股權之股份行使價乃參考以下最高價 格:(i)本公司股份於購股權授出日期(必 須為營業日)之聯交所每日報價表所報 收市價:(ii)本公司股份於緊接購股權授 出日期前五個營業日之聯交所每日報價 表所報收市價之平均收市價:及(iii)本公 司股份之面值。詳情請參閱本公司日期 為二零一七年四月二十三日之公告。



### 30. SHARE OPTIONS (continued)

The option may be accepted by a participant within 28 days from the date of the offer for the grant of the option upon the payment of a consideration of HK\$1. An option may be exercised at any time during a period to be determined and notified by the Directors to each grantee, and in the absence of such determination, from the date upon which the offer for the grant of the option is accepted but shall end in any event not later than ten years from the date of grant of the option subject to the provisions for early termination thereof. The Directors may, at their absolute discretion, fix any minimum period for which an option must be held, any performance targets that must be achieved and any other conditions that must be fulfilled before the options can be exercised upon the grant of an option to a participant.

The total number of shares of the Company which may be issued upon exercise of all options to be granted under the KLHL Scheme (excluding, for this purpose, options lapsed in accordance with the terms of the KLHL Scheme and any other share option scheme of the Company) must not in aggregate exceed 10% of the total number of shares of the Company in issue as at the date of approval of the KLHL Scheme by the Shareholders and the shareholders of KHL (i.e. 312,000,000 shares of the Company, representing 10.0% of the total issued share capital of the Company as at the date these consolidated financial statements are authorised for issue and the weighted average number of shares of the Company in issue for the year ended 31 December 2024).

The maximum number of shares of the Company which may be issued upon exercise of all outstanding options granted and yet to be exercised under the KLHL Scheme and any other share option scheme of the Company must not exceed 30% of the issued share capital of the Company from time to time.

The total number of shares of the Company issued and to be issued upon exercise of the options granted (including both exercised and outstanding options) to each participant in any 12-month period must not exceed 1% of the share capital of the Company then in issue unless approved by the Shareholders and shareholders of KHL in general meetings.

During the year ended 31 December 2022, 36,900,000 options were granted by the Company on 23 June 2022 under the KLHL Scheme, of which 29,000,000 options were granted to Directors and 7,900,000 were granted to employees of the Company.

### 30. 購股權(續)

參與人士可於獲提呈授出優先購股權之 日起計28天內,透過支付代價1港元接 納優先購股權。購股權可於董事釐定及 通知各承授人之期間內隨時行使,倘 釐定有關期間,則由購股權授出建 接納之日開始,並於任何情況下不 購股權授出日期起計十年之日為止,惟 預受提早終止條文所限。董事可全處先購 股權前必須持有之最短期間、任何須予 達成之表現目標及任何其他須予達成之 條件。

根據建滔積層板計劃授出之所有購股權(就此而言不包括按照建滔積層板計劃及本公司任何其他購股權計劃之條款已失效之購股權)獲行使時可予發行之本公司股份總數合計不得超過於股東及建滔集團股東批准建滔積層板計劃當日本公司已發行股份總數之10%(即312,000,000股本公司股份,佔於本部已發行股本總數10.0%,及相當於本公司於截至二零二四年十二月三十一日止年度已發行股份的加權平均數)。

根據建滔積層板計劃及本公司任何其他 購股權計劃所有授出而尚未行使及有待 行使之購股權獲行使時可予發行之本公 司股份數目,最多不得超過本公司不時 之已發行股本30%。

於任何十二個月期間向各參與人士授出之優先購股權(包括已行使及未行使之優先購股權)獲行使而已發行及將予發行之本公司股份總數,不得超過本公司當時已發行股本之1%,除非獲股東及建滔集團之股東於股東大會批准則作別論。

截至二零二二年十二月三十一日止年度,本公司於二零二二年六月二十三日根據建滔積層板計劃授出36,900,000份購股權,其中29,000,000份購股權授予董事,7,900,000份授予本公司僱員。



### 30. SHARE OPTIONS (continued)

As at 31 December 2024 and 2023, these 36,900,000 options remained outstanding under the KLHL Scheme, representing 1.2% of the shares of the Company in issue at that date. The closing price of the Company's shares on 22 June 2022 (namely the date immediately before the aforesaid grant date) is HK\$9.46. The estimated fair value of the aforesaid options was HK\$48,000,000, of which HK\$37,724,000 was attributable to the options granted to Directors while HK\$10,276,000 was attributable to the options granted to employees of the Company. The fair value of each of the abovementioned options was identical, namely HK\$1.3008. All share options were vested on the date of grant, 23 June 2022.

During the year ended 31 December 2023, 35,900,000 options were granted by the Company on 28 July 2023 under the KLHL Scheme, of which 29,000,000 options were granted to Directors and 6,900,000 were granted to employees of the Company.

As at 31 December 2024 and 2023, these 35,900,000 options remained outstanding under the KLHL Scheme, representing 1.1% of the shares of the Company in issue at that date. The closing price of the Company's shares on 28 July 2023 (namely the date immediately before the aforesaid grant date) is HK\$7.80. The estimated fair value of the aforesaid options was HK\$48,750,000, of which HK\$39,378,000 was attributable to the options granted to Directors while HK\$9,372,000 was attributable to the options granted to employees of the Company. The fair value of each of the abovementioned options was identical, namely HK\$1.3579. All share options were vested on the date of grant, 28 July 2023.

There was no vesting period and performance targets attached to the options granted. None of the vested share options have been exercised.

As at 31 December 2024, there was no participant with share options granted in excess of the individual limit.

During the year ended 31 December 2024, no option has lapsed or has been exercised, or cancelled under the KLHL Scheme. As at 31 December 2024, 72,800,000 outstanding share options were exercisable (2023: 72,800,000). As at the date of this annual report, the remaining life of the KLHL Scheme is approximately two years and six months.

### 30. 購股權(續)

於二零二四年及二零二三年十二月三十一日,根據建滔積層板計劃,仍有36,900,000份購股權尚未行使,佔本公司於當日已發行股份的1.2%。本公司股份於二零二二年六月二十二日的收市價(即緊接上述授出日期前一日)為9.46港元。上述購股權之估計公平值為48,000,000港元,其中授予董事的購股權應佔37,724,000港元,授予本公司是與的購股權應佔10,276,000港元。上述各份購股權的公平值相同,為1.3008港元。所有購股權於授出日期即二零二二年六月二十三日歸屬。

截至二零二三年十二月三十一日止年度,本公司根據建滔積層板計劃於二零二三年七月二十八日授出35,900,000份購股權,其中29,000,000份購股權授予本公司董事及6,900,000份購股權授予本公司僱員。

於二零二四年及二零二三年十二月三十一日,根據建滔積層板計劃,仍有35,900,000份購股權尚未行使,佔本公司於當日已發行股份的1.1%。本公司股份於二零二三年七月二十八日的收市價(即緊接上述授出日期前一日)為7.80港元。上述購股權之估計公平值為48,750,000港元,其中授予董事之購股權應佔39,378,000港元,授予本公司嚴定議股權應佔9,372,000港元。上述各份購股權的公平值相同,為1.3579港元。所有購股權於授出日期即二零二三年七月二十八日歸屬。

所授出購股權並無附帶歸屬期及績效目 標。概無已歸屬購股權獲行使。

於二零二四年十二月三十一日,不存在 超過個人限額授予購股權的參與者。

於截至二零二四年十二月三十一日止年度,概無購股權根據建滔積層板計劃失效或行使或註銷。於二零二四年十二月三十一日,72,800,000份尚未行使之購股權可予行使(二零二三年:72,800,000份)。於本年報日期,建滔積層板計劃的有效期剩餘約兩年零六個月。



## 30. SHARE OPTIONS (continued)

## 30. 購股權(續)

A summary of the movements of the number of share options under the scheme for the years ended 31 December 2024 and 2023 were as follows: 截至二零二四年及二零二三年十二月 三十一日止年度,該計劃項下之購股權 數目變動概述如下:

Date of grant	Balance at 1 January 2024 於二零二四年 一月一日	Granted during the year	Exercised during the year	Lapsed during the year	Cancelled during the year	Balance at 31 December 2024 於二零二四年 十二月三十一日	Exercise price per share	Exercisable period
授出日期	之結餘	於年內授出	於年內行使	於年內失效	於年內註銷	之結餘	每股行使價	行使期
Granted to the Directors (Note 1) 授予董事(附註1)								
23 June 2022 二零二二年六月二十三日	29,000,000	-	-	-	-	29,000,000	HK\$9.728 9.728港元	23 June 2022 to 22 June 2032 二零二二年六月二十三日至 二零三二年六月二十二日
28 July 2023 二零二三年七月二十八日	29,000,000	-	-	-	-	29,000,000	HK\$7.800 7.800港元	28 July 2023 to 27 July 2033 二零二三年七月二十八日至 二零三三年七月二十七日
Granted to employees (Note 2) <i>授予僱員</i> (附註2)								
23 June 2022 二零二二年六月二十三日	7,900,000	-	-	-	-	7,900,000	HK\$9.728 9.728港元	23 June 2022 to 22 June 2032 二零二二年六月二十三日至 二零三二年六月二十二日
28 July 2023 二零二三年七月二十八日	6,900,000	-	-	-	-	6,900,000	HK\$7.800 7.800港元	28 July 2023 to 27 July 2033 二零二三年七月二十八日至 二零三三年七月二十七日
	72,800,000	-	-	-	-	72,800,000		



### 30. SHARE OPTIONS (continued)

### 30. 購股權(續)

Date of grant 授出日期	Balance at 1 January 2023 於二零二三年 一月一日 之結餘	Granted during the year 於年內授出	Exercised during the year 於年內行使	Lapsed during the year 於年內失效	Cancelled during the year 於年內註銷	Balance at 31 December 2023 於二零二三年 十二月三十一日 之結餘	Exercise price per share 每股行使價	Exercisable period 行使期
Granted to the Directors (Note 1) 授予董事(附註1) 23 June 2022 二零二二年六月二十三日	29,000,000	-	-	-	-	29,000,000	HK\$9.728 9.728港元	23 June 2022 to 22 June 2032 二零二二年六月二十三日至 二零三二年六月二十二日
28 July 2023 二零二三年七月二十八日	-	29,000,000	-	-	-	29,000,000	HK\$7.800 7.800港元	28 July 2023 to 27 July 2033 二零二三年七月二十八日至 二零三三年七月二十七日
Granted to employees (Note 2) 授予僱員(附註2)								
23 June 2022 二零二二年六月二十三日	7,900,000	-	-	-	-	7,900,000	HK\$9.728 9.728港元	23 June 2022 to 22 June 2032 二零二二年六月二十三日至 二零三二年六月二十二日
28 July 2023 二零二三年七月二十八日	-	6,900,000	-	-	-	6,900,000	HK\$7.800 7.800港元	28 July 2023 to 27 July 2033 二零二三年七月二十八日至 二零三三年七月二十七日

36,900,000 35,900,000 - - 72,800,000

During the years ended 2024 and 2023, the Group recognised total expense of nil and HK\$48,750,000 in related to above nil and 35,900,000 share options granted by the Company during the years ended 31 December 2024 and 2023, respectively.

#### Notes:

- (1) The names of the grantees are set out in the section headed "Share Option Scheme" in this annual report.
- (2) Including 10,800,000 (2023: 10,800,000) share options held by Ms. Cheung Wai Kam, spouse of Mr. Ho Yin Sang, a director of KHL. Ms. Cheung Wai Kam is also an associate of Director by virtue of her relationship with several executive Directors. She is the sister of Mr. Cheung Kwok Wa, Mr. Cheung Kwok Keung and Mr. Cheung Kwok Ping. Ms. Cheung Wai Kam had a balance of 5,900,000 share options at the beginning of the year ended 31 December 2023. She was granted 4,900,000 share options during the year ended 31 December 2023. All 4,900,000 share options were vested on the date of grant, 28 July 2023. None of the share options granted were exercised, cancelled or lapsed during the year.

截至二零二四年及二零二三年十二月三十一日止年度,本集團就本公司授出的上述零份及35,900,000份購股權分別確認開支總額零及48,750,000港元。

#### 附註:

- (1) 承授人姓名載於本年報「購股權計劃」一 節。
- (2) 包括建滔集團董事何燕生先生的配偶, 張偉金女士所持10,800,000(二零二三 年:10,800,000份)份購股權。張偉金 女士根據彼與數位執行董事的關係亦 屬於董事聯繫人。彼為張國華先生、張 國強先生及張國平先生的姐妹。截至 二零二三年十二月三十一日止年度初, 張偉金女士擁有5,900,000份購股權餘 額。截至二零二三年十二月三十一日止 年度,彼獲授4,900,000份購股權。所 有4,900,000份購股權於授出日期二零 二三年七月二十八日歸屬。年內概無已 授出購股權獲行使、註銷或失效。



### 30. SHARE OPTIONS (continued)

The fair value of the options granted under the KLHL Scheme during the years ended 31 December 2024 and 2023 was estimated as at the date of grant using the Binomial option pricing model, taking into account the terms and conditions upon which the options were granted. The following table lists the inputs to the model used:

### 30. 購股權(續)

截至二零二四年及二零二三年十二月三十一日止年度,根據建滔積層板計劃 授出的優先購股權之公平值於授出日使 用二項式期權定價模型估算,並考慮優 先購股權授出的條款及條件。下表載列 模式所用的輸入數據:

As of

22 June 2022

As of

00 July 2022

		28 July 2023	23 June 2022
		截至	截至
		二零二三年	二零二二年
		七月二十八日	六月二十三日
Share price at grant date	授出日期股價	HK\$7.800	HK\$9.550
		7.800港元	9.550港元
Exercise price	行使價	HK\$7.800	HK\$9.728
		<b>7.800</b> 港元	9.728港元
Expected life	預期年期	10 years	10 years
		10年	10年
Expected dividend yield	預期股息收益率	5.66%	15.81%
Expected volatility	預期波動	40.463%	39.132%
Risk-free interest rate	無風險利率	3.840%	2.632%
Early exercise multiple (Directors)	提前行使倍數(董事)	1.23x	1.23x
		1.23倍	1.23倍
Early exercise multiple (Employees)	提前行使倍數(僱員)	1.22x	1.22x
		1.22倍	1.22倍

The measurement date of the options disclosed herein is the date of grant of these options.

Expected volatility was determined by using the historical volatility of the Company's share price over previous 10 years. The expected life used in the model has been adjusted, based on the Directors' best estimate, for the effects of non-transferability, exercise restrictions and behavioural considerations.

本報告所披露的優先購股權計量日期為 授出該等優先購股權的日期。

預期波幅乃根據本公司股價於過去十年 之歷史波幅釐定。基於董事最佳估算, 模式中之預期年期已因應購股權之不可 轉讓性、行使限制及行為等考慮因素之 影響而有所調整。



### 30. SHARE OPTIONS (continued)

The Binomial model has been used to estimate the fair value of the options. The variable and assumptions used in computing the fair value of the share options are based on the Directors' best estimate. The value of an option varies with different variables of certain subjective assumptions.

The share options outstanding had a weighted average exercise price of HK\$8.777 (2023: HK\$8.777), and the weighted average remaining contract lives of the outstanding share options are approximately 8.02 years (2023: 9.75 years) as at 31 December 2024.

#### 31. CAPITAL RISK MANAGEMENT

The Group manages its capital to ensure that entities in the Group will be able to continue as a going concern while maximising the return to stakeholders through the optimisation of the debt and equity balance. The Group's overall strategy remains unchanged from prior year.

The capital structure of the Group consists of bank borrowings and lease liabilities, net of cash and cash equivalents and equity attributable to owners of the Company, comprising issued share capital, share premium, reserves and retained profits as disclosed in the consolidated statement of changes in equity.

The Directors review the capital structure on a semi-annual basis. As part of this review, the Directors consider the cost of capital and the risks associated with each class of capital. In the opinion of the Directors, the Group will balance its overall capital structure through the payment of dividends, new share issues and share buy-backs as well as the issue of new debt or the redemption of existing debt.

### 30. 購股權(續)

二項模式已用於評估購股權公平值。計 算購股權公平值之變數及假設乃基於董 事之最佳評估。購股權價值隨某些主觀 假設之變數不同而變化。

於二零二四年十二月三十一日,尚未行 使購股權的加權平均行使價為8.777港 元(二零二三年:8.777港元),而尚未 行使購股權的加權平均剩餘合約年期約 為8.02年(二零二三年:9.75年)。

### 31. 資本風險管理

資本風險管理本集團管理其資本以確保 通過優化債務與股本結存為權益持有人 爭取最高回報,使本集團旗下實體能夠 持續經營。本集團之整體策略與過往年 度相同。

誠如綜合權益變動表所披露,本集團之資本結構包括銀行借貸及租賃負債(扣除現金及現金等值項目)及本公司持有人應佔權益(包括已發行股本、股份溢價、儲備及保留溢利)。

董事每半年審閱資本結構。作為審閱一部分,董事將考慮資本成本,及與各類別資本相關之風險。董事認為,本集團將通過支付股息、發行新股、購回股份、發行新債或者贖回現有債項,以平衡整體資本結構。



### 32. FINANCIAL INSTRUMENTS

## 32. 金融工具

(a) Categories of financial instruments

### (a) 金融工具類別

#### THE GROUP 本集團

		<b>个</b> 未因		
		2024 二零二四年 HK\$'000 千港元	2023 二零二三年 HK\$'000 千港元	
Financial assets	金融資產			
Financial assets at amortised cost	按攤銷成本計量的金融資產	9,060,254	8,790,037	
Equity instruments at FVTPL	按公平值計入損益之權益工具	1,803,446	2,037,804	
Debt instruments at FVTOCI	按公平值計入其他全面收益之			
	債務工具	94,976	96,452	
		10,958,676	10,924,293	
Financial liabilities	金融負債			
Amortised cost	攤銷成本			
<ul> <li>trade and other payables</li> </ul>	一貿易及其他應付賬款	1,085,568	1,084,692	
<ul><li>bills payables</li></ul>	- 應付票據	516,196	477,593	
<ul> <li>dividends payable</li> </ul>	一應付股息	374,400	187,200	
- amounts due to fellow subsidiaries	-應付同系附屬公司款項	46,681	46,767	
<ul><li>bank borrowings</li></ul>	一銀行借貸	3,278,282	4,451,394	
		5,301,127	6,247,646	



### 32. FINANCIAL INSTRUMENTS (continued)

# (b) Financial risk management objectives and policies

Details of the Group's financial instruments are disclosed in respective notes. The risks associated with these financial instruments include market risk (currency risk, interest rate risk and other price risk), credit risk and liquidity risk. The policies on how to mitigate these risks are set out below. The management manages and monitors these exposures to ensure appropriate measures are implemented on a timely and effective manner.

#### Market risk

Currency risk

Several subsidiaries of the Company have foreign currency sales and purchases, which exposes the Group to foreign currency risk. Approximately 7% (2023: 8%) of the Group's sales are denominated in currencies other than the functional currency of the relevant group entities making the sale, whilst almost 26% (2023: 26%) of purchases are denominated in currencies other than the functional currency of the relevant group entities.

The carrying amounts of the Group's monetary assets and monetary liabilities denominated in currencies other than the respective group entities' functional currencies at the end of the reporting period are as follows:

### 32. 金融工具(續)

#### (b) 財務風險管理目標及政策

本集團的金融工具詳情於相關附註披露。該等金融工具相關之風險包括市場風險(貨幣風險、利率風險及其他價格風險)、信貸風險及流動資金風險。降低該等風險之政策載列如下。管理層管理及監控該等風險,以確保及時和有效地採取適當之措施。

#### 市場風險

貨幣風險

本公司若干附屬公司以外幣進行銷售及採購,令本集團承受外幣風險。本集團約7%(二零二三年:8%)的銷售並非以進行銷售的相關集團實體功能貨幣列值,而約26%(二零二三年:26%)的採購並非以進行採購的相關集團實體的功能貨幣列值。

於報告期末,本集團以各集團實體功能貨幣以外的貨幣計價的貨幣資產和貨幣負債的賬面值如下:

			<b>2024</b> 二零二四年		23 二三年
		Assets	Liabilities	Assets	Liabilities
		資產	負債	資產	負債
		HK\$'000	HK\$'000	HK\$'000	HK\$'000
		千港元	千港元	千港元	千港元
US\$	美元	605,346	(1,348,231)	540,780	(1,084,477)
JPY	日圓	-	(68,981)	_	(138,333)
HK\$	港元	31,706	(61,484)	106,987	(61,484)
GBP	英鎊	19,868	-	10,395	_

The management continuously monitors the foreign exchange exposure and will consider hedging foreign currency risk should the need arise.

管理層持續監控外匯風險,並將於有需要時考慮對沖外匯風險。



### 32. FINANCIAL INSTRUMENTS (continued)

# (b) Financial risk management objectives and policies (continued)

Market risk (continued)

Currency risk (continued)

Sensitivity analysis

The Group is mainly exposed to fluctuation against foreign currencies of US\$, JPY, HK\$ and GBP. The following table details the Group's sensitivity to a 5% (2023: 5%) increase and decrease in functional currency of respective group entities against the relevant foreign currencies, excluding the exposures on balances denominated in US\$ of respective group entities of which functional currencies are HK\$, since the Directors are of the opinion that such exposures are not significant as HK\$ is pegged to US\$. 5% (2023: 5%) represents management's assessment of the reasonably possible change in foreign exchange rates. The sensitivity analysis includes only outstanding foreign currency denominated monetary items and adjusts their translation at the end of reporting period for a 5% (2023: 5%) change in foreign currency rates. The sensitivity analysis includes trade and other receivables, bills receivables, bank balances, trade and other payables, bills payables and debt instruments at FVTOCI. A positive (negative) number below indicates an increase (a decrease) in post-tax profit for the year where functional currency of each group entity strengthen 5% (2023: 5%) against the relevant currency. For a 5% (2023: 5%) weakening of functional currency of each group entity against the relevant currency, there would be an equal and opposite impact on the post-tax profit for the year.

### 32. 金融工具(續)

#### (b) 財務風險管理目標及政策 (續)

市場風險(續)

貨幣風險(續)

敏感度分析

本集團主要面對美元、日圓、港 元及英鎊的外幣波動風險。下表 詳述本集團對各集團實體功能貨 幣兑相關外幣升跌5%(二零二三 年:5%)的敏感度,不包括功能 貨幣為港元的各集團實體以美元 計值的結餘的風險,由於港元與 美元掛鈎,董事認為有關風險並 不重大。5%(二零二三年:5%) 乃管理層對外匯匯率可能出現之 合理變動的評估。敏感度分析僅 包括尚未到期以外幣列值的貨幣 項目,對報告期間結束日之外匯 匯率5%(二零二三年:5%)變動 作兑換調整。敏感度分析包括貿 易及其他應收賬款、應收票據、 銀行結餘及現金、貿易及其他應 付賬款、應付票據及按公平值計 入其他全面收益之債務工具。下 文正(負)數指各集團實體的功能 貨幣兑換相關外幣升(貶)值5% (二零二三年:5%)時,本年度 除税後溢利有所增加(減少)。當 各集團實體的功能貨幣兑相關 外幣貶值5%(二零二三年:5%) 時,可能對本年度除稅後溢利有 同等相反的影響。

		2024 二零二四年 HK\$'000 千港元	2023 二零二三年 HK\$'000 千港元
US\$	美元	28,481	20,373
JPY	日圓	2,645	(5,183)
HK\$	港元	1,142	(1,705)
GBP	英鎊	(762)	(390)

In the opinion of the Directors, the sensitivity analysis is unrepresentative of inherent foreign exchange risk as the year ended exposure does not reflect the exposure during the year. 董事認為,由於年底風險並不反 映年內風險,故敏感度分析對固 有的外匯風險而言並無代表性。



#### 32. FINANCIAL INSTRUMENTS (continued)

# (b) Financial risk management objectives and policies (continued)

Market risk (continued)

Interest rate risk

The Group is exposed to fair value interest rate risk in relation to listed bond securities with fixed coupon interest, fixed-rate lease liabilities, fixed-rate bank balances and fixed-rate bank borrowings (see Note 18 for details of these listed bond securities, Note 27 for details of lease liabilities, Note 25 for details of cash and cash equivalents and Note 28 for details of bank borrowings). The Group manages its interest rate exposures by assessing the potential impact arising from any interest rate movements based on interest rate level and outlook.

The Group's bank balances and variable-rate bank borrowings have exposure to cash flow interest rate risk due to the fluctuation of the prevailing market interest rate.

The Group's exposures to interest rates on financial liabilities are detailed in the liquidity risk management section of this note. The Group's cash flow interest rate risk is mainly related to the fluctuation of HIBOR arising from the Group's bank borrowings.

### 32. 金融工具(續)

#### (b) 財務風險管理目標及政策 (續)

市場風險(續)

利率風險

本集團承受由附帶固定息券的上市債券證券、固息租賃負債、固息銀行結餘及固息銀行借款(該等上市債券證券詳情見附註 18、租賃負債詳情見附註27、現金及現金等價物詳情請見附註27、現金及現金等價物詳情請見附註28)所產生之公平值利率風險。本集團通過評估利率水平及前景所產生的任何利率變動所產生的潛在影響管理其利率風險。

由於現行市場利率波動,本集團 之銀行結餘及浮息銀行借貸承受 現金流量利率風險。

本集團承受金融負債的利率風險的詳情,見本附註流動資金風險管理一節。本集團的現金流量利率風險主要與本集團銀行借貸受到香港銀行同業拆息波動的影響有關。



### 32. FINANCIAL INSTRUMENTS (continued)

## (b) Financial risk management objectives and

policies (continued)

Market risk (continued)

Interest rate risk (continued)

Total interest revenue/income from financial assets that are measured at amortised cost or at FVTOCI is as follows:

### 32. 金融工具(續)

# (b) 財務風險管理目標及政策

市場風險(續)

利率風險(續)

以攤餘成本計量或按公平值計入 其他全面收益之金融資產的總利 息收入/收入如下:

		2024	2023
		二零二四年	二零二三年
		HK\$'000	HK\$'000
		千港元	千港元
Interest revenue	利息收入		
Financial assets at FVTOCI	按公平值計入其他全面收益		
	之金融資產	7,871	4,342
Other income	其他收入		
Financial assets at amortised cost	按攤銷成本計量的金融資產	22,776	35,644

Interest on financial liabilities not measured at FVTPL:

非按公平值計入損益計量的金融 負債之利息:

		2024 二零二四年 HK\$'000 千港元	2023 二零二三年 HK\$'000 千港元
Financial liabilities at amortised cost	按攤銷成本計量的金融負債	268,147	285,159

#### Sensitivity analysis

The sensitivity analysis below has been determined based on the exposure to interest rates for bank borrowings at the end of the reporting period. The analysis is prepared assuming the financial instruments outstanding at the end of the reporting period were outstanding for the whole year. A 100 basis points basis points (2023: 100 basis points) increase or 100 basis points basis points (2023: 100 basis points) decrease are used and represents management's assessment of the reasonably possible change in interest rates. Bank balances are excluded from sensitivity analysis as the Directors consider that the exposure of cash flow interest rate risk arising from variable-rate bank balances is insignificant.

#### 敏感度分析

以下敏感度分析根據報告期間結束當日銀行借貸的利率風險釐定。編製該分析時,假設於報告期間結束當日未到期之金融工具於整年度仍未到期。100個基點(二零二三年:100個基點)減少為所用的敏感度,亦是管理層對利率合理潛在變動的評估。敏感度分析並無包括餘,原因為董事認為,浮風銀行結餘產生的現金流量利率風險不大。



### 32. FINANCIAL INSTRUMENTS (continued)

# (b) Financial risk management objectives and policies (continued)

Market risk (continued)

Interest rate risk (continued)

Sensitivity analysis (continued)

If interest rate had been 100 basis points basis points (2023: 100 basis points) higher/lower and all other variables were held constant, the Group's post-tax profit for the year ended 31 December 2024 would decrease/increase by HK\$22,481,000 as a result of the Group's exposure to interest rates on its variable-rate borrowings (2023: HK\$29,225,000).

In the opinion of the Directors, the sensitivity analysis is unrepresentative of inherent interest rate risk as the year ended exposure does not reflect the exposure during the year.

#### Other price risk

The Group is exposed to equity price risk and debt price risk through its investments in equity instruments at FVTPL and debt instruments at FVTOCI. For equity securities measured at FVTPL quoted in the Stock Exchange, debt instrument at FVTOCI traded in over-the-counter, the management manages this exposure by maintaining a portfolio of investments with different risks. The Group has appointed a special team to monitor the price risk and will consider hedging the risk exposure should the need arise.

#### Sensitivity analysis

The sensitivity analyses have been determined based on the exposure to equity and debt price risk at the reporting date.

If the prices of the respective equity instruments had been 10% (2023: 10%) higher/lower, the post-tax profit for the year ended 31 December 2024 would increase/decrease by HK\$150,588,000 (2023: increase/decrease by HK\$170,157,000) as a result of the changes in fair value of equity instruments at FVTPL.

### 32. 金融工具(續)

#### (b) 財務風險管理目標及政策 (續)

#### 市場風險(續)

利率風險(續)

敏感度分析(續)

倘利率上升/下降100個基點 (二零二三年:100個基點)且所 有其他變量保持不變,則本集 團截至二零二四年十二月三十一 日止年度的除稅後溢利將減少/ 增加22,481,000港元(二零二三 年:29,225,000港元),原因是 本集團就浮息借款所面臨的利率 風險。

董事認為,由於年底風險並不反 映年內風險,故敏感度分析對固 有的利率風險而言並無代表性。

#### 其他價格風險

本集團因投資於按公平值計入損益之權益工具以及按公平值計入損益之權益工具以及按公平值計入 其他全面收益之債務工具而承擔股本價格風險及債務價格風險。 就於聯交所報價的按公平值計入損益計量的股本證券及於場外的實的按損益計入其他全面收入了價務工具而言,管理層藉持有風險。 大學資組合管理此類原。本集團已委任專責團隊監察價格風險,需要時將考慮對沖有關風險。

#### 敏感度分析

敏感度分析乃根據報告日期所承 擔的股本及債務價格風險而釐 定。

倘各權益工具之價格增加/減少 10%(二零二三年:10%),於 截至二零二四年十二月三十一日 止年度的除稅後溢利將增加/減 少150,588,000港元(二零二三 年:增加/減少170,157,000港 元),乃由於按公平值計入損益 之權益工具公平值變動所致。



#### 32. FINANCIAL INSTRUMENTS (continued)

# (b) Financial risk management objectives and policies (continued)

Market risk (continued)

Other price risk (continued)

Sensitivity analysis (continued)

If the prices of the respective debt instruments had been 10% (2023: 10%) higher/lower, the other comprehensive income for the year ended 31 December 2024 would increase/decrease by HK\$9,498,000 (2023: increase/decrease by HK\$9,645,000) as a result of the changes in fair value of debt instruments at FVTOCI.

#### Credit risk and impairment assessment

Credit risk refers to the risk that the Group's counterparties default on their contractual obligations resulting in financial losses to the Group. The Group's maximum exposure to credit risk in the event of the counterparties' failure to perform their obligations at the end of the reporting period in relation to each class of recognised financial assets is the carrying amount of those assets as stated in the consolidated statement of financial position.

Trade receivables arising from contracts with customers In order to minimise the credit risk, the Directors have delegated the management to be responsible for determination of credit limits, credit approvals for determination of credit limits, credit approvals and other monitoring procedures to ensure that follow-up action is taken to recover overdue debts. In this regard, the Directors consider that the Group's credit risk is significantly reduced.

The Group has no significant concentration of credit risk on trade receivables with exposure spread over a number of counterparties and customers. However, the Group is exposed to the concentration on geographic segment in the PRC. At 31 December 2024, approximately 92% (2023: 90%) of the Group's trade receivables are arising from the PRC.

Except for credit-impaired trade receivables which are assessed for impairment individually, the remaining trade receivables are grouped based on shared credit risk characteristics by reference to the Group's internal credit ratings. Details of the quantitative disclosures are set out below in this note.

### 32. 金融工具(續)

#### (b) 財務風險管理目標及政策 (續)

市場風險(續)

其他價格風險(續)

敏感度分析(續)

倘各債務工具之價格增加/減少10%(二零二三年:10%),截至二零二四年十二月三十一日止年度的其他全面收入將增加/減少9,498,000港元(二零二三年:增加/減少9,645,000港元),乃由於按公平值計入其他全面收益之債務工具公平值變動所致。

#### 信貸風險及減值評估

信貸風險指本集團交易對手因違 反其合約義務而導致本集團產生 財務虧損的風險。倘交易方於報 告期末未能履行彼等就各類已確 認金融資產之承擔,則本集團須 承受之最高信貸風險為於綜合財 務狀況表所載該等資產賬面值。

由客戶合約產生的貿易應收賬款 為將信貸風險降至最低,董事已 委派管理層負責制訂信貸限額、 就制訂信貸限額給予的信貸限額 批、信貸審批及其他監控程序, 以確保採取跟進措施收回逾期未 付之債項。就此而言,本公司董 事認為,本集團之信貸風險已大 幅降低。

本集團並無高度集中之貿易應收 賬款信貸風險,風險由多個交易 方及客戶分攤。然而,本集團的 風險集中於中國之地區分部。於 二零二四年十二月三十一日,本 集團約92%(二零二三年:90%) 之貿易應收賬款源自中國。

除個別進行減值評估的信貸減值 貿易應收賬款外,其餘貿易應收 賬款參照本集團內部信貸評級, 基於共同信貸風險特徵加以分 組。定量披露詳情載於本附註下 文。



### 32. FINANCIAL INSTRUMENTS (continued)

# (b) Financial risk management objectives and policies (continued)

#### Credit risk and impairment assessment (continued)

Collective assessments

As part of the Group's credit risk management, the Group applies internal credit rating for its customers. The following table provides information about the exposure to credit risk for trade receivables which are assessed based on collective assessments as at 31 December 2024 within lifetime ECL (not credit-impaired). Credit-impaired debtors with gross carrying amounts of HK\$17,831,000 (2023: HK\$40,396,000) were assessed individually. Credit-impaired debtors are fully provided for ECL.

For the year ended 31 December 2024:

### 32. 金融工具(續)

### (b) 財務風險管理目標及政策 (續)

### 信貸風險及減值評估(續)

整體評估

本集團對客戶應用內部信貸評級,作為本集團信貸風險管理的一部分。下表提供根據二零二四年十二月三十一日運用全期預期信貸虧損評估之綜合評估得出的貿易應收賬款信貸風險資料(無信貸減值)。對賬面值總額為17,831,000港元(二零二三年:40,396,000港元)的信貸減值債務人全額撥備預期信貸虧損。

截至二零二四年十二月三十一日 止年度:

Internal credit ra	iting	Gross carrying amount of trade receivables 貿易應收賬款	Range of loss rates	ECL	Net trade receivables 貿易應收
內部信貸評級		賬面值總額 HK\$'000	虧損率範圍	預期信貸虧損 HK\$'000	賬款淨額 HK\$'000
		千港元 		千港元	千港元
Low risk Watch list Doubtful	低風險 監察名單 呆賬	2,620,123 1,338,046 85,223	1% - 5% 10% - 25% 30% - 35%	123,145 273,237 29,828	2,496,978 1,064,809 55,395
		4,043,392		426,210	3,617,182

For the year ended 31 December 2023:

截至二零二三年十二月三十一日 止年度:

		Gross carrying Amount of			
Internal credit rating		trade receivables 貿易應收賬款	Range of loss rates	ECL	Net trade receivables 貿易應收
內部信貸評級		<b>馬面值總額</b>	虧損率範圍	預期信貸虧損	賬款淨額
I JHPILI XHIMA		HK\$'000 千港元		HK\$'000 千港元	HK\$'000 千港元
Low risk Watch list Doubtful	低風險 監察名單 呆賬	1,585,061 1,718,119 221,770	1% - 5% 10% - 25% 30% - 35%	62,554 283,619 77,620	1,522,507 1,434,500 144,150
		3,524,950		423,793	3,101,157



### 32. FINANCIAL INSTRUMENTS (continued)

# (b) Financial risk management objectives and policies (continued)

Credit risk and impairment assessment (continued)

Collective assessments (continued)

The Group's internal credit risk grading assessment comprises the following categories:

### 32. 金融工具(續)

### (b) 財務風險管理目標及政策 (續)

信貸風險及減值評估(續)

整體評估(續)

本集團內部信貸風險評級評估包 括以下分類:

Internal credit rating 內部信貸評級	Description 描述	Trade receivables 貿易應收賬款	Other financial assets/other item 其他金融資產/其他項目
Low risk	The counterparty has a low risk of default	Lifetime ECL  – not credit-impaired	12m ECL
低風險	對手方違約風險低	全期預期信貸虧損 一無信貸減值	12個月預期信貸虧損
Watch list	Doubtful debtors frequently repay after due dates but usually settle in full	Lifetime ECL – not credit-impaired	12m ECL
監察名單	信人 信人 信還 信 信 信 信 信 信 信 信 信 信 信 信 信 信 信 信	全期預期信貸虧損 一無信貸減值	12個月預期信貸虧損
Doubtful	There have been significant increases in credit risk since initial recognition through information developed internally or external resources	Lifetime ECL – not credit-impaired	Lifetime ECL – not credit-impaired
呆賬	通過內部生成或外部資源獲取的資料 顯示信貸風險自初始確認以來顯著上升	全期預期信貸虧損 一無信貸減值	全期預期信貸虧損 一無信貸減值
Loss	There is evidence indicating the asset is credit-impaired	Lifetime ECL  – credit-impaired	Lifetime ECL  – credit-impaired
虧損	有證據顯示資產出現信貸減值	全期預期信貸虧損 一信貸減值	全期預期信貸虧損 一信貸減值
Write-off	There is evidence indicating that the debtor is in severe financial difficulty and the Group has no realistic prospect of recovery	Amount is written off	Amount is written off
撇銷	有證據顯示債務人陷入嚴重財困, 且本集團無實際機會收回款項	金額獲撇銷	金額獲撇銷

The estimated loss rates are estimated based on historical observed default rates over the expected life of the debtors and are adjusted for forward-looking information that is available without undue cost or effort. The grouping is regularly reviewed by the management to ensure relevant information about specific debtors is updated.

估計虧損率乃基於應收賬款預期 年期的歷史觀察所得違約率估 計,並就無需付出過多成本或努 力即可得的前瞻性資料作出調 整。管理層定期審閱各分類,以 確保關於特定應收賬款的相關資 料為最新。



### 32. FINANCIAL INSTRUMENTS (continued)

# (b) Financial risk management objectives and policies (continued)

#### Credit risk and impairment assessment (continued)

Collective assessments (continued)

The following table sets out the movement in lifetime ECL that has been recognised for trade receivables under the simplified approach.

### 32. 金融工具(續)

Lifetime

### (b) 財務風險管理目標及政策 (續)

#### 信貸風險及減值評估(續)

Lifetime

整體評估(續)

下表載列根據簡化法確認為貿易 應收賬款的全期預期信貸虧損之 變動。

	ECL (not credit- impaired) 全期預期 信貸虧損 (無信貸減值) HK\$'000 千港元	ECL (credit- impaired) 全期預期 信貸虧損 (信貸減值) HK\$'000 千港元	*************************************
於二零二三年一月一日 於二零二三年一月一日與 獲確認貿易應收賬款有關 的變動	494,390	80,595	574,985
- 轉撥至信貸減值	(6,536)	6,536	_
	(295,814)	. ,	(336,866)
	_	(4,814)	(4,814)
个十尺庄工时机亚做具庄	238.359	_	238,359
匯兑調整	(6,606)	(869)	(7,475)
於二零二三年十二月 三十一日	423 703	40 306	464,189
於二零二四年一月一日與 獲確認貿易應收賬款有關 的變動	·	ŕ	404,103
			(280,468)
本年度產生的新金融資產	270,100		270,100
本年度轉撥至信貸減值			
匯兑調整	(464) (9,245)	464 (535)	(9,780)
於二零二四年 十二月三十一日	426,210	17,831	444,041
	於二零三年一月與 養殖體動 一轉撥至信虧 的變動至信虧損 一撥 的轉換至信虧 一類 所 一類 所 一類 所 一類 所 一 一 一 一 一 一 一 一 一 一	(not creditimpaired) 全期預期 信貸虧損 (無信貸減值) HK\$'000 千港元  於二零二三年一月一日與獲確認動。一轉撥至信貸減值。(6,536) 一撥回減值虧損淨額。(295,814) 撤銷。一本年度主的新金融資產 238,359 匯兑調整。(6,606)  於二零二三年十二月 三十一日 於二零二三年十二月 三十一日 於二零二四年一月中段 獲確認動。(6,606)  於二零二三年十二月 三十一日 於二零二四年年,日 三十一日 於二零二四年年,日 三十一日 於二零二四年年,日 三十一日 於二零二四年年,日 三十一日 於二零二四年年,日 三十一日 於二零二四年,日 (252,758) 本年度轉撥至信貸減值。(5,216) (252,758) 本年度轉撥至信貸減值。(464) 匯兑調整。(9,245)	(not creditimpaired) 全期預期 信貸虧損 (無信貸減值) HK\$'000 干港元

The reversal of lifetime ECL for trade receivables that are credit-impaired is mainly due to the subsequent settlement in full of trade debtors with a gross carrying amount of HK\$27,710,000 (2023: HK\$41,052,000).

已發生信貸減值的貿易應收賬款的全期預期信貸虧損撥回主要乃由於其後全額清償賬面總額為27,710,000港元(二零二三年:41,052,000港元)。



#### 32. FINANCIAL INSTRUMENTS (continued)

# (b) Financial risk management objectives and policies (continued)

#### Credit risk and impairment assessment (continued)

Collective assessments (continued)

The Group writes off a financial asset when there is information indicating that the counterparty is in severe financial difficulty and there is no realistic prospect of recovery, for example, when the counterparty has been placed under liquidation or has entered into bankruptcy proceedings. Financial assets written off may still be subject to enforcement activities under the Group's recovery procedures, taking into account legal advice where appropriate.

#### Bills receivables

In determining the ECL for bills receivables, the Directors have considered the bills received by the Group with a maturity period of less than one year are assessed on 12m ECL by reference to the external credit rating of relevant banks, and concluded that the credit risk inherent in the Group's outstanding bills receivables is insignificant as at 31 December 2024 and 2023.

#### Other receivables

In determining the ECL for other receivables, the Directors have made periodic collective assessment as well as individual assessment on the recoverability of other receivables, based on historical settlement records, past experience, and also forward-looking information, as appropriate. For the years ended 31 December 2024 and 2023, the Group has considered the consistently low historical default rate of other receivables in connection with payments, and concluded the ECL of the Group's outstanding other receivables is insignificant.

#### Debt instruments at FVTOCI

At 31 December 2024, the Group is exposed to concentration of credit risk on its debt instruments at FVTOCI as 88% (2023: 86%) of the total debt are concentrated in one (2023: one) bond security listed on the Irish Stock Exchange (2023: Irish Stock Exchange) and issued by one (2023: one) listed issuer in Hong Kong. The Group's listed bond securities are exposed to credit risk due to the default of repayment by the bond issuers.

### 32. 金融工具(續)

# (b) 財務風險管理目標及政策

#### 信貸風險及減值評估(續)

整體評估(續)

倘有資料顯示對手方面對嚴重財務困難,且實際上並無收回款項的前景(如對手方被清盤或進入破產訴訟),本集團會撤銷金融資產。於適當時,在考慮法律意見後,本集團可能仍會根據收款程序處理被撤銷的金融資產。

#### 應收票據

於釐定應收票據的預期信貸虧損 時,董事已考慮本集團已收票據 於一年內到期,均按十二個月預 期信貸虧損作並參照相關銀行的 外部信貸評級評估,並得出結論 本集團於二零二四年及二零二三 年十二月三十一日未到期應收票 據的內在信貸風險微不足道。

#### 其他應收賬款

#### 按公平值計入其他全面收益之債 務工具

於二零二四年十二月三十一日, 本集團的按公平值計入其他全面 快益之債務工具有集中信貸 險,在債務總額中,88%(二零 二三年:86%)集中在一間(二零 二三年:一間)在香港上市的(二零石)在愛爾蘭證券交易所(二零二三年:愛爾蘭證券交易所(二三三年:愛爾蘭證券交易所(二三三年:愛爾蘭證券交易所(二三三年:愛爾蘭證券交易所)上債券證券承受信貸風險,原因是債券發行人可能拖欠還款。



### 32. FINANCIAL INSTRUMENTS (continued)

# (b) Financial risk management objectives and policies (continued)

**Credit risk and impairment assessment** (continued) Debt instruments at FVTOCI (continued)

During the years ended 31 December 2024 and 2023, defaults of a bond issuer in making payments of interest and principal for its indebtedness indicated significant increase in credit risk and deterioration of repayment ability. Thus, credit loss allowance of two of debt instruments at FVTOCI are measured on lifetime ECL basis.

The Group had engaged an independent qualified valuer to perform ECL assessment on these debt instruments by determining an appropriate probability of default, the estimated loss given default of each debt instrument and forward-looking adjustments. The Directors work closely with the independent qualified valuer to establish the appropriate valuation techniques and inputs to the model.

During the year ended 31 December 2024, ECL on debt instruments at FVTOCI of HK\$82,934,000 was recognised in profit or loss (2023: HK\$270,000).

For the remaining debt instruments at FVTOCI issued by other bonds issuer, the Directors considered that the credit risk on these investments is limited as the bonds securities listed on the Irish Stock Exchange (2023: Irish Stock Exchange) and issued by listed issuer in Hong Kong with good creditability. The Directors assess 12m ECL on these debt instruments at FVTOCI based on the default rates published by major international credit rating agencies that are applicable to the respective debts instruments. As a result of this assessment, the Directors are of the opinion that the ECL on these debt instruments is insignificant.

### 32. 金融工具(續)

#### (b) 財務風險管理目標及政策 (續)

### 信貸風險及減值評估(續)

按公平值計入其他全面收益之債務工具(續)

截至二零二四年及二零二三年十二月三十一日止年度,一名債券發行人未能就其債務支付利息及本金,顯示信貸風險大幅增加及還款能力惡化。因此,按公平值計入其他全面收益的兩項債務工具的信貸虧損撥備乃按全期預期信貸虧損基準計量。

本集團已委聘獨立合資格估值師 透過釐定合適的違約概率、各債 務工具的估計違約損失率及前瞻 性調整,對該等債務工具進行預 期信貸虧損評估。董事與獨立合 資格估值師緊密合作,共同制定 模型之適當估值技術及輸入數 據。

截至二零二四年十二月三十一日 止年度,按公平值計入其他全面 收益之債務工具的預期信貸虧損 82,934,000港元(二零二三年: 270,000港元)已於損益確認。



#### 32. FINANCIAL INSTRUMENTS (continued)

# (b) Financial risk management objectives and policies (continued)

#### Credit risk and impairment assessment (continued)

Amounts due from fellow subsidiaries

For amounts due from fellow subsidiaries, in order to minimise the credit risk, Directors continuously monitor the settlement status and the level of exposure to ensure that follow-up action is taken to recover overdue debts. In the opinion of the Directors, the probability of default is negligible as these fellow subsidiaries either have the financial capacity to meet its contractual cash flow obligations in the near term or is financially supported by the ultimate holding company, and concluded that the credit risk is insignificant. Accordingly, the ECL on amounts due from fellow subsidiaries is insignificant.

#### Bank balances

The Directors considers the bank balances that are deposited with the financial institutions with good credit rating to be low credit risk financial assets. The management considers the bank balances are short-term in nature and the probability of default is negligible on the basis of high-credit-rating issuers, and accordingly, ECL was considered as insignificant.

#### Financial guarantee contracts

For financial guarantee contracts, the maximum amount that the Group has guaranteed under the respective contracts was HK\$8,190,000 as at 31 December 2024 (2023: HK\$12,441,000). At the end of the reporting period, the Directors have performed impairment assessment, and concluded that there has been no significant increase in credit risk since initial recognition of the financial guarantee contracts. Accordingly, the loss allowance for financial guarantee contracts issued by the Group is measured at an amount equal to 12m ECL. The management considers the probability of default is low and accordingly, ECL was considered as insignificant. Details of the financial guarantee contracts are set out in Note 35.

### 32. 金融工具(續)

### (b) 財務風險管理目標及政策 (續)

#### 信貸風險及減值評估(續)

應收同系附屬公司款項

#### 銀行結餘

董事認為存放於信貸評級良好的 金融機構之銀行結餘為低信貸風 險金融資產。管理層認為銀行結 餘年期短,且信貸評級良好的發 行方違約機會極微,因此預期信 貸虧損被視為微不足道。

#### 財務擔保合約



### 32. FINANCIAL INSTRUMENTS (continued)

# (b) Financial risk management objectives and policies (continued)

#### Liquidity risk

In the management of the liquidity risk, the Group monitors and maintains a level of cash and cash equivalents deemed adequate by the management to finance the Group's operations and mitigate the effects of fluctuations in cash flows. The Directors monitor the utilisation of bank borrowings and ensures compliance with loan covenants during the year.

The Group relies on bank borrowings as a significant source of liquidity. At 31 December 2024, the Group has available unutilised bank borrowing facilities of HK\$7,758,635,000 (2023: HK\$8,105,347,000).

The following table details the Group's remaining contractual maturity for its non-derivative financial liabilities. The table has been drawn up based on the undiscounted cash flows of financial liabilities based on the earliest date on which the Group can be required to pay. The maturity dates for other non-derivative financial liabilities are based on the agreed repayment dates.

The tables include both interest and principal cash flows. To the extent that interest flows are floating rate, the undiscounted amount is derived from interest rate curve at the end of the reporting period.

### 32. 金融工具(續)

### (b) 財務風險管理目標及政策 (續)

#### 流動資金風險

本集團為管理流動資金風險,監 控現金及現金等值項目的水平, 將其維持於管理層認為充足的水 平,來撥支本集團的營運,並減 低現金流量波動的影響。於年 內,董事監控銀行借貸的使用情 況,確保符合貸款契諾。

本集團依賴銀行借貸作為流動資金的主要來源。於二零二四年十二月三十一日,本集團未動用的銀行信貸額度為7,758,635,000港元(二零二三年:8,105,347,000港元)。

下表詳述本集團餘下非衍生金融 負債的合約到期情況,乃根據本 集團須支付金融負債最早之日的 非折現現金流量編製。其他非衍 生金融負債之到期日按經協定的 還款日期釐定。

表格包括利息及本金現金流量。 倘利息流為浮息,非折現金額按 報告期間結束當日之利率曲線釐 定。



### 32. FINANCIAL INSTRUMENTS (continued)

### 32. 金融工具(續)

(b) Financial risk management objectives and policies (continued)

Liquidity risk (continued)

Liquidity and interest risk tables

(b) 財務風險管理目標及政策 (續) 流動資金風險(續) 流動資金及利率風險表

				Over	Over	Over			
		Weighted		3 months	1 year	2 years			
		average	On demand	but not	but not	but not		Total	
		effective	or less than	more than	more than	more than	Over	undiscounted	Carrying
		interest rate	3 months	1 year	2 years	5 years	5 years	cash flows	amount
		加權平均	按要求或	三個月以上	一年以上	兩年以上		未貼現現金	
		實際利率	三個月內	但不超過一年	但不超過兩年	但不超過五年	五年以上	流量總額	賬面值
		%	HK\$'000	HK\$'000	HK\$'000	HK\$'000	HK\$'000	HK\$'000	HK\$'000
		%	千港元	千港元	千港元	千港元	千港元	千港元	千港元
At 31 December 2024	於二零二四年十二月三十一日								
Non-derivative financial liabilities	非衍生金融負債								
Trade and other payables	貿易及其他應付賬款	-	1,085,568	-	-	-	-	1,085,568	1,085,568
Bills payables	應付票據	-	516,196	-	-	-	-	516,196	516,196
Dividends payable	應付股息	-	374,400	-	-	-	-	374,400	374,400
Amounts due to fellow subsidiaries	應付同系附屬公司款項	-	46,681	-	-	-	-	46,681	46,681
Bank borrowings	銀行借貸								
- fixed rate	- 固息	2.44	241,796	351,965	-	-	-	593,761	585,974
- variable rate	- 浮息	5.51	272,938	841,055	1,198,813	632,418	-	2,945,224	2,692,308
Lease liabilities	租賃負債	4.90	138	433	10	44	1,063	1,688	1,397
			2,537,717	1,193,453	1,198,823	632,462	1,063	5,563,518	5,302,524
Financial guarantee contracts	財務擔保合約	-	8,190	-	-	-	-	8,190	8,190



### 32. FINANCIAL INSTRUMENTS (continued)

### 32. 金融工具(續)

(b) Financial risk management objectives and policies (continued)

Liquidity risk (continued)

Liquidity and interest risk tables (continued)

(b) 財務風險管理目標及政策 (續)

流動資金風險(續)

流動資金及利率風險表(續)

			Over	Over	Over			
	Weighted		3 months	1 year	2 years			
	average	On demand	but not	but not	but not		Total	
	effective	or less than	more than	more than	more than	Over	undiscounted	Carrying
	interest rate	3 months	1 year	2 years	5 years	5 years	cash flows	amount
	加權平均	按要求或	三個月以上	一年以上	兩年以上		未貼現現金	
	實際利率	三個月內	但不超過一年	但不超過兩年	但不超過五年	五年以上	流量總額	賬面值
	%	HK\$'000	HK\$'000	HK\$'000	HK\$'000	HK\$'000	HK\$'000	HK\$'000
	%	千港元	千港元	千港元	千港元	千港元	千港元	千港元
於一零二三年十二月三十一日								
	_	1,084,692	_	_	_	_	1,084,692	1,084,692
應付票據	_	477,593	-	-	_	-	477,593	477,593
應付股息	_	187,200	-	-	-	-	187,200	187,200
應付同系附屬公司款項	-	46,767	-	-	-	-	46,767	46,767
銀行借貸								
一固息	2.45	325,239	639,701	-	-	-	964,940	951,394
- 浮息	6.44	-	846,683	1,220,018	1,989,609	-	4,056,310	3,500,000
租賃負債	4.86	140	440	234	41	1,101	1,956	1,638
		2,121,631	1,486,824	1,220,252	1,989,650	1,101	6,819,458	6,249,284
財務擔保会約	_	12 441	_	_	_	_	19 441	12,441
	應付股息 應付同系附屬公司款項 銀行借貸 一固息 一浮息	average effective interest rate 加權平均實際利率 % % % % % % % % % % % % % % % % % % %	average on demand or less than interest rate interest rate	Weighted average	Weighted average On demand but not but not effective or less than more than more than interest rate 加権平均 按要求或 三個月以上 一年以上 實際利率 三個月內 但不超過一年 但不超過兩年 份 HK\$*000 HK\$*000 份 千港元 千港元 千港元 千港元 千港元   於二零二三年十二月三十一日 非衍生金融負債 貿易及其化應付賬款 一 1,084,692 一 一 一 一 一 一 一 一 一 一 一 一 一 一 一 一 一 一 一	Weighted average   On demand   but not   b	Weighted average	Weighted average   On demand   average   On demand   effective   or less than   more than   more than   more than   more than   more than   Over   undiscounted   interest rate   3 months   1 year   2 years   5 years   5 years   cash flows   memore han   more than   more than   more than   Dver   undiscounted   memore han   more than   more than   Dver   undiscounted   memore han   more than   more than   more than   Dver   undiscounted   memore han   more than   more than   more than   Dver   undiscounted   memore han   more than   more than   more than   Dver   undiscounted   memore han   more than   more than   more than   more than   Dver   undiscounted   memore han   more than   Dver   undiscounted   memore han   more than   more tha

At 31 December 2024 and 2023, there are no bank borrowings with a repayment on demand clause.

於二零二四年及二零二三年十二 月三十一日,無具應要求償還條 款的銀行借款。



#### 32. FINANCIAL INSTRUMENTS (continued)

# (c) Fair value measurements of financial instruments Fair value of the Group's financial assets that are measured at fair value on a recurring basis

Some of the Group's financial assets are measured at fair value at the end of each reporting period. The following table gives information about how the fair values of these financial assets are determined (in particular, the valuation techniques and inputs used), as well as the level of the fair value hierarchy into which the fair value measurements are categorised (Levels 1 to 3) based on the degree to which the inputs to the fair value measurements is observable.

### 32. 金融工具(續)

#### (c) 金融工具的公平值計量 根據經常性基準按公平值計量之 本集團金融資產之公平值

本集團部分金融資產於各報告期間結束當日按公平值計量。下表所載資料説明如何釐定該等金融資產之公平值(尤其是所用估值技術及輸入數據),以及以公平值計量輸入數據之可觀察程度為基礎對公平值計量方式劃分之公平值架構級別(第一至第三級)。

Financial assets 金融資產	31 Dec	ue as at cember ·一日的公平值	Fair value hierarchy	Valuation techniques and key inputs 估值技術及主要輸入數據	Significant unobservable inputs 重大不可觀察輸入數據	Relationship of unobservable inputs to fair value 不可觀察輸入值與公平值的關係
业队只压			ムーは不得級別	旧但汉州以工女册八数琢	主八十可断示册八数冰	ムー圧切開水
	2024	2023				
	二零二四年	二零二三年				
	HK\$'000	HK\$'000				
	千港元	千港元				
(i) Listed securities classified a equity instruments at FVTP	,,	2,037,804	1	Quoted bid prices in active market.	N/A	N/A
(i) 分類為按公平值計入損益之 工具之上市證券				活躍市場所報買入價。	不適用	不適用
(ii) Listed bond securities class as debt instruments at FVT		96,452	2	Quoted prices over-the- counter markets.	N/A	N/A
(ii) 分類為按公平值計入其他多 收益之債務工具之上市債券				場外市場報價。	不適用	不適用

There were no transfers between Level 1 and 2 during the years ended 31 December 2024 and 2023.

The Directors consider that the carrying amounts of other financial assets and financial liabilities recorded at amortised cost approximate to their fair values.

於截至二零二四年及二零二三年 十二月三十一日止年度,第一級 與第二級之間並無轉移。

董事認為,其他按攤銷成本列賬 的金融資產及金融負債的賬面值 與其公平值相若。



### 33. CAPITAL AND OTHER COMMITMENTS 33. 資本及其他承擔

2024 2023 二零二四年 二零二三年 HK\$'000 HK\$'000 千港元 千港元 Capital expenditure contracted for but not 已訂約但未於綜合財務報表作出撥備 provided in the consolidated financial 之資本開支: statements for: - acquisition of property, plant and -購買物業、廠房及設備 78,675 equipment 33,867

### 34. OPERATING LEASING ARRANGEMENTS 34. 經營租賃安排

2023 二零二三年
HK\$'000 千港元
58,081
_

The Group's investment properties are rented to third parties for periods up to 7 years (2023: 7 years) at fixed predetermined amounts.

本集團之投資物業均按預早釐定之定額 租金租予第三方,租期最長為7年(二零 二三年:7年)。



### 34. OPERATING LEASING ARRANGEMENTS 34. 經營租賃安排(續)

(continued)

Lease payments receivable on leases are as follows:

有關租賃的應收租賃付款如下:

		<b>2024</b> 二零二四年 <b>HK\$'000</b> 千港元	2023 二零二三年 HK\$'000 千港元
Within one year	一年內	45,466	47,119
In the second year	於第二年	38,697	42,945
In the third year	於第三年	36,206	36,271
In the fourth year	於第四年	35,949	34,643
In the fifth year	於第五年	35,140	34,415
After five years	五年後	8,688	36,268
		200,146	231,661

# 35. FINANCIAL GUARANTEES CONTRACTS

The Group provided guarantees with maximum exposure amounting to HK\$8,190,000 as at 31 December 2024 in respect of bank mortgage loans granted to purchasers of the Group's properties (2023: HK\$12,441,000). In the opinion of the Directors, the fair values of these financial guarantee contracts of the Group are insignificant at initial recognition and the Directors consider that the possibility of default of the parties involved is remote, accordingly, no value has been recognised at the inception of the guarantee contracts and at the end of the reporting period as at 31 December 2024 and 2023.

Guarantees are given to banks with respect to loans procured by the purchasers of the Group's properties. Such guarantees will be released by banks upon delivery of the properties to the purchasers and completion of the registration of the relevant mortgaged properties.

### 35. 財務擔保合約

於二零二四年十二月三十一日,本集團就授予本集團物業買家的銀行按揭貸款提供最高風險擔保8,190,000港元(二零二三年:12,441,000港元)。董事認為,本集團該等財務擔保合約的公平值於初始確認時並不重大,且董事認為參與各方違約的機會極微,因此,於二零二四年及二零二三年十二月三十一日,於擔保合約成立時及報告期間結束當日並無確認價值。

擔保乃就本集團物業買家所獲貸款而提 供予銀行。該等擔保將於向買家交付物 業及完成相關按揭物業登記後由銀行解 除。



#### 36. CONTINGENT LIABILITIES

On 3 August 2011, Annuity & Re Life Ltd (the "Petitioner"), the non-controlling shareholder of Kingboard Copper Foil Holdings Limited ("KBCF"), presented a petition in the Supreme Court of Bermuda (the "Petition") in respect of KBCF against its controlling shareholders based on a complaint that the affairs of KBCF had been and/or were being conducted in a manner which was oppressive or unfairly prejudicial to the Petitioner.

The controlling shareholders of KBCF were eventually successful in defending the case following a favourable judgement by the Bermuda Court of Appeal dated 24 March 2017. Subsequently, the Petitioner filed an appeal with the Privy Council. Such appeal was withdrawn by the Petitioner following a settlement agreement reached by the Petitioner and the respondents in the Petition.

During the year ended 31 December 2019, the controlling shareholders of KBCF had purchased all of the remaining issued and outstanding ordinary shares in the capital of KBCF and KBCF has become a wholly-owned subsidiary of the Group.

On 22 October 2018, the Petitioner commenced an action in the Supreme Court of Bermuda under Civil Jurisdiction 2018: No. 359 against the respondents in the Petition based on purported breach of the settlement agreement (the "Settlement Action").

On 22 October 2020, the Group filed in an application for striking out part of the Petitioner's claim under the Settlement Action (the "Strike-Out Application"). The Strike Out Application was unsuccessful and the substantive proceedings in the Settlement Action are continuing.

The trial was originally listed for a five-day hearing from 16 January to 20 January 2023. On 7 December 2022, the Petitioner made an application for a Letter of Request to be issued by the Supreme Court of Bermuda and addressed to the Supreme Court of Singapore (the "Singapore Letter of Request") for its assistance in the ordering against two Singapore brokers for production of certain documents in their possession, and for adjournment of the trial in the Settlement Action for a period at least two months. Further to a hearing on 14 December 2022, the issue of the Singapore Letter of Request and the adjournment were ordered by the Court. Despite the adjournment, expert reports were exchanged on 16 November 2022, and a joint expert report has been filed on or around 22 December 2022.

### 36. 或然負債

於二零一一年八月三日,建滔銅箔集團有限公司(「建滔銅箔」) 非控股股東Annuity & Re Life Ltd(「呈請人」) 根據一項指建滔銅箔事務已經或現正進行的方式乃壓榨或不合理地不利於呈請人的投訴,針對建滔銅箔控股股東向百慕達高級法院遞交呈請書(「呈請」)。

建滔銅箔控股股東最終於二零一七年三月二十四日獲百慕達上訴法院頒下有利裁決而成功就該案抗辯。呈請人其後向樞密院提出上訴。經呈請人與呈請的答辯人達成和解協議後,呈請人撤回有關上訴。

截至二零一九年十二月三十一日止年度,建滔銅箔控股股東已收購建滔銅箔股本中所有餘下已發行及發行在外的普通股,而建滔銅箔成為本集團全資附屬公司。

於二零一八年十月二十二日,呈請人根據民事司法管轄範圍2018:第359號針對呈請的答辯人向百慕達高等法院提出訴訟,表示違反和解協議(「和解訴訟」)。

於二零二零年十月二十二日,本集團提 交申請撤銷呈請人根據和解訴訟提出的 部分申索(「撤銷申請」)。撤銷申請未獲 成功,因此和解訴訟中的實質性程序仍 在繼續。



#### 36. CONTINGENT LIABILITIES (continued)

On 27 July 2023, the Petitioner made another application for a Letter of Request to be issued by the Supreme Court of Bermuda and addressed to the High Court of Hong Kong Special Administrative Region of the PRC (the "Hong Kong Letter of Request") for its assistance in ordering a bank in Hong Kong for production of certain documents in their possession. Further to a hearing on 24 August 2023, the issue of the Hong Kong Letter of Request was ordered by the Court on 7 September 2023.

On 18 September 2023, the Petitioner filled a Notice to Admit Facts requiring the Group to admit several facts related to and/or referred to in the evidence in support of the Hong Kong Letter of Request. On 28 September 2023, the Group filed a Notice of Non-Admission.

On 27 June 2024, the Petitioner made a further application for a Letter of Request to be issued by the Supreme Court of Bermuda and addressed to the High Court of Hong Kong Special Administrative Region of the PRC (the "Second Hong Kong Letter of Request") for its assistance in ordering a bank in Hong Kong for production of certain documents in their possession. Further to a hearing on 8 August 2024, the issue of the Second Hong Kong Letter of Request was ordered by the Court.

On 5 February 2025, the Petitioner made another application for a Letter of Request to be issued by the Supreme Court of Bermuda and addressed to the High Court of Hong Kong Special Administrative Region of the PRC (the "Third Hong Kong Letter of Request") for its assistance in ordering the bank in Hong Kong for production of further details in their possession. As of the date of this annual report, the Court has not yet ordered the issue of the Third Hong Kong Letter of Request.

The trial of this matter is listed for 23 to 26 June and 30 June 2025.

Based on the advice of the Company's Bermuda Counsel to date, the management is of the opinion that the Settlement Action appears to be intrinsically defective and that the Company should have a more than reasonable chance to succeed. Accordingly, no provision for liability has been made in connection with this claim.

### 36. 或然負債(續)

於二零二三年七月二十七日,呈請人向 中國香港特別行政區高等法院再次申請 由百慕達最高法院發出請求書(「香港請 求書」),請求其協助下令一家香港銀行 出示彼等所管有的若干文件。繼二零 二三年八月二十四日的聆訊後,法院於 二零二三年九月七日下令發出香港請求 書。

於二零二三年九月十八日,呈請人填寫 自認事實通知,要求本集團承認與證明 香港請求書的證據有關及/或證據提述 的若干事實。於二零二三年九月二十八 日,本集團提交不予接納通知書。

於二零二四年六月二十七日,呈請人向中國香港特別行政區高等法院進一步申請由百慕達最高法院發出請求書(「第二份香港請求書」),請求其協助下令一家香港銀行出示彼等所管有的若干文件。繼二零二四年八月八日的聆訊後,法院下令發出第二份香港請求書。

於二零二五年二月五日,呈請人向中國 香港特別行政區高等法院再次申請由百 慕達最高法院發出請求書(「第三份香港 請求書」),請求其協助下令一家香港銀 行出示彼等所管有的詳細資料。截至本 年報日期,法院尚未頒令發出第三份香 港請求書。

該案定於二零二五年六月二十三日至 二十六日以及六月三十日進行審理。

根據本公司百慕達法律顧問迄今為止的 意見,管理層認為,和解訴訟似乎在本 質上有缺陷,本公司極有可能勝訴。因 此,本集團概無就該申索計提責任撥 備。



#### 37. RETIREMENT BENEFITS SCHEMES

The Group participates in both a defined contribution scheme which was registered under the Occupational Retirement Schemes Ordinance (the "ORSO Scheme") and a Mandatory Provident Fund Scheme which was established under the Mandatory Provident Fund Schemes Ordinance in December 2000 (the "MPF Scheme"). The assets of the schemes are held separately from those of the Group and are invested in funds under the control of independent trustees. Employees who were members of the ORSO Scheme prior to the establishment of the MPF Scheme are members of both the ORSO Scheme and the MPF Scheme, whereas all new employees joining the Group on or after December 2000 are required to join the MPF Scheme. The ORSO Scheme was funded by monthly contributions from both employees and the Group at 10% of an employee's salary. Under the MPF Scheme, the employer and its employees each required to make contributions to the scheme at 5% of the employees' relevant income, subject to a cap of monthly relevant income of HK\$30,000 (2023: HK\$30,000).

Employees of subsidiaries in the PRC are members of the state-sponsored pension schemes operated by the PRC government. The subsidiaries are required to contribute a certain percentage of their payrolls to the pension schemes to fund the benefits. The only obligation of the Group with respect to the pension schemes is to make the required contributions.

Payments to the ORSO Scheme, the MPF Scheme and the state-sponsored pension schemes of HK\$40,700,000 had been charged to profit or loss (2023: HK\$41,300,000). As at 31 December 2024, contributions of HK\$3,130,000 due in respect of the reporting period had not been paid over to the plans (2023: HK\$3,180,000). The amounts were paid subsequently to the end of the reporting period. There is no forfeited contributions that may be used to reduce the existing level of contributions under the Group's MPF Scheme and state-sponsored pension schemes.

### 37. 退休福利計劃

本集團同時參加一項根據職業退休計劃 條例註冊之定額供款計劃(「職業退休計 劃1)及根據強制性公積金條例於二零零 零年十二月成立之強制性公積金計劃 (「強積金計劃」)。該等計劃之資產與本 集團之資產分開持有, 並投資於由獨立 信託人控制之基金。於成立強積金計劃 之前已參加職業退休計劃之僱員,同時 成為職業退休計劃及強積金計劃之成 員,而所有於二零零零年十二月或之後 加入本集團之新僱員必須參加強積金計 劃。僱員及本集團均按照僱員薪金之 10%每月就職業退休計劃作出供款。 根據強積金計劃,僱主及其僱員各自須 按僱員相關收入5%向計劃作出供款, 每月相關收入上限為30.000港元(二零 二三年:30,000港元)。

中國附屬公司之僱員為中國政府運作之 國家資助退休計劃成員。該等附屬公司 須將薪金支出之某一百分比投入退休計 劃,以支付有關福利。本集團就退休計 劃履行之唯一責任為支付所需供款。

向職業退休計劃、強積金計劃及國家資助退休計劃支付之供款約為40,700,000港元(二零二三年:41,300,000港元),已自損益中扣除。於二零二四年十二月三十一日,於報告期間到期之供款3,130,000港元(二零二三年:3,180,000港元)並未付予該等計劃。該等款項於報告期間結束後已經支付。在本集團的強積金計劃及國家資助退休計劃下,並無需要沒收供款以降低現有供款水平。



# 38. RECONCILIATION OF LIABILITIES ARISING FROM FINANCING ACTIVITIES

The table below details changes in the Group's liabilities arising from financing activities, including both cash and non-cash changes. Liabilities arising from financing activities are those for which cash flows were, or future cash flows will be, classified in the Group's consolidated statement of cash flows as cash flows from financing activities.

# 38. 融資活動產生之負債之對賬

下表詳列本集團融資活動產生之負債變動,包括現金及非現金變動。融資活動產生之負債是現金流量已於、或未來現金流量將於本集團的綜合現金流量表分類為融資活動所得現金流量的負債。

		Lease liabilities 租賃負債 HK\$'000 千港元	Borrowings 借款 HK\$'000 千港元	Interest payable 應付利息 HK\$'000 千港元	Dividends payable 應付股息 HK\$'000 千港元	Total 總計 HK\$'000 千港元
At 1 January 2023	於二零二三年一月一日	1,853	4,400,000	_	468,000	4,869,853
Financing cash flows	融資現金流量	(629)	57,054	(285, 159)	(1,092,000)	(1,320,734)
New leases entered	新訂租賃	363	-	-	_	363
Interest expense capitalised in the	在建工程的資本化利息開支			11 505		11 505
construction in progress Interest expense recognised in the	於綜合損益表確認的利息開支	_	-	11,535	-	11,535
consolidated statement of	<b>水砂口快血水堆砂时们心用</b> 人					
profit or loss		70	_	273,624	_	273,694
Dividends declared	已宣派股息	_	-	_	811,200	811,200
Exchange adjustments	匯兑調整	(19)	(5,660)	_	-	(5,679)
At 31 December 2023	於二零二三年十二月三十一日	1,638	4,451,394	_	187,200	4,640,232
Financing cash flows	融資現金流量	(626)	(1,159,563)	(268,147)	(499,200)	(1,927,536)
New leases entered Interest expense capitalised in the	新訂租賃 在建工程的資本化利息開支	345	-	-	-	345
construction in progress	<u> </u>	_	_	13,040	_	13,040
Interest expense recognised in the	於綜合損益表確認的利息開支			10,010		10,010
consolidated statement of						
profit or loss		65	-	255,107	-	255,172
Dividends declared	已宣派股息	-	-	-	686,400	686,400
Exchange adjustments	匯兑調整	(25)	(13,549)	-	-	(13,574)
A104 B 1 0004	<b>₩</b> - <b>#</b> - <b>#</b> /- <b>1</b> - <b>1</b>	4.00=	0.00.000		074.400	0.054.050
At 31 December 2024	於二零二四年十二月三十一日	1,397	3,278,282		374,400	3,654,079



#### 39. RELATED PARTY TRANSACTIONS

### 39. 關連人士交易

Other than as disclosed elsewhere in those consolidated financial statements, the Group entered into the following significant transactions with related parties during the year:

除該等綜合財務報表其他部分所披露者 外,本集團與關連人士在年內進行之重 大交易如下:

			2024 二零二四年 HK\$'000 千港元	2023 二零二三年 HK\$'000 千港元
(i) Sales of goods provided to fellow subsidiaries	(i)	向同系附屬公司銷售貨品	3,764,636	3,488,683
(ii) Purchases of goods from fellow subsidiaries	(ii)	向同系附屬公司採購貨品	790,900	586,463
(iii) Sales of laminates and copper foil to a shareholder with significant influence over the ultimate holding company	(iii)	向最終控股公司具重大影響力的 股東銷售覆銅面板及銅箔	421,333	455,085
(iv) Purchases of machineries from a shareholder with significant influence over the ultimate holding company	(iv)	向最終控股公司具重大影響力的 股東採購機器	83,841	119,788

The transactions above constituted continuing connected transactions of the Company under chapter 14A of the Listing Rules.

根據上市規則第14A章,上述交易構成 本公司的持續關連交易。

#### Compensation of key management personnel

The remuneration of the Directors and other members of key management during the year is as follows:

#### 主要管理人員酬金

年內,董事及其他主要管理人員之酬金 如下:

		2024 二零二四年 HK\$'000 千港元	2023 二零二三年 HK\$'000 千港元
Short-term employee benefits Post-employment benefits Share-based payments	短期僱員福利 退休後福利 股份形式付款	87,682 1,024 -	86,827 915 39,378
		88,706	127,120

The remuneration of the Directors and key executives is determined with reference to the performance of individuals and market trends.

董事及主要行政人員之酬金會考慮個別 員工表現及市場趨勢後釐定。



# 40. PARTICULARS OF PRINCIPAL SUBSIDIARIES OF THE COMPANY

Details of the Company's principal subsidiaries at 31 December 2024 and 2023 are as follows:

# 40. 本公司主要附屬公司之詳情

於二零二四年及二零二三年十二月 三十一日,本公司主要附屬公司之詳情 如下:

Name of subsidiary 附屬公司名稱	Place of incorporation/ registration and operation 註冊成立/登記及營業地點	Issued and fully paid share capital/registered capital 已發行及 繳足股本/註冊資本	本集團持有的		Principal activities 主要業務
			<b>2024</b> 二零二四年 %	<b>2023</b> 二零二三年 %	
Excel First Investments Limited 卓先投資有限公司	British Virgin Islands# 英屬處女群島#	US\$1 1美元	100	100	Investment holding 投資控股
KBCF 建滔銅箔	Bermuda# 百慕達#	US\$72,250,000 72,250,000美元	100	100	Investment holding 投資控股
Kingboard Laminates Limited 建滔積層板有限公司	Hong Kong# 香港#	HK\$10,580,002 10,580,002港元	100	100	Investment holding 投資控股
Hong Kong Copper Foil Limited 香港銅箔有限公司	British Virgin Islands/Hong Kong 英屬處女群島/香港	US\$47,057,290 47,057,290美元	100	100	Investment holding and trading of copper 投資控股及銅之貿易
Kingboard (Fogang) Insulated Material Company Limited 建滔 (佛岡) 絕緣材料有限公司	PRC <sup>1</sup> 中國 <sup>1</sup>	US\$6,115,000 6,115,000美元	100	100	Manufacture and distribution of bleached kraft paper 製造及分銷漂白木槳紙
Kingboard (Fogang) Laminates Co. Limited 建滔 (佛岡) 積層板有限公司	PRC <sup>1</sup> 中國 <sup>1</sup>	US\$29,466,000 29,466,000美元	100	100	Manufacture and distribution of laminates 製造及分銷覆銅面板
Kingboard (Fogang) Paper Laminates Co., Ltd. 建滔 (佛岡) 積層紙板有限公司	PRC¹ 中國¹	US\$17,936,576 17,936,576美元	100	100	Manufacture and distribution of laminates 製造及分銷覆銅面板
Kingboard Electronic Raw Material (Jiangyin) Co., Ltd. 建滔電子材料 (江陰) 有限公司	PRC <sup>1</sup> 中國 <sup>1</sup>	US\$30,000,000 30,000,000美元	100	100	Manufacture and distribution of laminates 製造及分銷覆銅面板
Jiangmen Kingboard Laminates Co., Ltd. 江門建滔積層板有限公司	PRC <sup>1</sup> 中國 <sup>1</sup>	HK\$242,800,000 242,800,000港元	100	100	Manufacture and distribution of laminates 製造及分銷覆銅面板



# 40. PARTICULARS OF PRINCIPAL SUBSIDIARIES OF THE COMPANY

# 40. 本公司主要附屬公司之詳情(續)

(continued)

Name of subsidiary 附屬公司名稱	Place of incorporation/ registration and operation 註冊成立/登記及營業地點	Issued and fully paid share capital/registered capital 已發行及 缴足股本/註冊資本	Proportion of the ownership interest held by the Group 本集團持有的 所有權百分比		Principal activities 主要業務
			<b>2024</b> 二零二四年 %	<b>2023</b> 二零二三年 %	
Kingboard (Jiangsu) Chemical Co., Ltd. 建滔 (江蘇) 化工有限公司	PRC <sup>1</sup> 中國 <sup>1</sup>	US\$32,000,000 32,000,000美元	100	100	Manufacture and distribution of chemicals 製造及分銷化工產品
Kingboard Laminates (Kunshan) Co., Ltd. 建滔積層板 (昆山) 有限公司	PRC <sup>1</sup> 中國 <sup>1</sup>	US\$32,010,000 32,010,000美元	100	100	Manufacture and distribution of laminates 製造及分銷覆銅面板
Kingboard (Guangdong) Electronic Special Materials Co., Ltd. 建滔 (廣東) 電子專用材料有限公司	PRC <sup>1</sup> 中國 <sup>1</sup>	US\$13,700,000 13,700,000美元	100	100	Manufacture and distribution of glass fabric 製造及分銷玻璃纖維布
Kingboard (Guangzhou) Electronic Material Manufacturing Co., Ltd. 建滔 (廣州) 電子材料製造有限公司	PRC¹ 中國¹	RMB250,000,000 人民幣250,000,000	100	100	Manufacture and distribution of chemicals 製造及分銷化工產品
Kingboard (Jiangyin) Composite Material Co., Ltd. 建滔(江陰) 複合材料有限公司	PRC¹ 中國¹	US\$85,000,000 85,000,000美元	100	100	Manufacture and distribution of laminates 製造及分銷覆銅面板
Jiangmen Kingboard Electronics Development Company Limited 江門建滔電子發展有限公司	PRC¹ 中國¹	US\$26,000,000 26,000,000美元	100	100	Manufacture and distribution of laminates 製造及分銷覆銅面板
Kingboard (Qingyuan) Electronic Materials Co., Ltd. 建滔(清遠) 電子材料有限公司	PRC¹ 中國¹	US\$25,000,000 25,000,000美元	100	100	Manufacture and distribution of glass fabric 製造及分銷玻璃纖維布
Qing Yuan Kai Rong De Electronic Special Materials Co., Ltd. 清遠凱榮德電子專用材料有限公司	PRC <sup>1</sup> 中國 <sup>1</sup>	RMB130,000,000 人民幣130,000,000	100	100	Manufacture and distribution of glass fabric 製造及分銷玻璃纖維布



# 40. PARTICULARS OF PRINCIPAL SUBSIDIARIES OF THE COMPANY

# 40. 本公司主要附屬公司之 詳情(續)

(continued)

Name of subsidiary 附屬公司名稱	Place of incorporation/ registration and operation 註冊成立/登記及營業地點	Issued and fully paid share capital/registered capital 已發行及 繳足股本/註冊資本	the ow interes by the	<b>Group</b> 持有的	Principal activities 主要業務
			<b>2024</b> 二零二四年 %	<b>2023</b> 二零二三年 %	
Qing Yuan Chung Shun Century Electronic Materials Co., Ltd. 清遠忠信世紀電子材料有限公司	PRC <sup>1</sup> 中國 <sup>1</sup>	US\$71,298,600 71,298,600美元	100	100	Manufacture and distribution of glass yarn 製造及分銷玻璃纖維絲
Chung Shun Century Electronic Material (Shixing) Co., Ltd. 忠信世紀電子材料 (始興) 有限公司	PRC <sup>1</sup> 中國 <sup>1</sup>	RMB50,000,000 人民幣50,000,000	100	100	Manufacture and distribution of laminates 製造及分銷覆銅面板
Kingboard Laminates (Shaoguan) Co., Ltd. 建滔積層板 (韶關) 有限公司	PRC <sup>1</sup> 中國 <sup>1</sup>	HK\$7,000,000 7,000,000港元	100	100	Manufacture and distribution of laminates 製造及分銷覆銅面板
Guangzhou Chung Shun Century Electronic Materials Manufacturing Co., Ltd. 廣州忠信世紀電子材料製造 有限公司	PRC <sup>1</sup> 中國 <sup>1</sup>	US\$44,595,000 44,595,000美元	100	100	Manufacture and distribution of glass yarn 製造及分銷玻璃纖維絲
Kai Rong De (Shaoguan) Glass Fiber Co., Ltd. 凱榮德 (韶關) 玻璃纖維有限公司	PRC <sup>1</sup> 中國 <sup>1</sup>	RMB142,000,000 人民幣142,000,000	100	100	Manufacture and distribution of glass fabric 製造及分銷玻璃纖維布
Fogang Kingboard Industry Ltd. 佛岡建滔實業有限公司	PRC <sup>1</sup> 中國 <sup>1</sup>	RMB878,100,000 人民幣878,100,000	100	100	Manufacture and distribution of electronic special materials 製造及分銷電子專用材料
Kingboard (Lianzhou) Copper Foil Limited 建滔 (連州) 銅箔有限公司	PRC <sup>1</sup> 中國 <sup>1</sup>	US\$64,000,000 64,000,000美元	100	100	Manufacture and distribution of electronic special materials 製造及分銷電子專用材料



# 40. PARTICULARS OF PRINCIPAL SUBSIDIARIES OF THE COMPANY

# 40. 本公司主要附屬公司之詳情(續)

(continued)

Name of subsidiary 附屬公司名稱	Place of incorporation/ registration and operation 註冊成立/登記及營業地點	Issued and fully paid share capital/registered capital 已發行及 缴足股本/註冊資本	Proportion of the ownership interest held by the Group 本集團持有的 所有權百分比		Principal activities 主要業務
			<b>2024</b> 二零二四年 %	<b>2023</b> 二零二三年 %	
Strong East (Lianzhou) Copper Foil Limited 東強 (連州) 銅箔有限公司	PRC <sup>1</sup> 中國 <sup>1</sup>	US\$58,880,000 58,880,000美元	100	100	Manufacture and distribution of electronic special materials 製造及分銷電子專用材料
Kingboard (Fogang) Special Resin Co., Ltd. 建滔 (佛岡) 特種樹脂有限公司	PRC <sup>1</sup> 中國 <sup>1</sup>	US\$7,000,000 7,000,000美元	100	100	Manufacture and distribution of specialty resins 製造及分銷特種樹脂
Chung Shun (Qing Yuan) Photovoltaic Material Technology Co., Ltd. 忠信(清遠)光伏材料科技 有限公司	PRC <sup>1</sup> 中國 <sup>1</sup>	US\$24,000,000 24,000,000美元	100	100	Manufacture and distribution of specialty resins 製造及分銷特種樹脂

- \* These are investment holding companies which have no specific principal place of operations.
- These companies were established in the PRC in the form of wholly foreign-owned enterprises. The English names of these companies are for identification purpose only.

The above table lists the subsidiaries of the Company which, in the opinion of the Directors, principally affected the results or assets of the Group. To give details of other subsidiaries would, in the opinion of the Directors, result in particulars of excessive length.

None of the subsidiaries had issued any debt securities at the end of the year.

- 此等為投資控股公司,並無特定之主要 經營地點。
- 1 此等公司乃以外商獨資企業形式在中國 成立。該等公司的英文名稱僅供識別。

上表所列為董事認為主要影響本集團業 績或資產之本公司附屬公司。董事認為 列出其他附屬公司之詳情會過於冗長。

各附屬公司於年結時概無發行任何債務 證券。



# 40. PARTICULARS OF PRINCIPAL SUBSIDIARIES OF THE COMPANY

(continued)

#### General information of principal subsidiaries

At the end of the reporting period, the Company has other principal subsidiaries that are not material to the Group. A majority of these subsidiaries operate in the PRC. The principal activities of these subsidiaries are summarised as follows:

# 40. 本公司主要附屬公司之詳情(續)

#### 主要附屬公司之一般資料

於報告期末,本公司持有對本集團而言 不甚重大的其他主要附屬公司。該等附 屬公司大部份於中國營運。該等附屬公 司之主要業務概述如下:

Principal activities	主要業務	Principal place of business	主要營業地點	Number of subsidiaries 附屬公司數目		
				2024	2023	
				二零二四年	二零二三年	
Manufacture and sale of	製造及銷售覆銅面板	PRC	中國	32	32	
laminates		Thailand	泰國	1	1	
		Macau	澳門	1	1	
				34	34	
Properties	物業	Hong Kong	香港	2	2	
		PRC	中國	8	8	
		United Kingdom	英國	1	1	
				11	11	
Others	其他	Hong Kong	香港	36	36	
		PRC	中國	6	6	
				42	42	



# 41. STATEMENT OF FINANCIAL POSITION AND RESERVES OF THE COMPANY 41. 本公司之財務狀況及儲備報表

		2024 二零二四年 HK\$'000 千港元	2023 二零二三年 HK\$'000 千港元
Non-current assets Investment in a subsidiary Equity instruments at FVTPL Amounts due from subsidiaries	非流動資產 於一間附屬公司之投資 按公平值計入損益之權益工具 應收附屬公司款項	5,123,173 26,596 495,160	5,311,189 42,918 495,160
		5,644,929	5,849,267
Current assets Other receivables and prepayments Equity instruments at FVTPL Amounts due from subsidiaries Cash and cash equivalents	流動資產 其他應收賬款及預付款項 按公平值計入損益之權益工具 應收附屬公司款項 現金及現金等價物	436 71,748 15,728,819 18,919	5 76,005 19,863,681 175,210
		15,819,922	20,114,901
Current liabilities Other payables Dividends payable Amounts due to subsidiaries	流動負債 其他應付款項 應付股息 應付附屬公司款項	52,946 374,400 11,009,011	53,006 187,200 15,898,517
		11,436,357	16,138,723
Net current assets	流動資產淨值	4,383,565	3,976,178
Total assets less current liabilities	資產總值減流動負債	10,028,494	9,825,445
Non-current liability Amounts due to subsidiaries	非流動負債 應付附屬公司款項	879,350	879,350
Net assets	資產淨值	9,149,144	8,946,095
Capital and reserves Share capital Reserves (Note)	股本及儲備 股本 儲備(附註)	312,000 8,837,144	312,000 8,634,095
Total equity	資本總額	9,149,144	8,946,095



# 41. STATEMENT OF FINANCIAL POSITION AND RESERVES OF THE COMPANY

# 41. 本公司之財務狀況及儲備報表(續)

(continued)

Note:

附註:

		Share premium 股份溢價 HK\$'000 千港元	Translation reserve 匯兑儲備 HK\$'000 千港元	Share-based payments reserve 股份形式付款儲備HK\$*000	Special reserve 特別儲備 HK\$'000 千港元 (Note a) (附註a)	Retained profits 保留溢利 HK\$*000 千港元	Total 總計 HK\$'000 千港元
At 1 January 2023 Profit for the year and total comprehensive	於二零二三年一月一日 本年度溢利及本年度全面收益總額	2,131,768	(273,768)	48,000	5,427,130	2,081,672	9,414,802
income for the year		-	-	-	-	108,526	108,526
Exchange difference arising on translation to presentation currency	因折算至呈報貨幣 而產生之 匯	_	(126,783)	-	-	_	(126,783)
Total comprehensive (expense) income for the year Recognition of equity-settled share-based	本年度全面(支出)收益總額 確認以權益結算的股份形式付款	-	(126,783)	-	-	108,526	(18,257)
payments	#世 hのシン(    1111     3十日 カルス    カーカース    1 1/0)	-	-	48,750	-	-	48,750
Final dividend paid for the year ended 31 December 2022	已付截至二零二二年十二月 三十一日止年度之末期股息	-	-	-	-	(624,000)	(624,000)
Interim dividend payable for the year ended 31 December 2023	應付截至二零二三年十二月 三十一日止年度之中期股息	-	-	-	-	(187,200)	(187,200)
		-	(126,783)	48,750	-	(702,674)	(780,707)
At 31 December 2023  Profit for the year and total comprehensive	於二零二三年十二月三十一日本年度溢利及本年度全面收益總額	2,131,768	(400,551)	96,750	5,427,130	1,378,998	8,634,095
income for the year  Exchange difference arising on translation to	因折算至呈報貨幣而產生之	-	-	-	-	1,077,465	1,077,465
presentation currency	匯兑差額	-	(188,016)	-	-	-	(188,016)
Total comprehensive (expense) income for the year	本年度全面(支出)收益總額	-	(188,016)	-	-	1,077,465	889,449
Final dividend paid for the year ended 31 December 2023	已付截至二零二三年十二月 三十一日止年度之末期股息 昨日本二二二二年	-	-	-	-	(312,000)	(312,000)
Interim dividend payable for the year ended 31 December 2024	應付截至二零二四年十二月 三十一日止年度之中期股息	-	-	-	-	(374,400)	(374,400)
		-	(188,016)	-	-	391,065	203,049
At 31 December 2024	於二零二四年十二月三十一日	2,131,768	(588,567)	96,750	5,427,130	1,770,063	8,837,144

Note a: Special reserve of the Company represent the differences between the net asset value of the acquired subsidiaries and the nominal value of the Company's shares issued for the acquisition at the time of the Group's reorganisation in 2006.

附註a: 本公司之特別儲備指被收購附屬公司之 資產淨值與於二零零六年進行集團重組 時為收購而發行之本公司股份面值兩者 之間的差額。



### INFORMATION ON THE GROUP'S PROPERTIES 集團物業資料

The following table sets out the Group's material properties held for investment:

本集團主要持作投資物業列於下表:

			Gross floor area (m²)	Group's 本集團持	
Location 地點	Existing use 現時用途	Tenure 租期	總樓面面積 (平方米)	<b>2024</b> 二零二四年	2023 二零二三年
88 to 93 Fenchurch Street, 5 and 7 Carlisle Avenue and Part of Saracens Head Yard, London, EC3M 4ST, United Kingdom	Commercial 商業	Freehold 永久產權	8,000	100%	100%
Building 14, Kingboard Yueking Garden, Kunshan Development District, Kunshan, Jiangsu Province, the PRC* 中國江蘇省昆山市開發區建滔裕景園14號樓	Commercial 商業	Medium term lease 中期租期租賃	13,000	100%	100%
Unit Nos.2301-2303, 26F, 27F, and Car Parking Space No. 9, 10 on 2nd Floor, Overseas Trust Bank Building, No. 160 Gloucester Road, Hong Kong 香港告士打道160號海外信託銀行大廈 2301-2303室、26樓、27樓及2樓第9及10號車位	Commercial 商業	Medium term lease 中期租期租賃	1,800	100%	100%
Vanka Plaza, Level 2 of South Tower No. 17-25 Shui Cheng Nan Road Changning District, Shanghai, the PRC* 中國上海市長寧區水城南路17-25號萬科 廣場南座2層	Commercial 商業	Medium term lease 中期租期租賃	1,300	100%	100%
Commercial shops No. 8 Beijiang 1st Road Qingyuan City, the PRC* 中國清遠市北江一路8號商舖	Commercial 商業	Medium term lease 中期租期租賃	11,442	100%	100%



### INFORMATION ON THE GROUP'S PROPERTIES 集團物業資料

The following table sets out the Group's material properties held for development:

本集團主要待發展物業列於下表:

			Group's interest 本集團持有權益		
Location 地點	Expected use 預計用途	總樓面面積 (平方米)	<b>2024</b> 二零二四年	2023 二零二三年	
Huaqiao Kingboard Garden Phase V, Guixi Road, Huaqiao District, Kunshan, Jiangsu Province, the PRC* 中國江蘇省昆山市花橋區規四路地皮花橋建滔裕花園五期	Residential 住宅	500	100%	100%	

<sup>\*</sup> denotes English translation of Chinese addresses in the PRC for identification purposes only

<sup>\*</sup> 中國物業之英文地址翻譯只供識別用途



### FINANCIAL SUMMARY 財務概要

RESULTS 業績

Year ended 31	December
截至十二日二十	一日止年度

			截至	十—月二十一日11	二十段	
		2020	2021	2022	2023	2024
		二零二零年	二零二一年	二零二二年	二零二三年	二零二四年
		HK\$'000	HK\$'000	HK\$'000	HK\$'000	HK\$'000
		千港元	千港元	千港元	千港元	千港元
Revenue	營業額	17,301,186	28,799,810	22,363,680	16,750,248	18,541,025
Profit before taxation	除税前溢利	3,662,665	8,386,915	3,357,766	1,192,926	1,735,367
Income tax expense	所得税開支	(854,685)	(1,603,436)	(1,448,382)	(284,282)	(405,238)
Profit for the year	本年度溢利	2,807,980	6,783,479	1,909,384	908,644	1,330,129
Attributable to:	以下人士應佔份額:					
Owners of the Company	本公司持有人	2,802,885	6,781,656	1,909,169	907,402	1,326,096
Non-controlling interest	非控股權益	5,095	1,823	215	1,242	4,033
		2,807,980	6,783,479	1,909,384	908,644	1,330,129
DIVIDEND AND BASIS	股息及每股基本盈利					
<b>EARNING PER SHARE</b>						
Dividend per share	本年度每股股息	HK250.0 cents	HK150.0 cents	HK35.0 cents	HK16.0 cents	HK62.0 cents
for the year		250.0港仙	150.0港仙	35.0港仙	16.0港仙	62.0港仙
Basis earnings per share	以賬面純利計算的	HK90.6 cents	HK217.4 cents	HK61.2 cents	HK29.1 cents	HK42.5 cents
based on reported net profit	每股基本盈利	90.6港仙	217.4港仙	61.2港仙	29.1港仙	42.5港仙

### **ASSETS AND LIABILITIES**

### 資產及負債

#### At 31 December

		於十二月三十一日				
		2020 二零二零年 HK\$'000 千港元	2021 二零二一年 HK\$'000 千港元	2022 二零二二年 HK\$'000 千港元	2023 二零二三年 HK\$'000 千港元	2024 二零二四年 HK\$'000 千港元
Total assets Total liabilities	資產總額 負債總額	26,375,915 (11,987,904)	29,821,785 (10,756,661)	24,299,812 (9,227,821)	23,562,884 (8,587,647)	23,110,130 (7,740,241)
Net assets	資產淨值	14,388,011	19,065,124	15,071,991	14,975,237	15,369,889
Equity attributable to owners of the Company Non-controlling interests	本公司持有人應佔權益非控股權益	14,333,065 54,946	19,038,483 26,641	15,048,892 23,099	14,951,235 24,002	15,342,427 27,462
Total equity	資本總額	14,388,011	19,065,124	15,071,991	14,975,237	15,369,889



23/F, Delta House, 3 On Yiu Street, Shek Mun, Shatin, N.T., Hong Kong 香港新界沙田石門安耀街三號匯達大廈二十三樓 Tel 電話:(852) 2605 6493 Fax 傳真:(852) 2691 5245 E-mail 電郵:enquiry@kingboard.com Web site 網址:http://www.kblaminates.com